

Credit Card Transaction Report

55M

Sum of Revenue

45M

Sum of Total_T...

8M

Sum of Interest...

656K

Sum of Total_...

High

Low

Med

All

Blue

Gold

Platinum

Silver

All

Q1

Q2

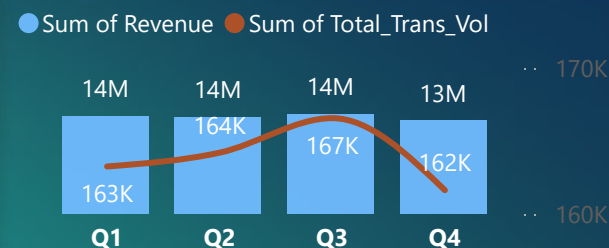
Q3

Q4

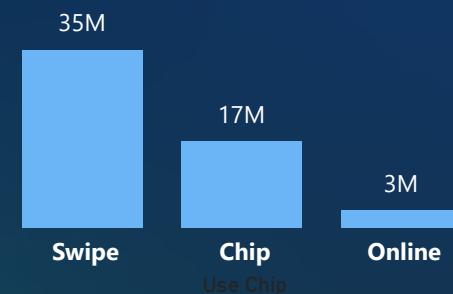
All

Card_Category	Sum of Revenue	Sum of Total_Trans_Amt	Sum of Interest_Earned
Blue	4,61,39,397.74	36957875	64,95,887.74
Gold	24,54,072.16	2024078	3,73,784.16
Platinum	11,35,608.05	953314	1,61,629.05
Silver	55,86,332.28	4586746	8,12,081.28
Total	5,53,15,410.23	44522013	78,43,382.23

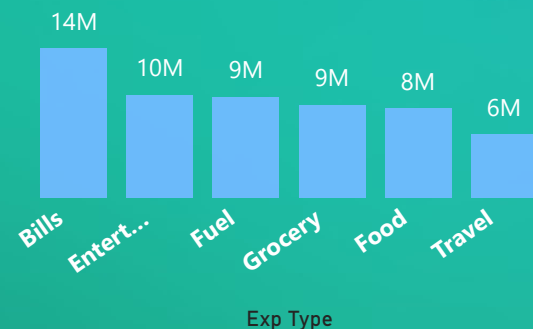
Sum of Revenue and Sum of Total_Trans_Vol by Qtr



Sum of Revenue by Use Chip



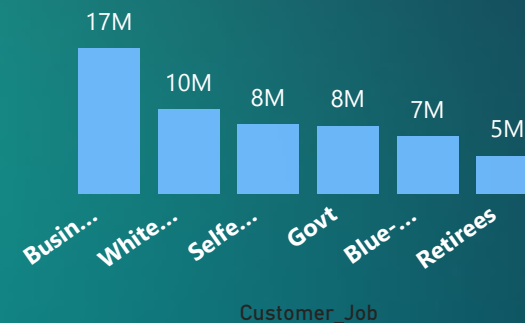
Sum of Revenue by Exp Type



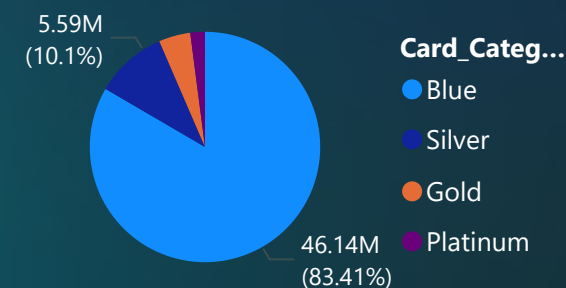
Sum of Revenue by Education_Level



Sum of Revenue by Customer_Job



Sum of Revenue by Card_Category



Credit Card Customers Report

55M

Sum of Revenue

8M

Sum of Interest...

576M

Sum of Income

46

Average of Cu...

High

Low

Med

All

M

30.22M

F

25.09M

All

Q1

Q2

Q3

Q4

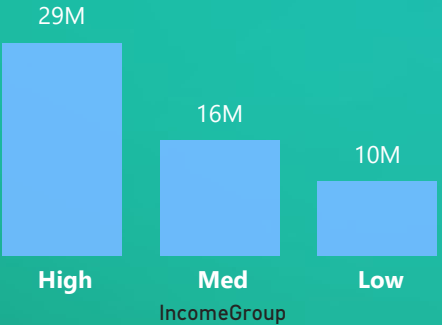
All

Customer_Job	Sum of Revenue	Sum of Income	Sum of Interest_Earned
Blue-collar	69,04,278.57	72262158	9,52,800.57
Businessman	1,73,87,832.31	186959919	25,39,390.31
Govt	81,11,701.37	88773989	11,60,016.37
Retirees	45,35,184.24	48675030	6,30,359.24
Selfemployed	82,61,757.81	75313288	11,19,741.81
White-collar	1,01,14,655.93	103930055	14,41,073.93
Total	5,53,15,410.23	575914439	78,43,382.23

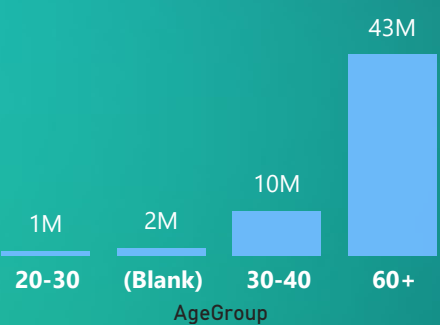
Sum of Revenue by Week_num2 and Gender



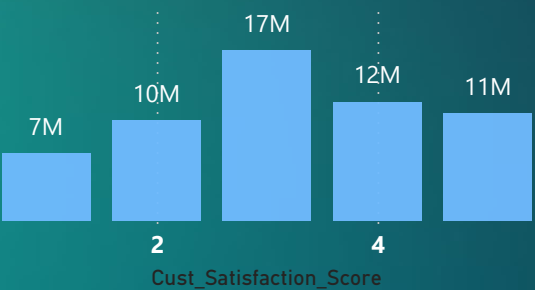
Sum of Revenue by IncomeGroup



Sum of Revenue by AgeGroup



Sum of Revenue by Cust_Satisfaction_Score



Top 5 States

