

ECOMMERCE SALES DASHBOARD

438K

Sum of Amount

37K

Sum of Profit

5615

Sum of Quantity

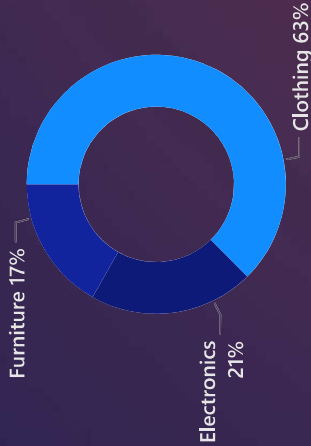
121K

Sum of AOV

Profit by Sub-Category



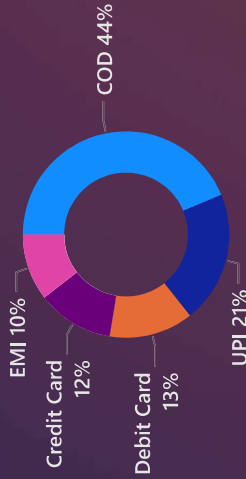
Quantity - Category



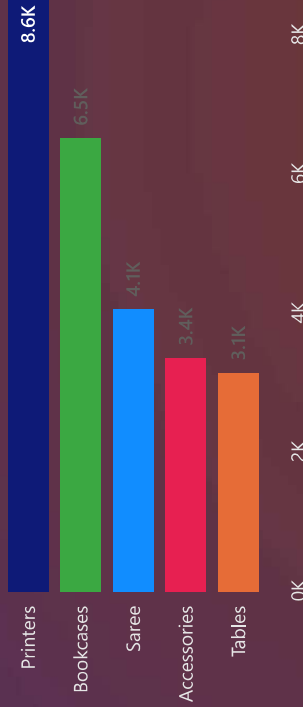
Sum of Amount by CustomerName



Quantity - Category



Profit by Sub-Category



Profit - Loss by Month



State

All

Qtr 1

Qtr 2

Qtr 3

Qtr 4