

















Brick	Name	Picture	Part	Color code	Quantity
1.	RIM WIDE W.CROSS 30x20		56145	26 - Black	2
2.	TYRE NORMAL WIDE Ø43,2 X 22		44309	26 - Black	2
3.	RIM Ø 56 X 34		15038	194 - Medium Stone Grey	2
4.	TYRE LOW WIDE Ø68,8 X 36		44771	26 - Black	2
5.	TECHNIC 5M BEAM		32316	194 - Medium Stone Grey	3
6.	TECHNIC 5M BEAM		32316	199 - Dark Stone Grey	2
7.	TECHNIC 7M BEAM		32524	194 - Medium Stone Grey	1
8.	TECHNIC ANG. BEAM 4X2 90 DEG		32140	24 - Bright Yellow	4
9.	TECHNIC 9M BEAM		40490	26 - Black	2
10.	TECHNIC 9M BEAM		40490	194 - Medium Stone Grey	1
11.	T-BEAM 3X3 W/HOLE Ø4.8		60484	26 - Black	4

12.	TECHNIC 11M BEAM		32525	194 - Medium Stone Grey	2
13.	TECHNIC 13M BEAM		41239	194 - Medium Stone Grey	2
14.	TECHNIC 15M BEAM		32278	1 - White	8
15.	TECHNIC ANG. BEAM 3X5 90 DEG.		32526	1 - White	2
16.	TECHNIC ANG. BEAM 3X5 90 DEG.		32526	194 - Medium Stone Grey	2
17.	TECHNIC ANG. BEAM 3X5 90 DEG.		32526	199 - Dark Stone Grey	2
18.	DOUBLE ANGULAR BEAM 3X7 45°		32009	26 - Black	2
19.	LEVER 5M		11478	26 - Black	1
20.	TRIANGEL		99773	194 - Medium Stone Grey	1
21.	1/2 BUSH		32123	24 - Bright Yellow	6

22.	2M CROSS AXLE W. GROOVE		32062	21 - Bright Red	6
23.	CONNECTOR PEG W. FRICTION		2780	26 - Black	46
24.	CONNECTOR PEG		3673	194 - Medium Stone Grey	2
25.	CROSS AXLE 3M		4519	24 - Bright Yellow	1
26.	CROSS AXLE 3M		4519	194 - Medium Stone Grey	1
27.	CONNECTOR PEG/CROSS AXLE		6562	23 - Bright Blue	6
28.	BUSH FOR CROSS AXLE		6590	194 - Medium Stone Grey	7
29.	CONN.BUSH W.FRIC./CROSSALE		43093	23 - Bright Blue	4
30.	CROSS AXLE 4M		3705	26 - Black	1
31.	CONNECTOR PEG W. FRICTION 3M		6558	23 - Bright Blue	12

32.	Cross axle 2m w. snap w. fric.		18651	26 - Black	4
33.	CROSS AXLE, EXTENSION, 2M		59443	21 - Bright Red	1
34.	CROSSAXLE 3M WITH KNOB		6587	138 - Sand Yellow	2
35.	CROSS AXLE 5M		32073	194 - Medium Stone Grey	3
36.	ANGLE ELEMENT, 0 DEGREES [1]		32013	26 - Black	2
37.	BEAM 1X2 W/CROSS AND HOLE		60483	26 - Black	2
38.	CROSS AXLE 4M WITH END STOP		87083	199 - Dark Stone Grey	2
39.	2M FRIC. SNAP W/CROSS HOLE		32054	21 - Bright Red	12
40.	CROSS AXLE 7M		44294	194 - Medium Stone Grey	1
41.	DOUBLE CROSS BLOCK		32184	26 - Black	2

42.	ANGLE ELEMENT, 180 DEGREES [2]		32034	26 - Black	1
43.	CROSS AXLE 9M		60485	194 - Medium Stone Grey	2
44.	TECHNIC CROSS BLOCK 2X1		32291	26 - Black	4
45.	TECHNIC CROSS BLOCK/FORK 2X2		41678	26 - Black	4
46.	2X1X3 STEERING KNUCKLE ARM		33299	26 - Black	3
47.	CROSS BLOCK 3X2		63869	194 - Medium Stone Grey	3
48.	BEAM 3 M. W/4 SNAPS		48989	194 - Medium Stone Grey	2
49.	BEAM FRAME 5X7 Ø 4.85		64179	194 - Medium Stone Grey	3
50.	CONICAL WHEEL Z12		6589	5 - Brick Yellow	3
51.	DIFFERENTIALE 3M Z 28		62821	199 - Dark Stone Grey	1
Total:					196

