


















USER MANUAL



To use the Library Manager click the file named "Setup"

Name	Date modified	Type	Size
 .vs	28/04/2023 9:14 pm	File folder	
 bin	28/02/2023 2:48 pm	File folder	
 My Project	14/04/2023 9:28 am	File folder	
 obj	15/04/2023 9:25 pm	File folder	
 packages	22/05/2023 11:03 pm	File folder	
 ReportsApplication	22/05/2023 10:32 pm	File folder	
 Setup	22/05/2023 10:10 pm	File folder	
 SqlServerTypes	22/05/2023 10:23 pm	File folder	
 Activity5.sln	22/05/2023 10:59 pm	Visual Studio Solu...	2 KB
 Activity5	22/05/2023 11:03 pm	Visual Basic Projec...	9 KB
 App.config	28/02/2023 1:42 pm	XML Configuratio...	1 KB
 Form1.Designer.vb	22/05/2023 9:32 pm	Visual Basic Sourc...	13 KB
 Form1.resx	22/05/2023 9:32 pm	Microsoft .NET M...	279 KB
 Form1.vb	22/05/2023 9:33 pm	Visual Basic Sourc...	10 KB

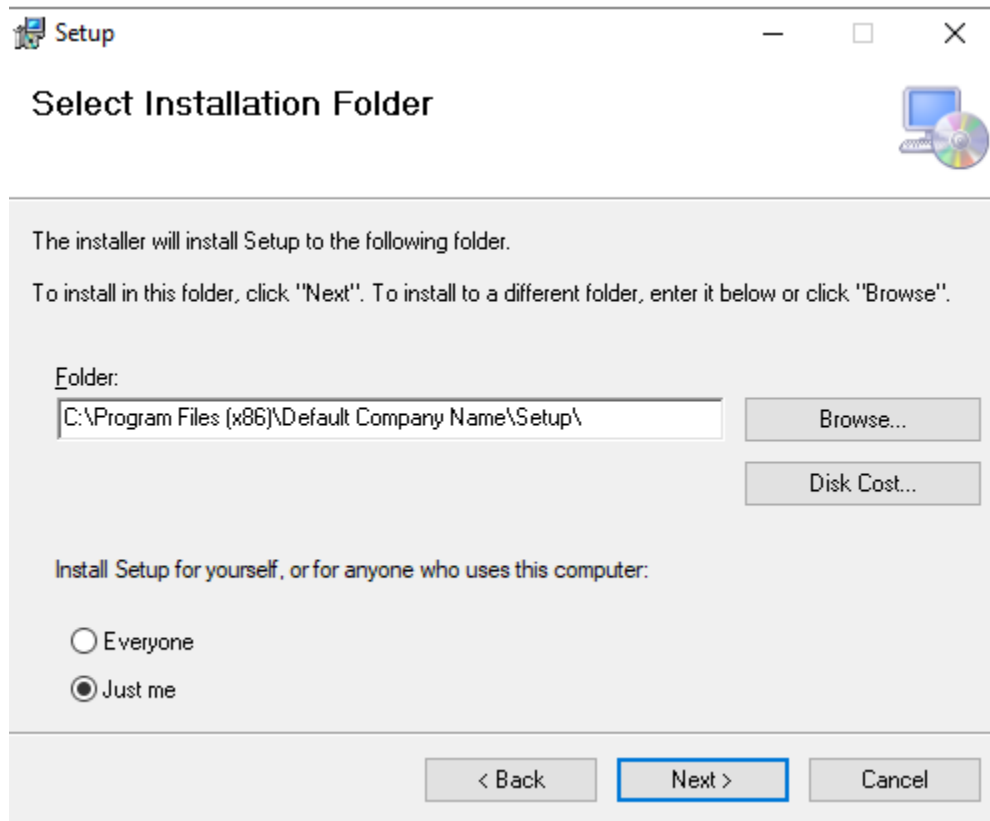
then the Debug file

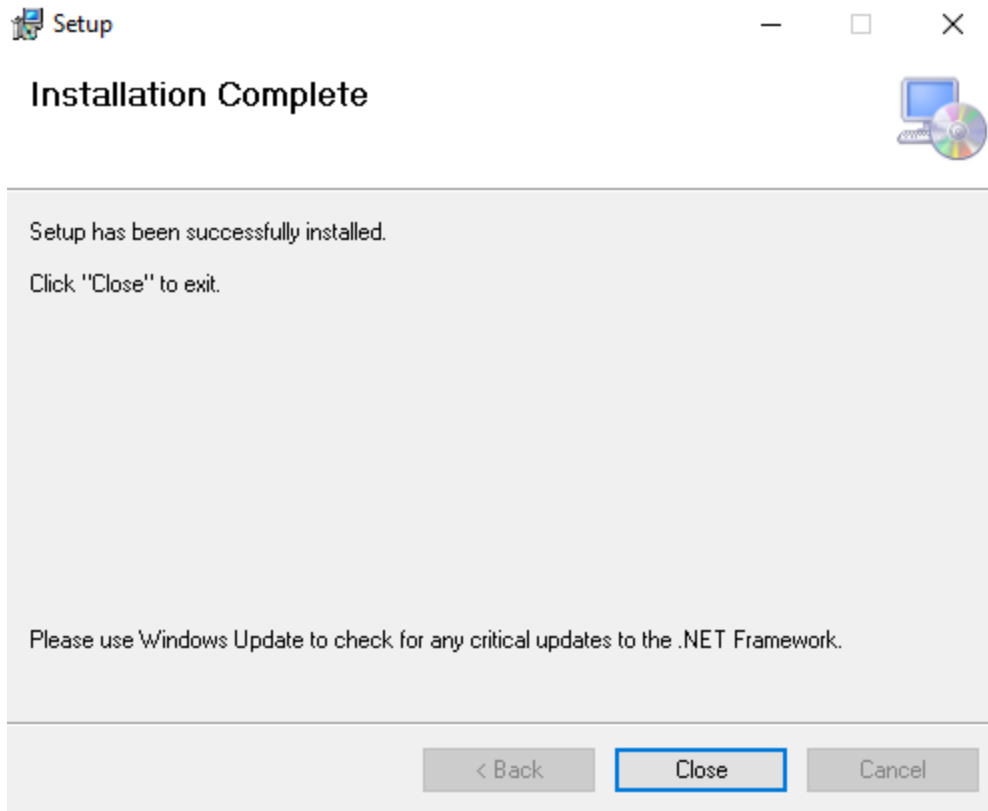
Name	Date modified	Type	Size
 Debug	22/05/2023 10:11 pm	File folder	
 Release	22/05/2023 9:44 pm	File folder	
 Setup.vdproj	22/05/2023 10:10 pm	VDPROJ File	32 KB

And click "setup"

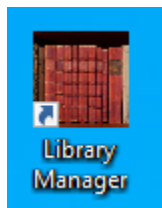
Name	Date modified	Type	Size
 setup	22/05/2023 10:11 pm	Application	546 KB
 Setup	22/05/2023 10:11 pm	Windows Installer ...	2,338 KB

When the setup window appears, just click on next till you installed the Library Manager





Then you will see a desktop icon with the label "Library Manager"




The account is

User = admin

Pass = admin

The app is a database management system for a library

With an add, update, and delete button for books, genres, authors, titles, and renters

 LibBooks ×

Book Details

Book ID:

Genre ID:

Title:

Author ID:

Publisher ID:

Renter ID:

ADD

UPDATE

DELETE

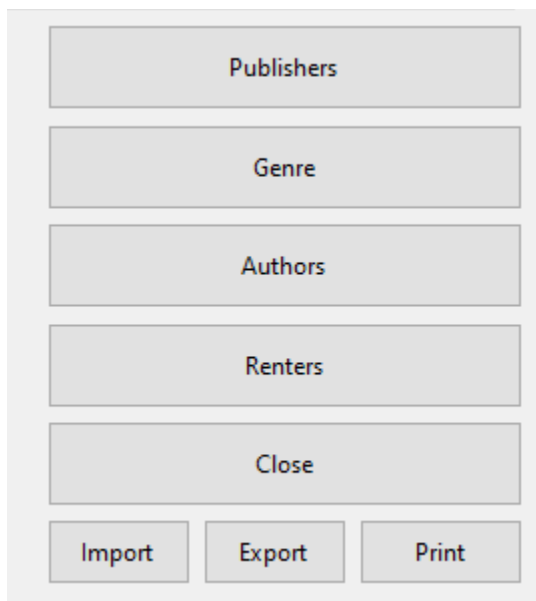
It also has a window to see what is happening in the database, a refresh button for see what changed in the database and a search bar

Search

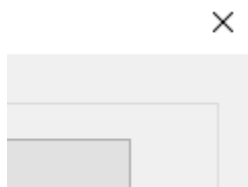
Refresh

	title_id	title_title	publisher_id	genre_id	author_id
▶	1	Alice's Adventu...	1	1	1
	2	The Dragonbon...	1	1	2
	3	Tell No One	1	9	3
	4	Dark Paradise	2	3	4
	5	If You Give A M...	3	11	5
	6	True Spirit	4	2	6
	7	Delish	3	12	7



It has 5 different buttons for each category, a print to print exactly what you see in the window, Import to import excel files and export to export what you see in the window to a separate excel file



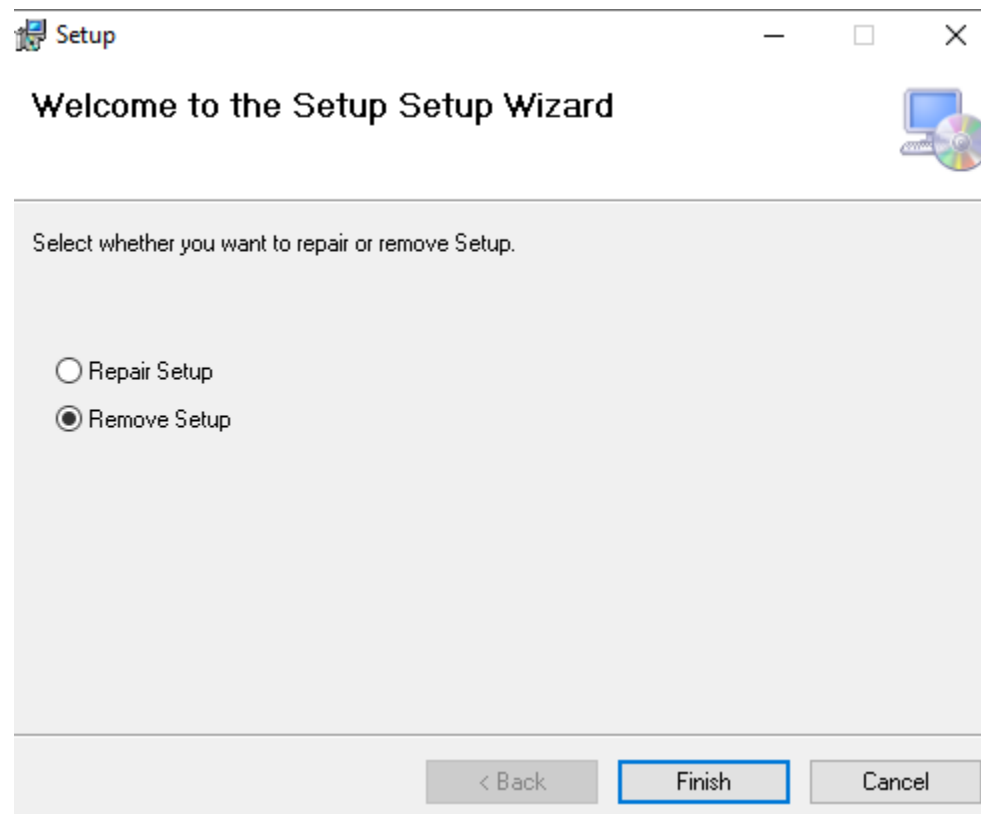
To exit the app just click the X button



To uninstall the app just click the setup button again

NAME	DATE MODIFIED	TYPE	SIZE
 setup	22/05/2023 10:11 pm	Application	546 KB
 Setup	22/05/2023 10:11 pm	Windows Installer ...	2,338 KB

Click remove setup and hit finish



And the desktop icon will be gone and so is the application.