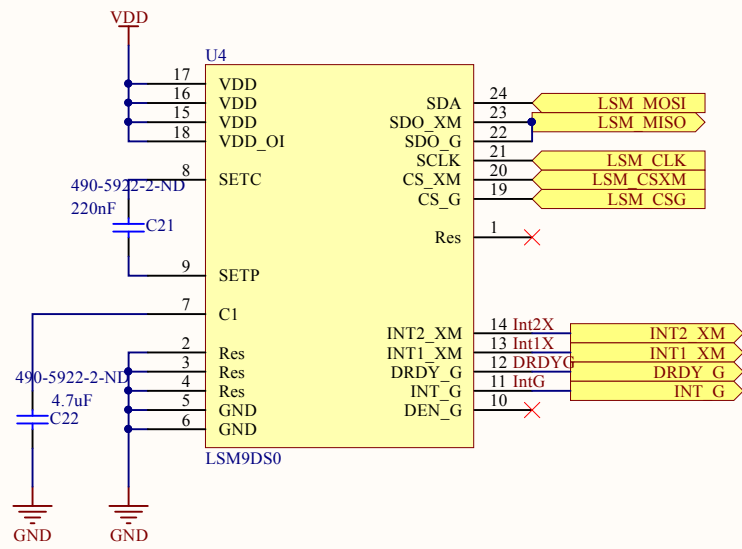
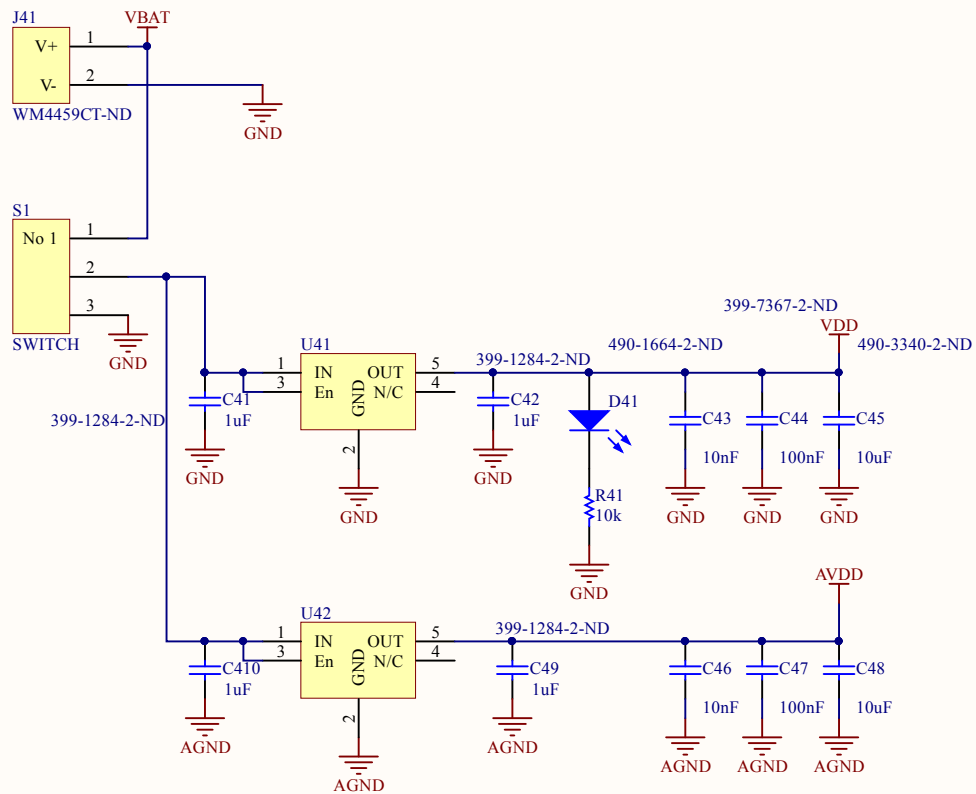


Title		
Size	Number	Revision
A4		
Date:	2018-01-19	Sheet of
File:	C:\Users\...AFE ADS129X.SchDoc	Drawn By:

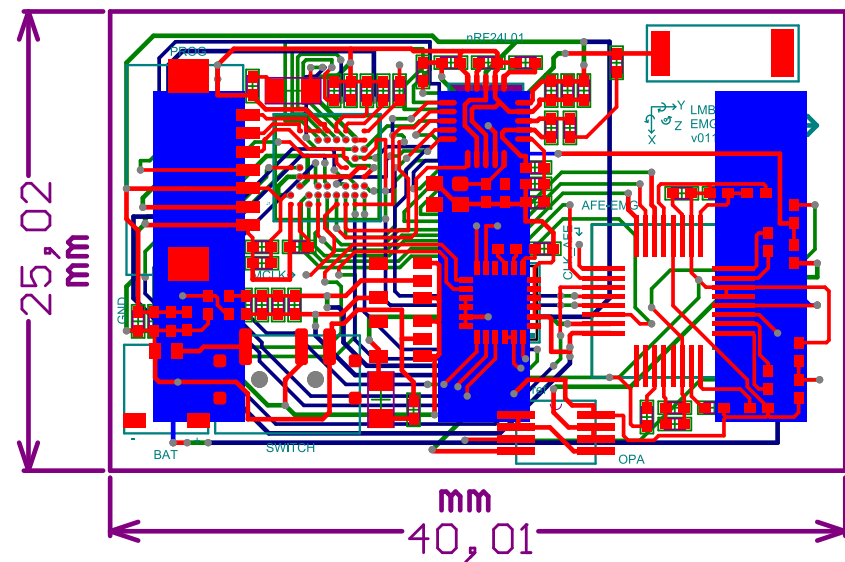


Title			
Size	Number		Revision
A4			
Date:	2018-01-19	Sheet	of
File:	C:\Users\...\LSM9DS0.SchDoc	Drawn By:	



Title		
Size A4	Number	Revision
Date:	2018-01-19	Sheet of
File:	C:\Users\...PMU.SchDoc	Drawn By:

Layer	Name	Material	Thickness	Constant	Board Layer Stack
1	Top Overlay				
2	Top Solder	Solder Resist	0,40mil	3,5	
3	L1	Copper	1,40mil		
4	Dielectric 1		10,00mil	4,2	
5	L2	Copper	1,42mil		
6	Dielectric 4		5,00mil	4,2	
7	L3	Copper	1,42mil		
8	Dielectric 5	FR-4	10,00mil	4,2	
9	L4	Copper	1,40mil		
10	Bottom Solder	Solder Resist	0,40mil	3,5	
11	Bottom Overlay				



Design Comments:

- 4-Layer HDI PCB
- Bottom Layer Copper Thickness : 1mm*
- Top surface finished : HASL lead free
- Bottom surface finished : Gold plated
- Vias : L1-L4, L1-L2, L2-L3
- Solder Mask color : Green
- Mechanical 14 is Top Overlay text
- Quantity : 10