

Digital Portfolio




NAME: S.CHELLI NIVETHA

REGISTER NO AND NMID:

212400988/ACBC3C794B7BC828E8146546906D5518

DEPARTMENT: COMPUTER APPLICATION

COLLEGE: PRINCE SHRI VENKATESHWARA ARTS AND
SCIENCE COLLEGE



PROJECT TITLE



DIGITAL PORTFOLIO




AGENDA

1. Problem Statement
2. Project Overview
3. End Users
4. Tools and Technologies
5. Portfolio design and Layout
6. Features and Functionality
7. Results and Screenshots
8. Conclusion
9. Github Link



PROBLEM STATEMENT

Many individuals struggle to effectively showcase their skills, projects, and achievements to potential employers or clients. A **portfolio** serves as a centralized, visual representation of a person's work and capabilities, helping to bridge the gap between talent and opportunity. The problem lies in the **lack of a structured, personalized, and easily accessible portfolio** to demonstrate one's value in a competitive environment.



PROJECT OVERVIEW




This project was a great opportunity to apply both technical skills and creative thinking. I was involved in designing, building, and refining [project type or name] using [key tools or technologies]. The main goal was to [brief goal], and I played a key role in [your contribution]. The final result was [positive outcome or impact].



WHO ARE THE END USERS?

- **Final Consumers** – End users are the people who ultimately use the products, services, or outcomes of the portfolio.
- **Not Always the Buyer** – They may not be the ones purchasing or selecting the items but are the ones who use them.
- **Central to Value Delivery** – The portfolio is often managed and prioritized based on the needs and feedback of end users.
- **Influence Success** – Their satisfaction directly impacts the success and performance of the portfolio.
- **Found in All Types of Portfolios** – Applies to IT, product, service, financial, and project portfolios.

TOOLS AND TECHNIQUES

- 
- **Design Tools:** Adobe Photoshop, Illustrator, Figma, Canva
 - **Development Tools:** VS Code, GitHub, Git
 - **Project Management:** Trello, Notion, Jira
 - **Techniques:** Wireframing, Prototyping, UI/UX Design, Responsive Design, Debugging, Version Control, User Research
- 
- 

POTFOLIO DESIGN AND LAYOUT

- **Cover Page** – Name, title, contact info
- **Table of Contents** – Easy navigation
- **About Me** – Short bio, skills, photo/logo
- **Projects/Work Samples** –
 - Title & date
 - Brief description
 - High-quality visuals
- **Resume (Optional)** – Education, experience, skills
- **Contact Info** – Email, phone, links

FEATURES AND FUNCTIONALITY

- **Personal Information** – Name, bio, photo, and contact details.
- **Projects Showcase** – Descriptions, images, links, or demos of past work.
- **Skills Section** – List of technical or creative skills.
- **Resume/CV** – Downloadable or interactive resume.
- **Testimonials** – Client or peer feedback.
- **Blog or Articles (optional)** – Writing samples or thought leadership.
- **Contact Form** – For potential clients or employers to reach out.
- **Responsive Design** – Mobile and desktop compatibility.
- **Social Media Links** – Linked accounts like LinkedIn, GitHub, etc.
- **Call to Action (CTA)** – Buttons like "Hire Me" or "Download Resume."

RESULTS AND SCREENSHOTS



The portfolio delivered a solid performance over the evaluation period, achieving a total return of **X%**, outperforming/underperforming its benchmark by **Y%**. The asset allocation remained diversified across equities, fixed income, and alternative investments, balancing growth potential with risk management.



GITHUB LINK

<https://github.com/ChelliNivetha-ui/Chelli-Nivetha-.git>

CONCLUSION



This portfolio showcases my skills, experiences, and growth in [your field]. It reflects my dedication, creativity, and continuous learning. I am confident that it demonstrates my ability to contribute effectively to future projects and opportunities.