



Pizza Sales Report

January 15 to December 15

Pizza Category

All

1/1/2015

12/31/2015



Busiest Days & Times

Days

Ordes are Highest on weekends,
Friday/ Saturday evening

Months

There are maximum ordes from
month of **July and January**

Sales Performance

Category

Classic Category contributes to
maximum sales & total orders

Size

Large size pizza contributes to
maximim sales

817.86K

Total Revenue



38.31

AVG Order Value



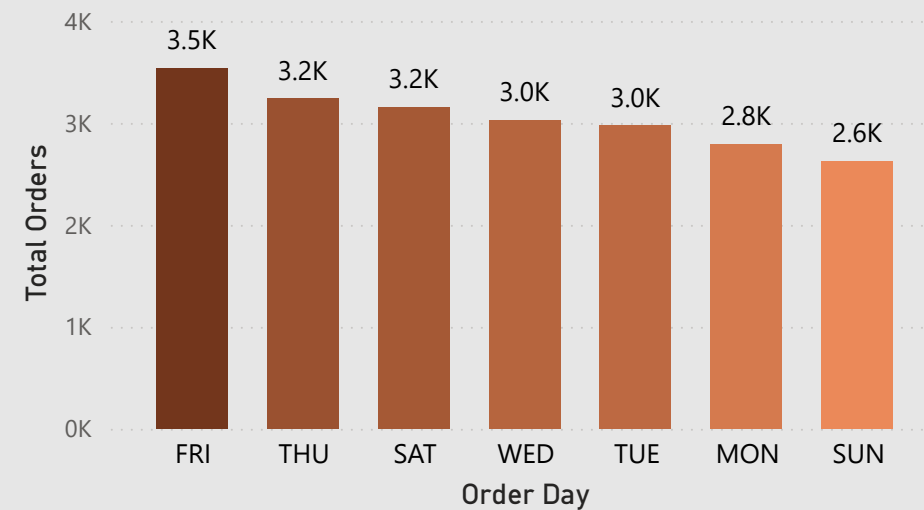
49574

Total Pizzas Sold



Daily Trend for Total Orders

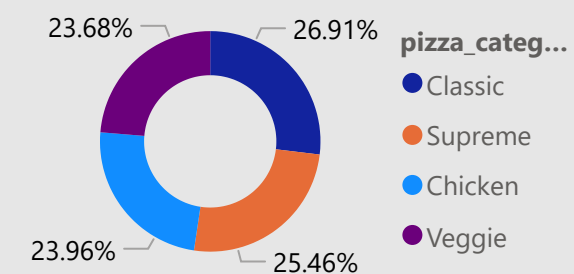
Total Orders 2.62K 3.54K



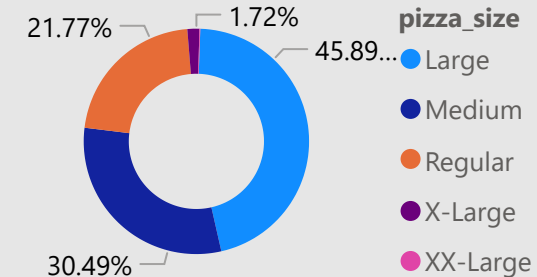
Montly Trend for Total Orders



% of Sales by Pizza Category



% of Sales by Pizza Size



Total Pizzas Sold by pizza_category

