

Nation Code

HTML and CSS

nav bar challenge





{codenation}[®]

The Challenge

- } You have been given two files, html and css.
- } You are not allowed to do any changes to html.
- } You can only add changes to css.

Desktop version

- } This is your html.
- } You have an unordered list
- } Classes:
 - } flex-nav
 - } social
 - } etc

- [Item 01](#)
- [Item 02](#)
- [Item 03](#)
- [Item 04](#)
- [Item 05](#)
- [Item 06](#)
- 
- 
- 
- 

Check your html, from style.css file name to style-START.css, this is how the html looks like with pre-setting of css.

Item 01

Item 02

Item 03

Item 04

Item 05

Item 06



The Challenge

- } You need to meet the requirements of the following slides:
 - } Desktop version
 - } Smaller screen (e.g. iPad)
 - } Smallest screen (e.g. mobile)

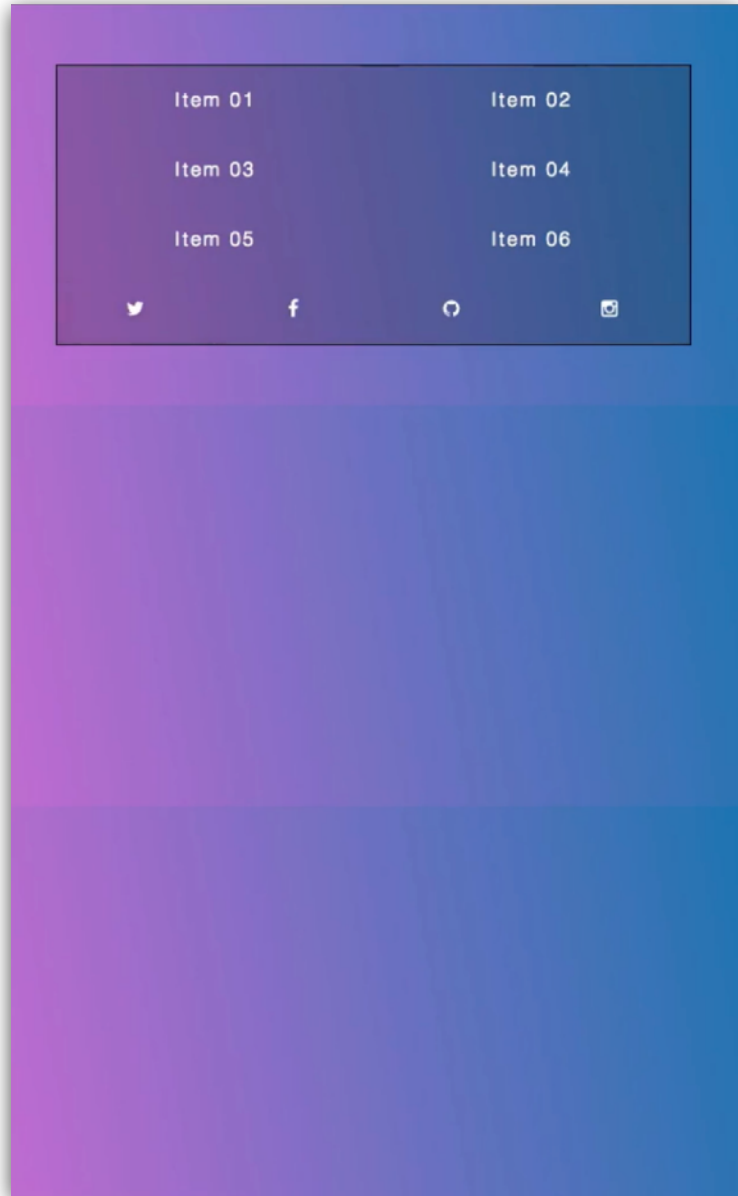
Desktop version

Items along with
social in one line only



Small screen version

Each item 50% wide
Social 25% wide





Smallest screen version

Stack items

Leave social 25% wide

