

Sorted Employee Improvement Summary

Employee	Improvement	Latest Avg Pieces	Earliest Avg Pieces
MICHELLE CAREY-BROWN	2366.00	4763.25	2397.25
SYDNEY MATTMILLER	1818.23	4570.45	2752.22
LEYNA CORTES	1662.60	4053.60	2391.00
LEXI RIVERA	1643.27	4315.22	2671.95
JERRY DELALUZ	1486.31	5812.33	4326.02
BRIANNA HENTHORN	1169.28	5651.75	4482.47
GREG HOYT	874.64	2988.92	2114.28
MAI LEE	764.75	2083.25	1318.50
JUSTIN LEARNED	731.66	2575.55	1843.89
JOSH SMITH	690.55	2946.00	2255.45
JOSEPH SMITH	648.65	3502.38	2853.73
TAYA MCBRIDE	608.75	2111.50	1502.75
NAGUISSA KOJIMA YANO	604.35	1740.60	1136.25
EMILY LYKKEN	586.36	2531.50	1945.14
MAKEDA BURNS	494.90	2636.00	2141.10
TREVOR MARIEN	425.76	2746.50	2320.74
ANGELA SMITH	418.51	3441.75	3023.24
LORENA RIVAS-LOPEZ	412.47	2981.27	2568.80
TERRI LAUX	384.65	1778.85	1394.20
JUSTIN LEE	339.59	4604.74	4265.15
AIVY TA	284.13	3927.68	3643.55
JACQUI REEVE	276.40	1967.90	1691.50
JOSIE NUSSBAUM	246.60	3235.00	2988.40
KAYLA LAWSON	203.36	2473.67	2270.31

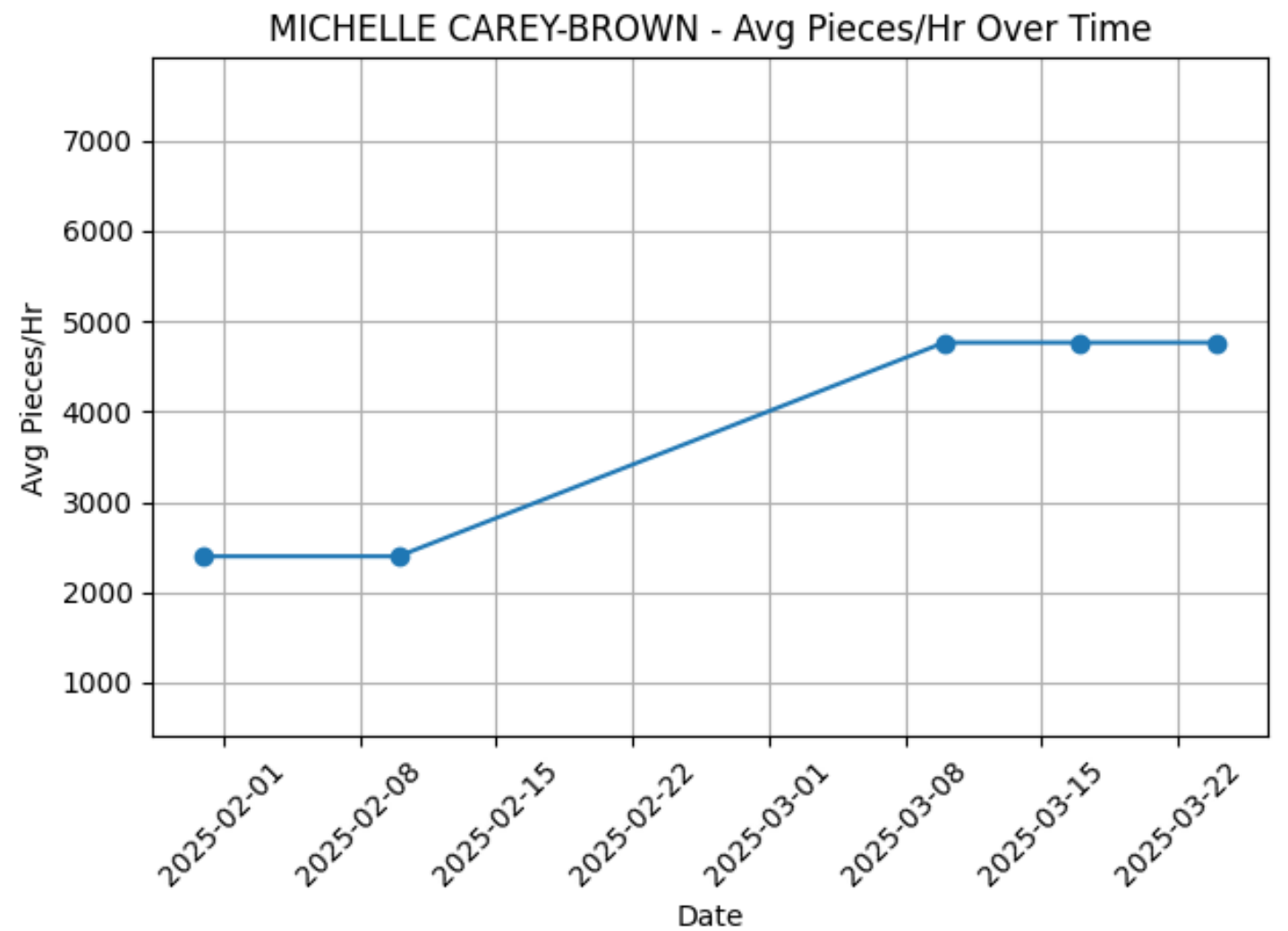
KATHERINE GRACZYK	134.65	5179.46	5044.81
MICHAEL NEVELS	108.00	3321.00	3213.00
LENA XIONG	105.90	1425.15	1319.25
TAYLOR GORDON	98.88	2942.55	2843.67
VICTOR SCHARMACH	75.49	1598.78	1523.29
QIANA BATTON	61.03	3006.15	2945.12
MONICA GARCIA-AVINA	58.29	4530.35	4472.06
ELIJAH EVANS	55.89	1706.44	1650.55
JERRY STASTNY	52.00	3303.00	3251.00
AMBER SCHILLING	0.00	2002.50	2002.50
TINA EVANS	0.00	1238.00	1238.00
BRENDA MEDINA JIMENEZ	0.00	1558.33	1558.33
STEPHANIE GULL	0.00	2205.48	2205.48
SOPHIA RETTER	0.00	1651.00	1651.00
ANISHA VANCE	-0.48	4821.85	4822.33
NATE CARLSON	-63.13	4653.00	4716.13
CARLIE KLOTZ	-70.15	3790.38	3860.53
PAUL THUSIUS	-75.88	3207.68	3283.56
SONIA TU	-91.17	3708.63	3799.80
EVA MURILLO-RICO	-154.36	3998.81	4153.17
LORI NUSSBAUM	-173.25	2578.32	2751.57
SAVANNAH RYAN	-196.25	3147.00	3343.25
KIRSTEN ENGEL	-288.16	1966.84	2255.00
CURT BRZEZINSKI	-303.29	3151.50	3454.79
EVELIN AGUADO	-312.03	3882.25	4194.28
SUE MAAHS	-355.00	2744.00	3099.00
KIM GROHALL	-367.50	3975.00	4342.50

DAN ROZAK	-384.56	3184.19	3568.75
MARCIA LEITE	-462.19	2354.48	2816.67
IAN KONTOWICZ	-625.63	4591.26	5216.89
ANNETTE PIEPER	-655.27	2319.62	2974.89
CYNTHIA MONTERO	-684.38	4620.84	5305.22
SARAH HARDY	-755.39	3689.82	4445.21
LASHAUN CLARK	-1162.56	5228.05	6390.61
JEREMIAH FALCK	-1954.48	1918.32	3872.80
STEVE PALMER	-2006.00	402.00	2408.00
DJ SKAUFLE	-2988.80	4924.50	7913.30
ASHLEY PORTER	-3610.31	784.00	4394.31
NICK BROCK	N/A	5878.00	N/A
NIKKI ANDERSON	N/A	N/A	N/A

Employee: MICHELLE CAREY-BROWN

Improvement in Avg Pieces/Hr: 2366.00

Date	Avg Pieces/Hr	Avg \$/Hr	Avg Skus/Hr
2025-01-31	2397.25	17147.07	279.67
2025-02-10	2397.25	17147.07	279.67
2025-03-10	4763.25	24570.17	620.33
2025-03-17	4763.25	25589.00	620.33
2025-03-24	4763.25	27688.46	620.33

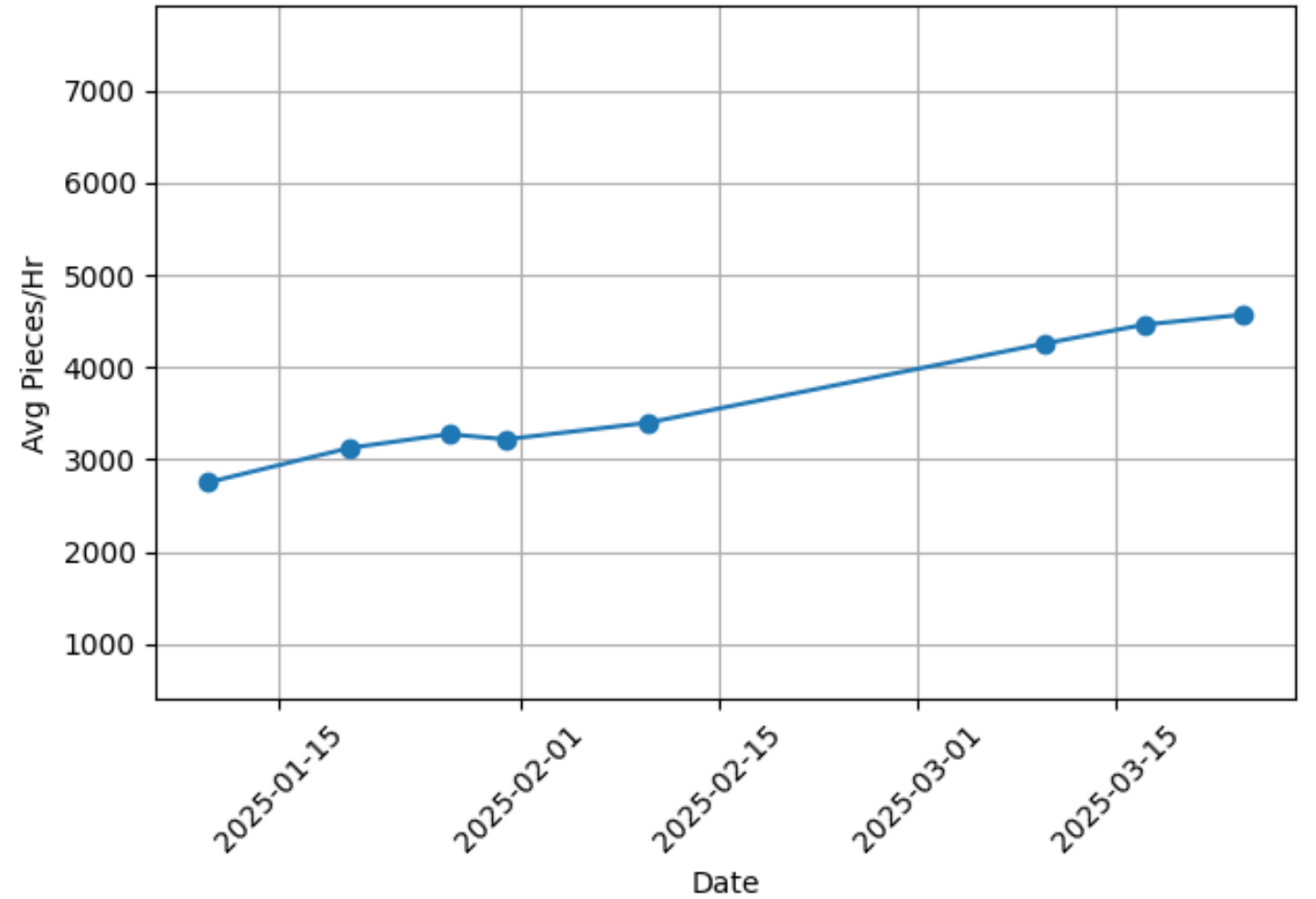


Employee: SYDNEY MATTMILLER

Improvement in Avg Pieces/Hr: 1818.23

Date	Avg Pieces/Hr	Avg \$/Hr	Avg Skus/Hr
2025-01-10	2752.22	16252.71	318.83
2025-01-20	3126.83	17931.87	353.83
2025-01-27	3275.44	18367.25	367.75
2025-01-31	3218.95	17771.97	462.37
2025-02-10	3398.86	18172.85	468.91
2025-03-10	4258.31	20353.68	468.38
2025-03-17	4461.76	21574.61	492.41
2025-03-24	4570.45	22766.61	514.05

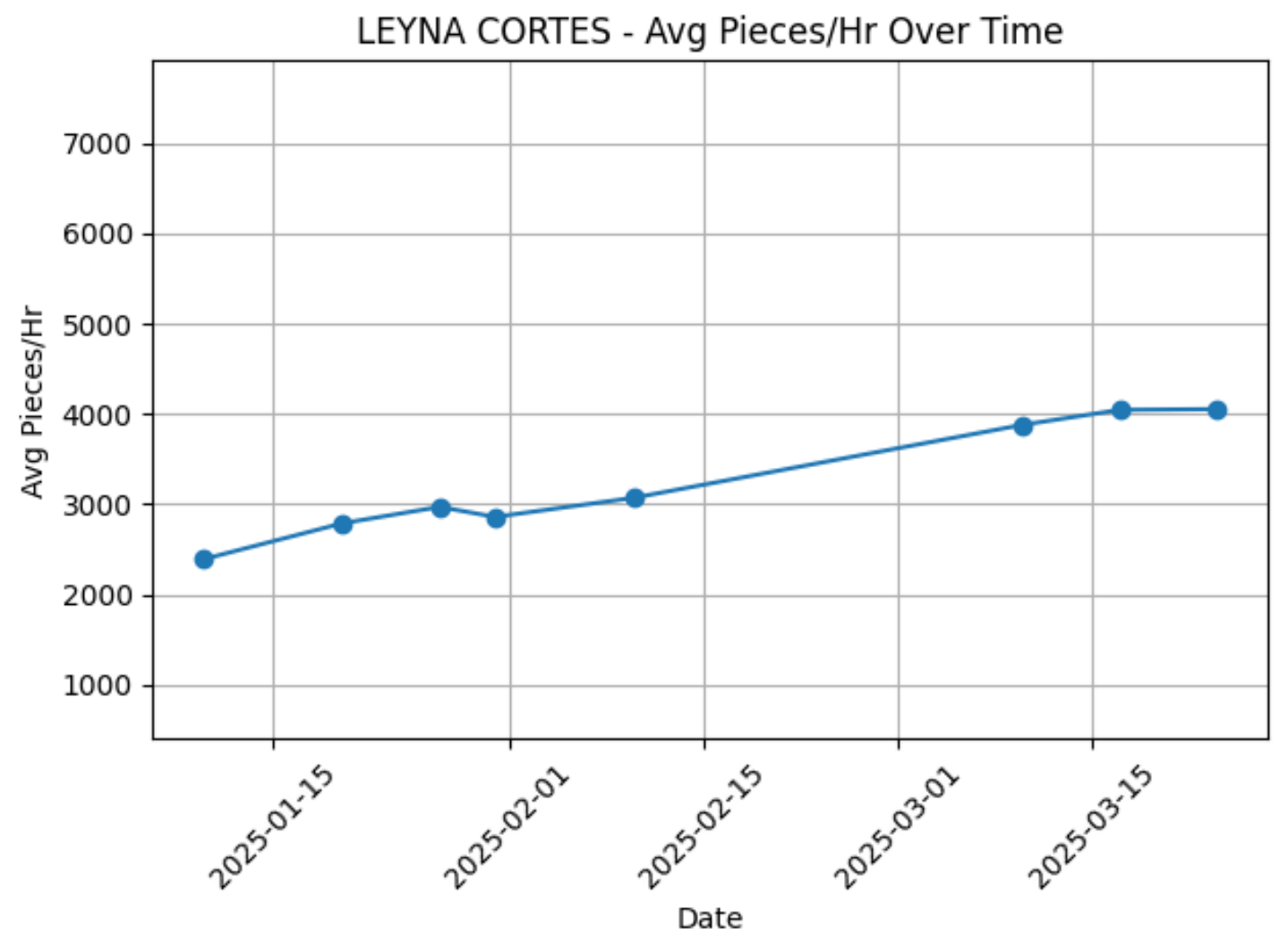
SYDNEY MATTMILLER - Avg Pieces/Hr Over Time



Employee: LEYNA CORTES

Improvement in Avg Pieces/Hr: 1662.60

Date	Avg Pieces/Hr	Avg \$/Hr	Avg Skus/Hr
2025-01-10	2391.00	13412.21	265.00
2025-01-20	2788.82	15103.67	297.00
2025-01-27	2970.14	16346.84	316.79
2025-01-31	2859.50	16141.35	425.00
2025-02-10	3071.23	16655.74	417.32
2025-03-10	3879.56	20972.64	439.22
2025-03-17	4044.95	21144.35	449.09
2025-03-24	4053.60	21496.00	460.00

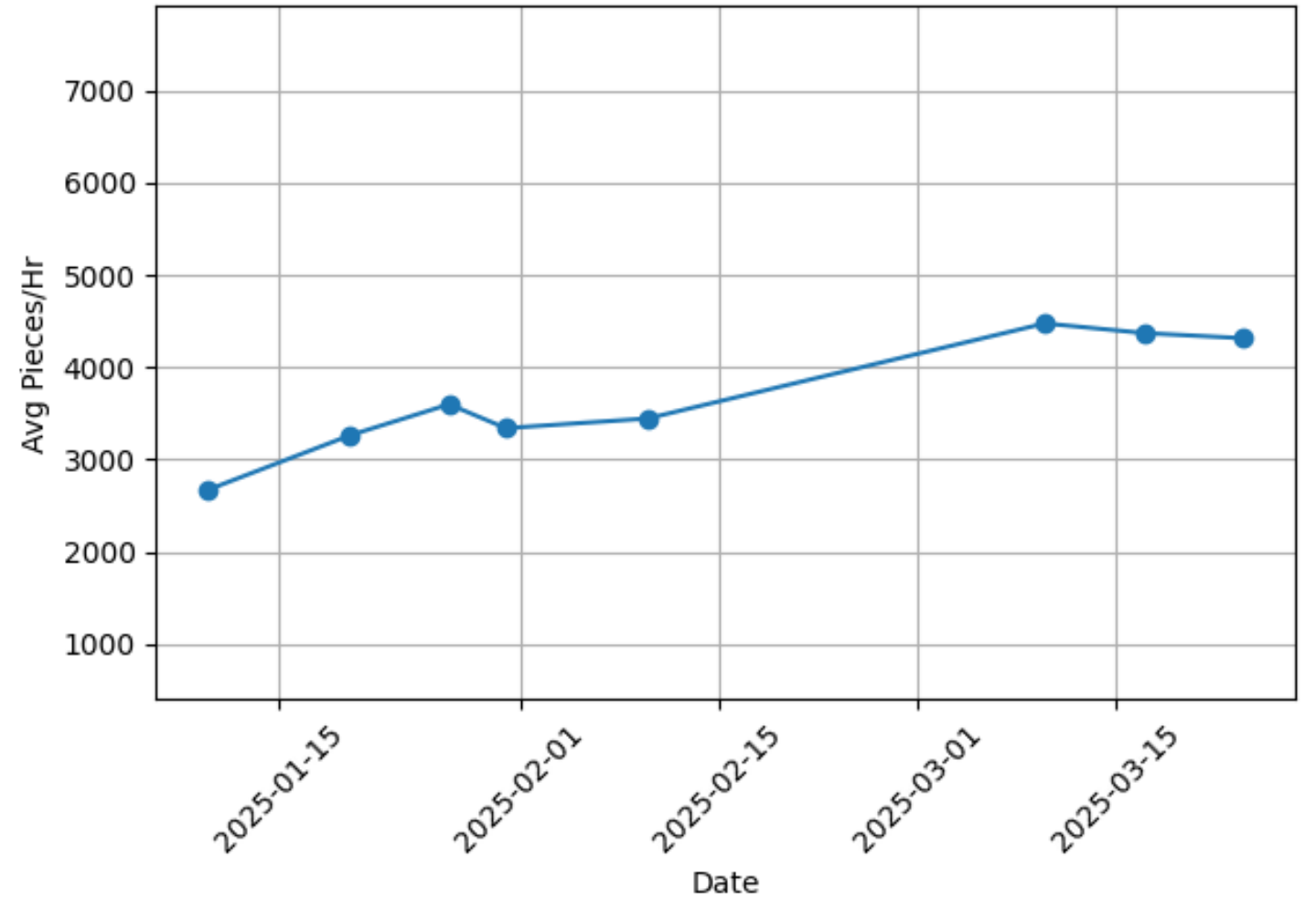


Employee: LEXI RIVERA

Improvement in Avg Pieces/Hr: 1643.27

Date	Avg Pieces/Hr	Avg \$/Hr	Avg Skus/Hr
2025-01-10	2671.95	14914.59	328.86
2025-01-20	3261.73	17112.56	395.09
2025-01-27	3598.60	19296.05	430.20
2025-01-31	3340.10	18898.85	592.57
2025-02-10	3445.04	19451.17	577.38
2025-03-10	4475.67	23250.84	504.33
2025-03-17	4370.80	23903.58	491.30
2025-03-24	4315.22	23672.89	490.74

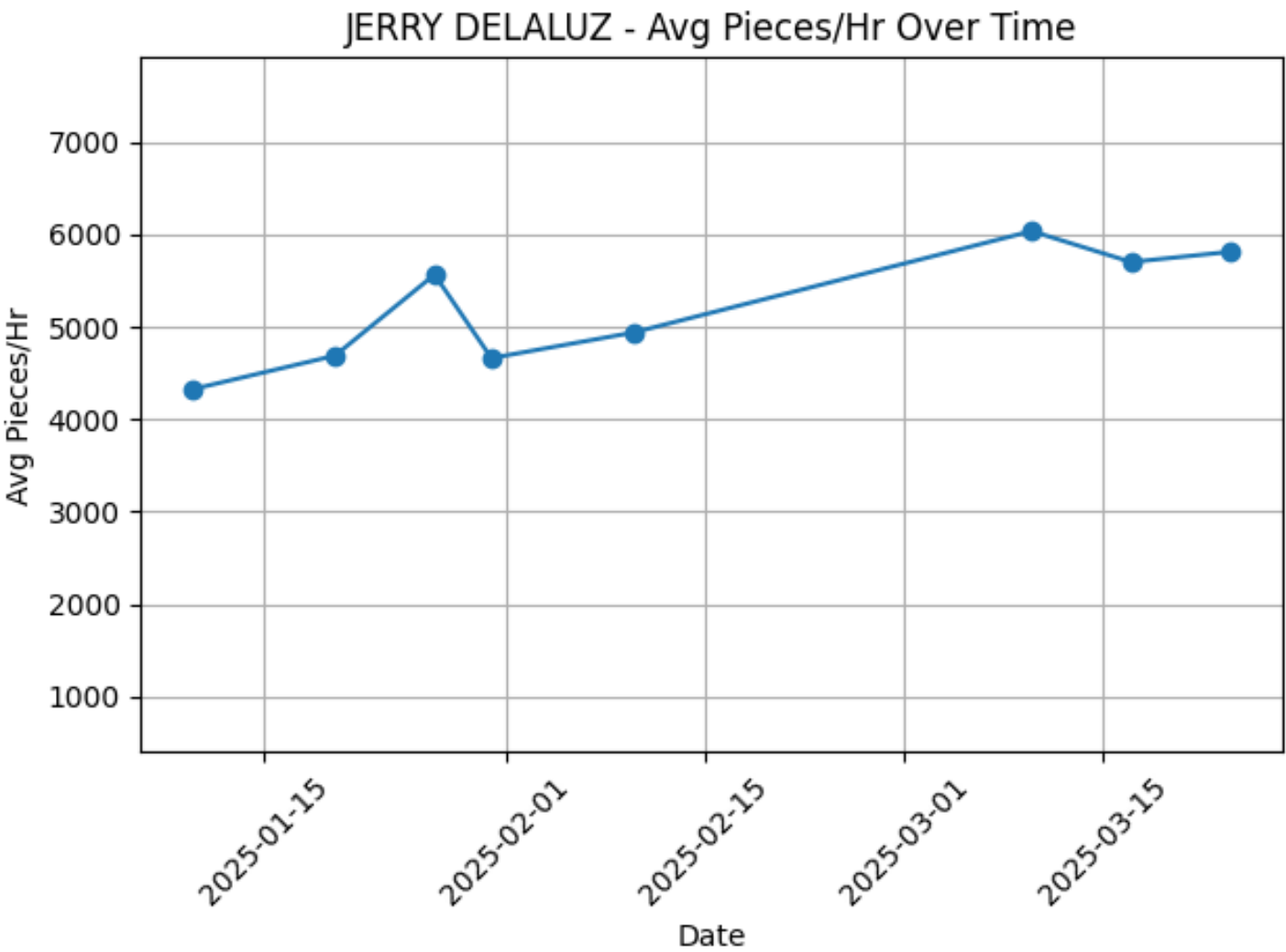
LEXI RIVERA - Avg Pieces/Hr Over Time



Employee: JERRY DELALUZ

Improvement in Avg Pieces/Hr: 1486.31

Date	Avg Pieces/Hr	Avg \$/Hr	Avg Skus/Hr
2025-01-10	4326.02	24095.58	492.33
2025-01-20	4688.56	23721.57	509.33
2025-01-27	5565.15	26466.28	565.92
2025-01-31	4662.06	26163.78	745.24
2025-02-10	4938.90	26606.43	736.90
2025-03-10	6035.88	31505.16	674.76
2025-03-17	5701.17	31367.07	642.50
2025-03-24	5812.33	32708.17	653.93

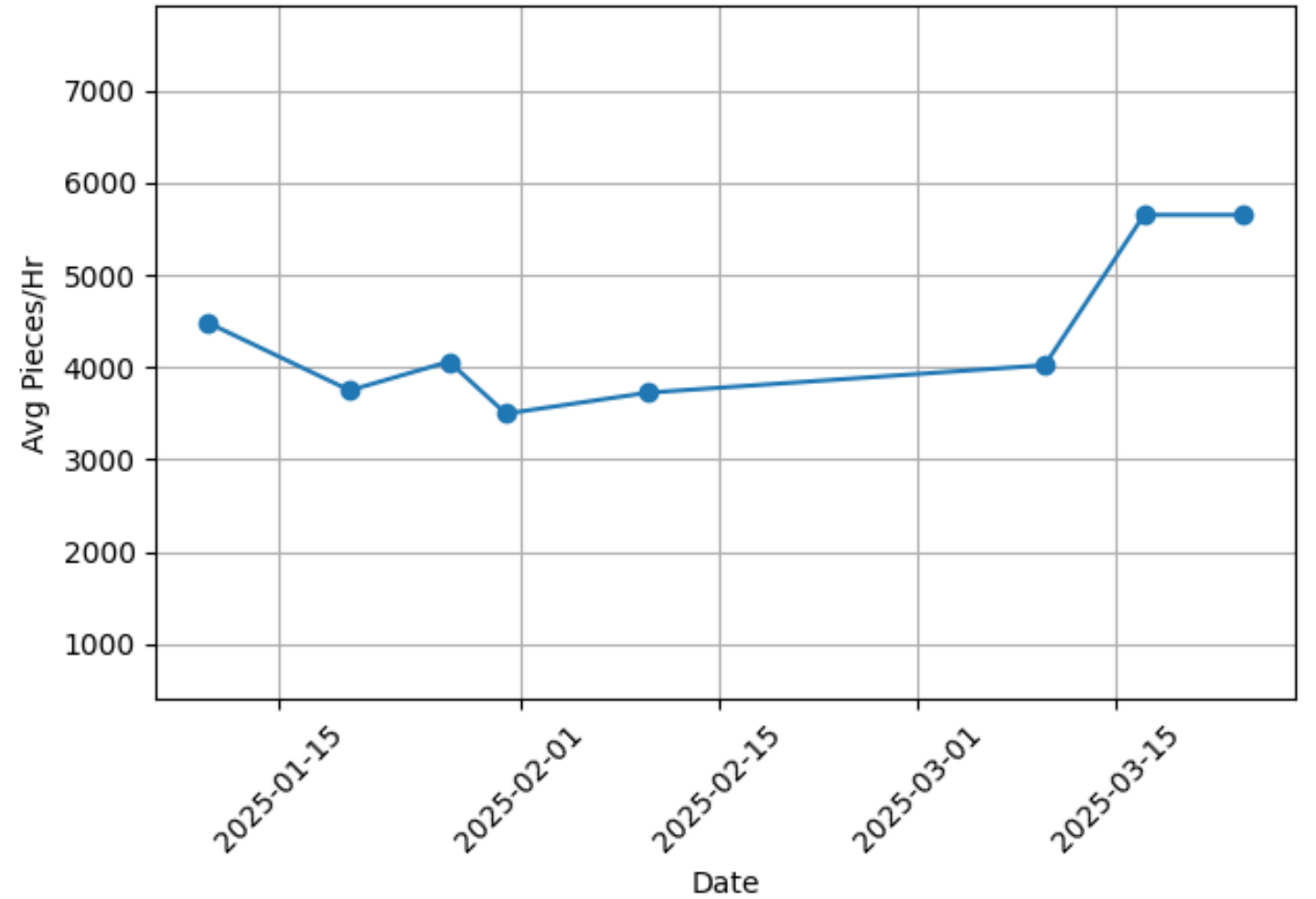


Employee: BRIANNA HENTHORN

Improvement in Avg Pieces/Hr: 1169.28

Date	Avg Pieces/Hr	Avg \$/Hr	Avg Skus/Hr
2025-01-10	4482.47	28314.04	450.41
2025-01-20	3749.50	22131.67	436.00
2025-01-27	4061.60	23490.86	465.40
2025-01-31	3497.43	25340.36	465.40
2025-02-10	3724.50	26289.80	465.17
2025-03-10	4023.00	28496.64	1416.00
2025-03-17	5651.75	31813.75	493.12
2025-03-24	5651.75	33911.73	493.12

BRIANNA HENTHORN - Avg Pieces/Hr Over Time

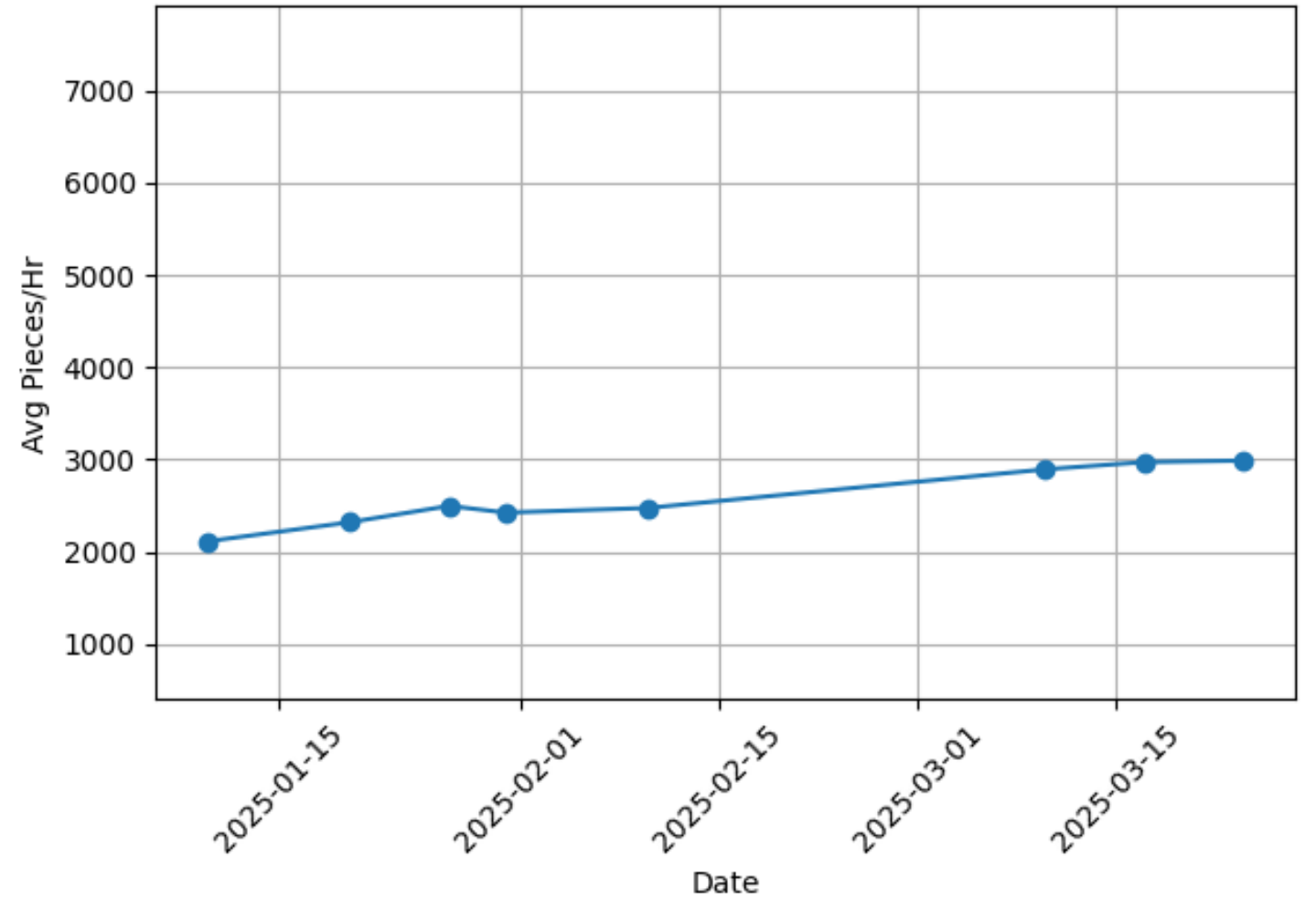


Employee: GREG HOYT

Improvement in Avg Pieces/Hr: 874.64

Date	Avg Pieces/Hr	Avg \$/Hr	Avg Skus/Hr
2025-01-10	2114.28	12215.45	243.13
2025-01-20	2320.56	13577.08	271.33
2025-01-27	2497.67	14343.19	291.00
2025-01-31	2424.57	12927.19	278.86
2025-02-10	2475.06	13345.03	286.28
2025-03-10	2893.69	15498.46	321.62
2025-03-17	2972.18	15994.25	334.86
2025-03-24	2988.92	16094.11	332.96

GREG HOYT - Avg Pieces/Hr Over Time

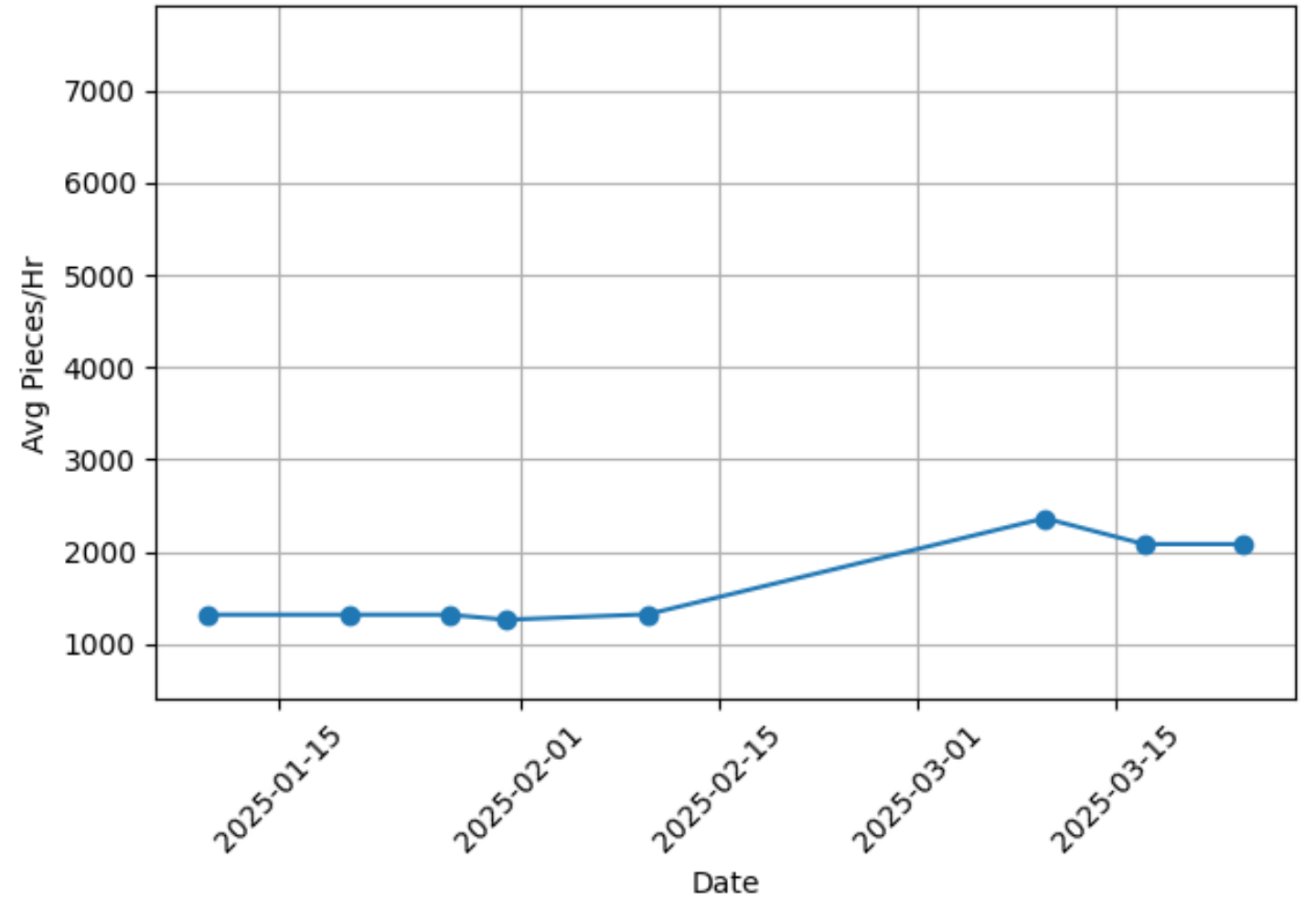


Employee: MAI LEE

Improvement in Avg Pieces/Hr: 764.75

Date	Avg Pieces/Hr	Avg \$/Hr	Avg Skus/Hr
2025-01-10	1318.50	7933.33	164.50
2025-01-20	1318.50	7442.50	164.50
2025-01-27	1318.50	7442.50	164.50
2025-01-31	1264.00	6229.75	181.50
2025-02-10	1322.90	7272.47	165.40
2025-03-10	2363.67	11897.11	258.20
2025-03-17	2083.25	11308.85	245.83
2025-03-24	2083.25	11725.25	245.83

MAI LEE - Avg Pieces/Hr Over Time

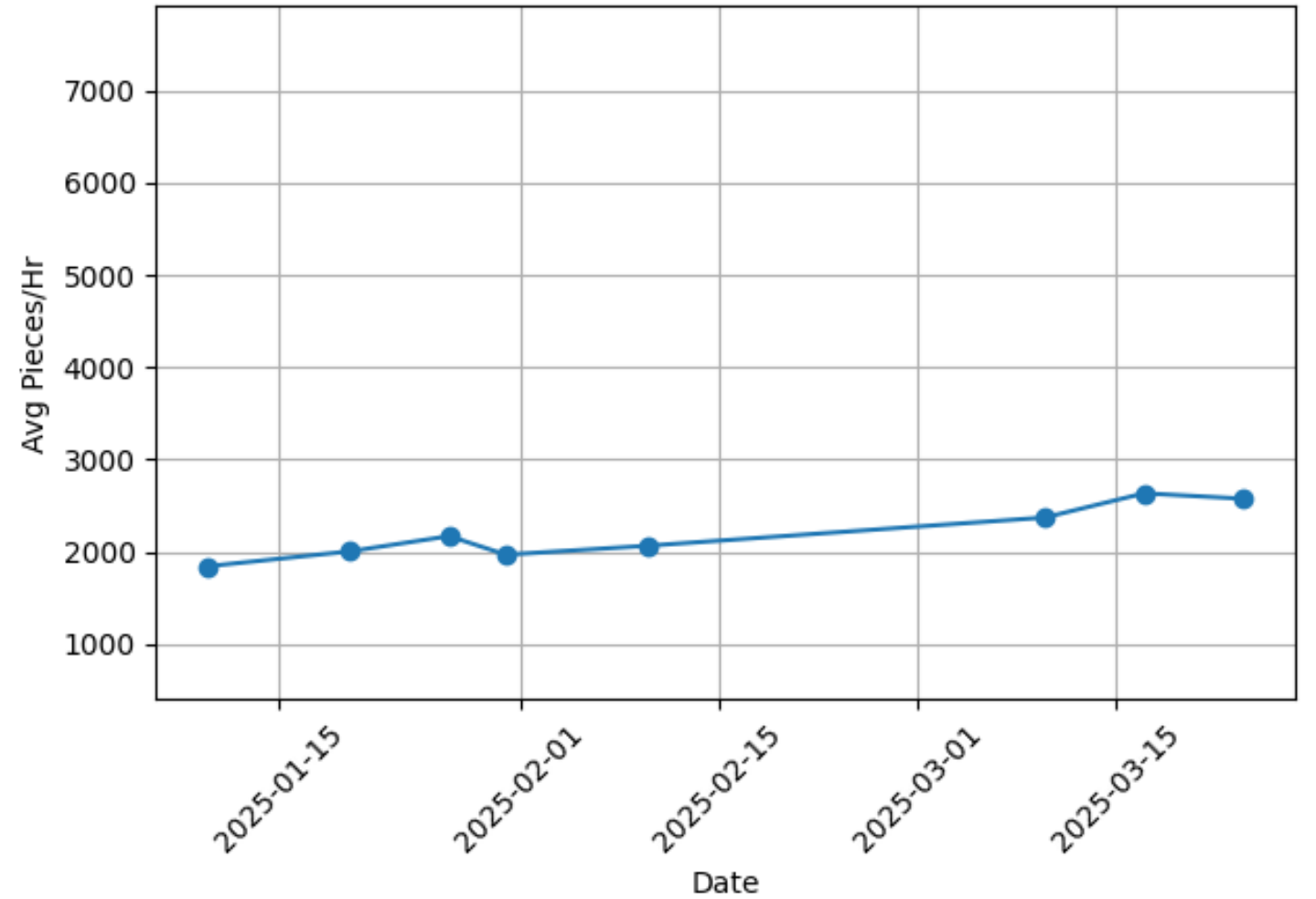


Employee: JUSTIN LEARNED

Improvement in Avg Pieces/Hr: 731.66

Date	Avg Pieces/Hr	Avg \$/Hr	Avg Skus/Hr
2025-01-10	1843.89	11010.07	209.72
2025-01-20	2005.00	12954.50	234.00
2025-01-27	2170.00	13219.86	253.78
2025-01-31	1968.91	12985.17	354.18
2025-02-10	2065.54	13059.25	345.92
2025-03-10	2371.62	14513.27	591.50
2025-03-17	2634.10	14565.00	271.10
2025-03-24	2575.55	14297.88	263.91

JUSTIN LEARNED - Avg Pieces/Hr Over Time

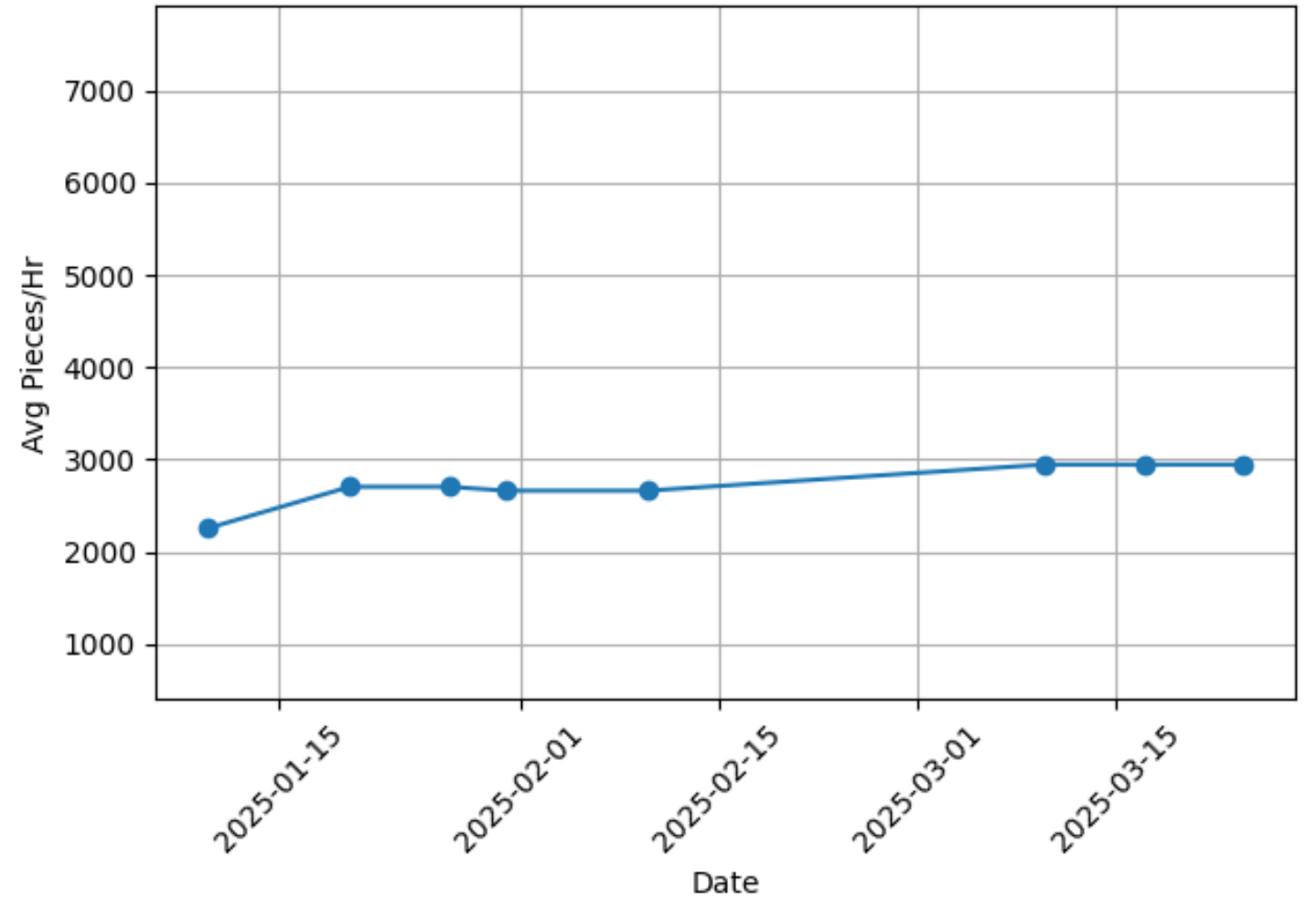


Employee: JOSH SMITH

Improvement in Avg Pieces/Hr: 690.55

Date	Avg Pieces/Hr	Avg \$/Hr	Avg Skus/Hr
2025-01-10	2255.45	13216.92	327.69
2025-01-20	2705.09	14984.28	322.55
2025-01-27	2705.09	14984.28	322.55
2025-01-31	2662.42	14775.43	321.67
2025-02-10	2662.42	14775.43	321.67
2025-03-10	2946.00	16366.50	377.00
2025-03-17	2946.00	16366.50	377.00
2025-03-24	2946.00	16366.50	377.00

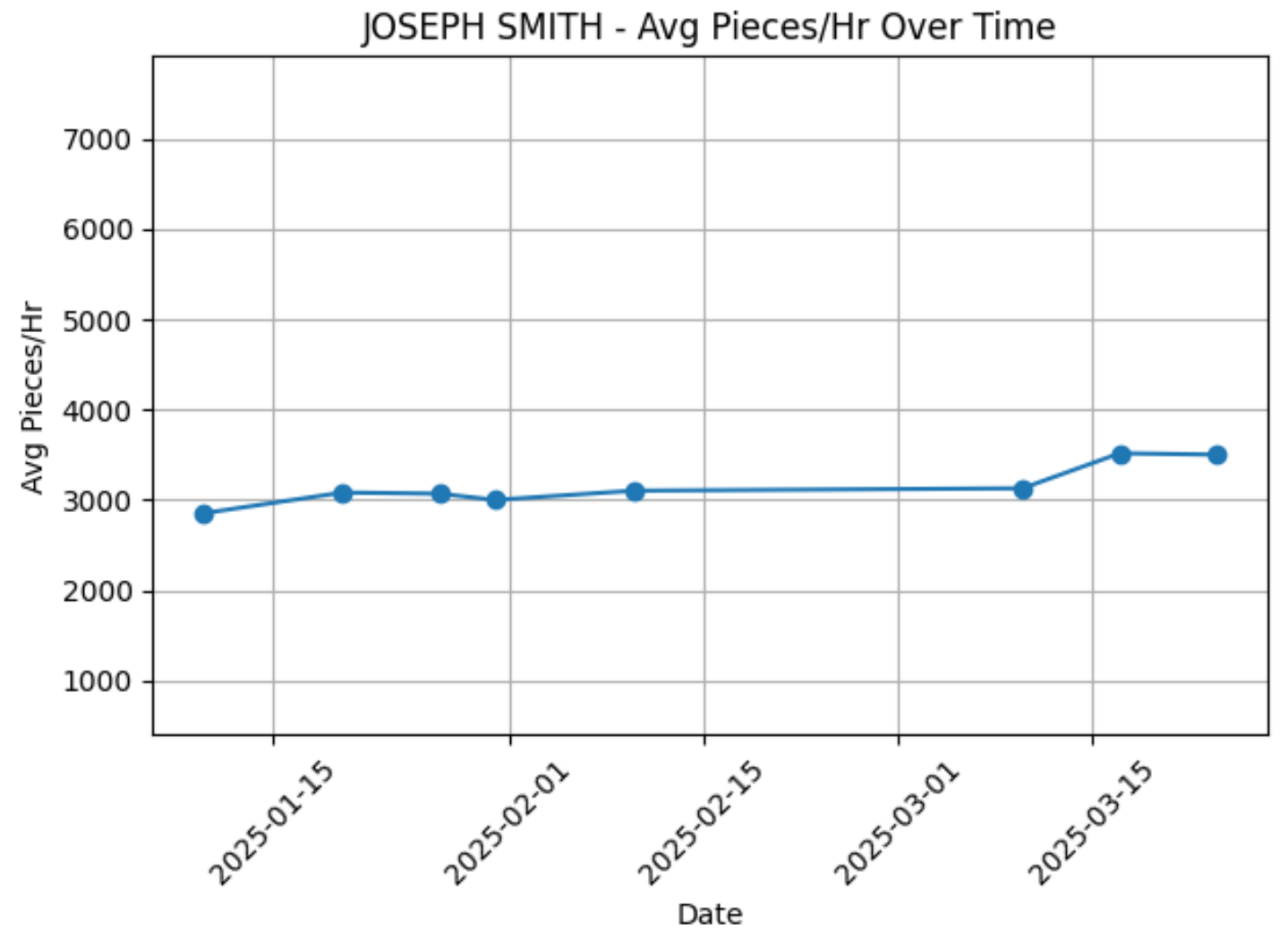
JOSH SMITH - Avg Pieces/Hr Over Time



Employee: JOSEPH SMITH

Improvement in Avg Pieces/Hr: 648.65

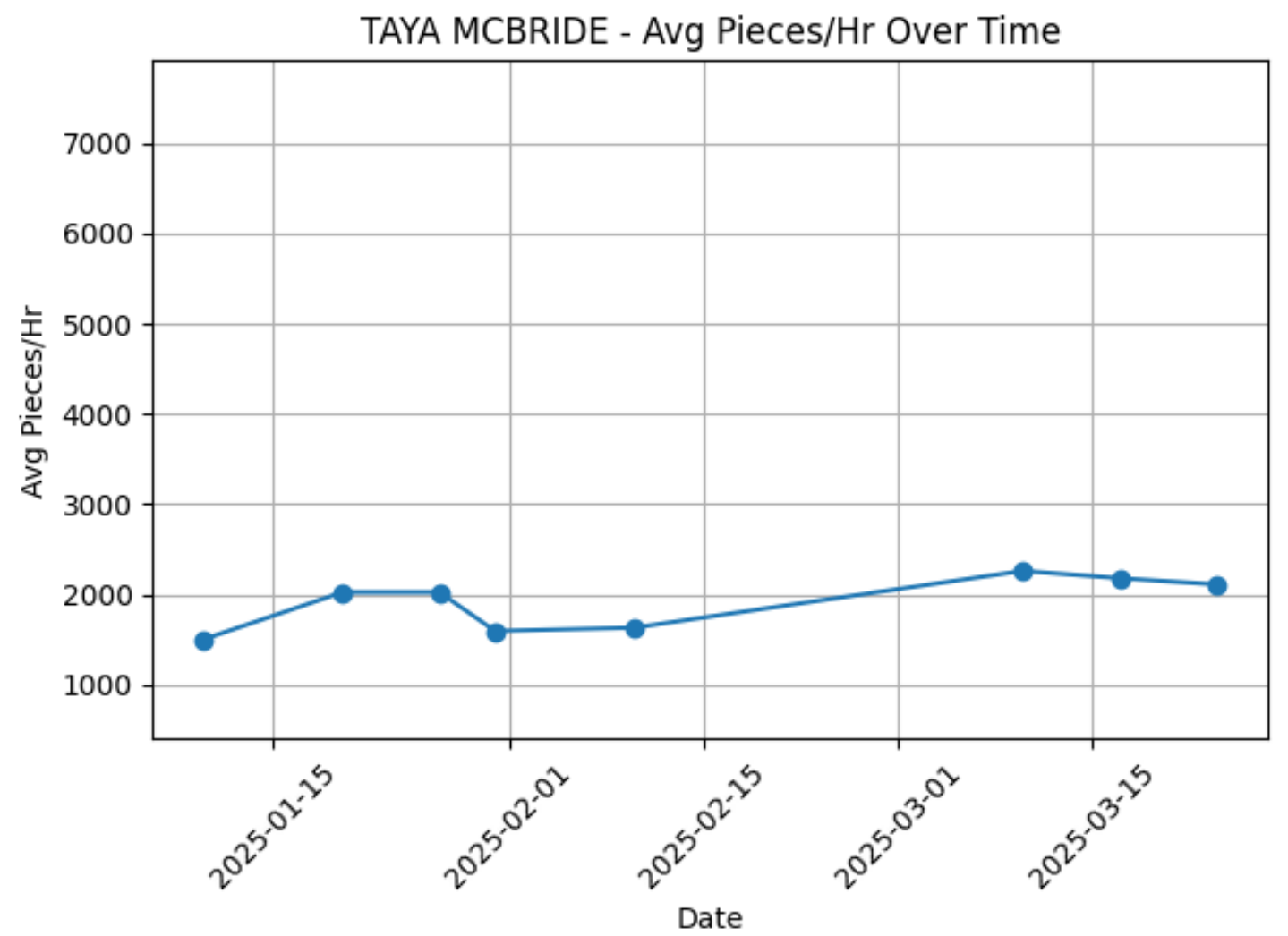
Date	Avg Pieces/Hr	Avg \$/Hr	Avg Skus/Hr
2025-01-10	2853.73	17217.28	392.22
2025-01-20	3082.50	17148.53	355.50
2025-01-27	3070.00	17240.56	354.36
2025-01-31	3000.62	17038.36	350.38
2025-02-10	3103.19	17545.36	362.50
2025-03-10	3129.20	18927.17	778.70
2025-03-17	3517.46	20410.24	374.77
2025-03-24	3502.38	20495.12	376.06



Employee: TAYA MCBRIDE

Improvement in Avg Pieces/Hr: 608.75

Date	Avg Pieces/Hr	Avg \$/Hr	Avg Skus/Hr
2025-01-10	1502.75	10963.00	170.00
2025-01-20	2024.50	13003.50	223.00
2025-01-27	2024.50	13003.50	223.00
2025-01-31	1595.40	9250.85	220.33
2025-02-10	1632.00	9332.50	221.25
2025-03-10	2261.00	12228.75	233.50
2025-03-17	2180.14	10291.14	236.00
2025-03-24	2111.50	10173.11	236.00

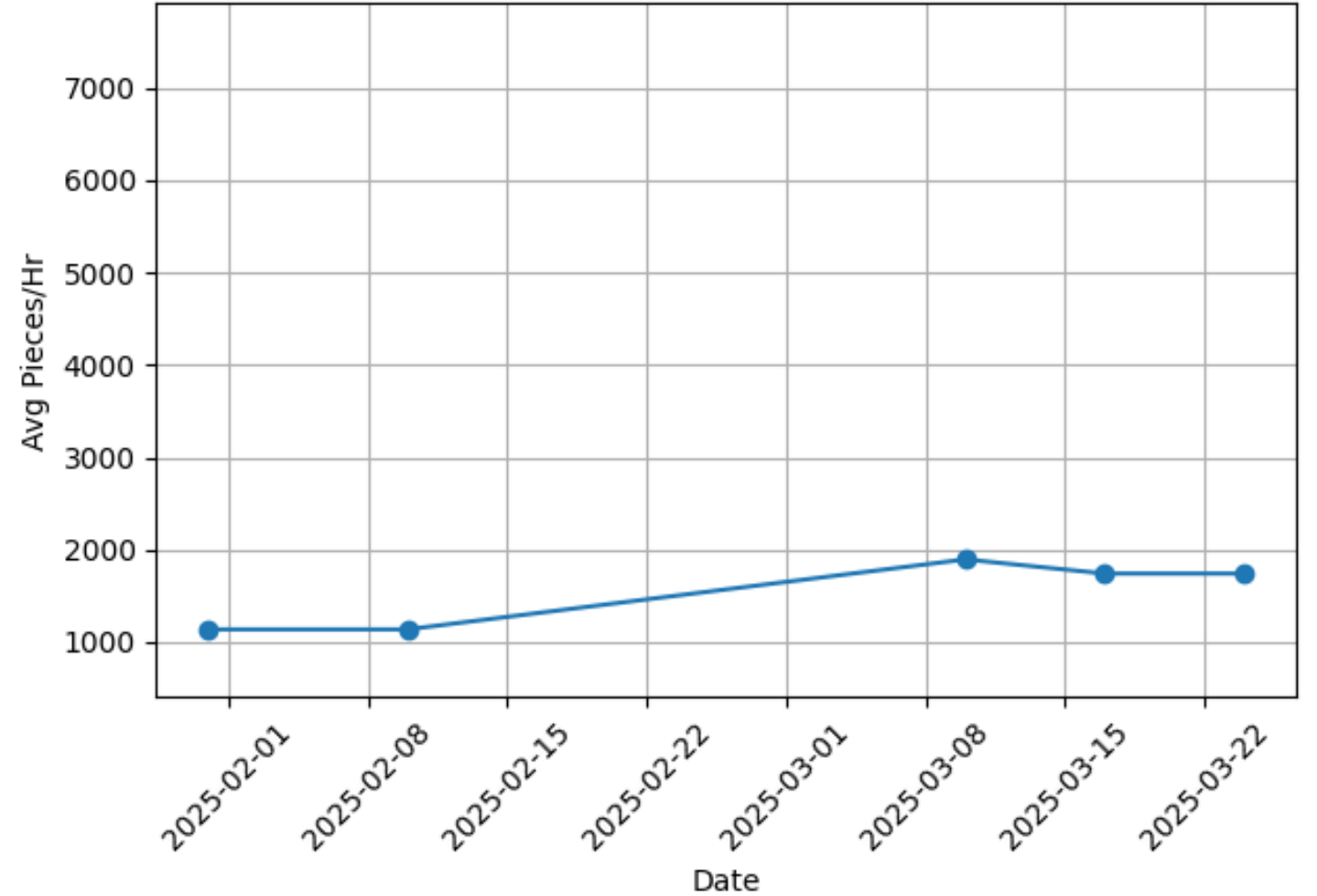


Employee: NAGUISSA KOJIMA YANO

Improvement in Avg Pieces/Hr: 604.35

Date	Avg Pieces/Hr	Avg \$/Hr	Avg Skus/Hr
2025-01-31	1136.25	6648.14	161.00
2025-02-10	1136.25	6648.14	161.00
2025-03-10	1894.00	8953.80	249.00
2025-03-17	1740.60	10006.33	209.33
2025-03-24	1740.60	11772.83	209.33

NAGUISSA KOJIMA YANO - Avg Pieces/Hr Over Time

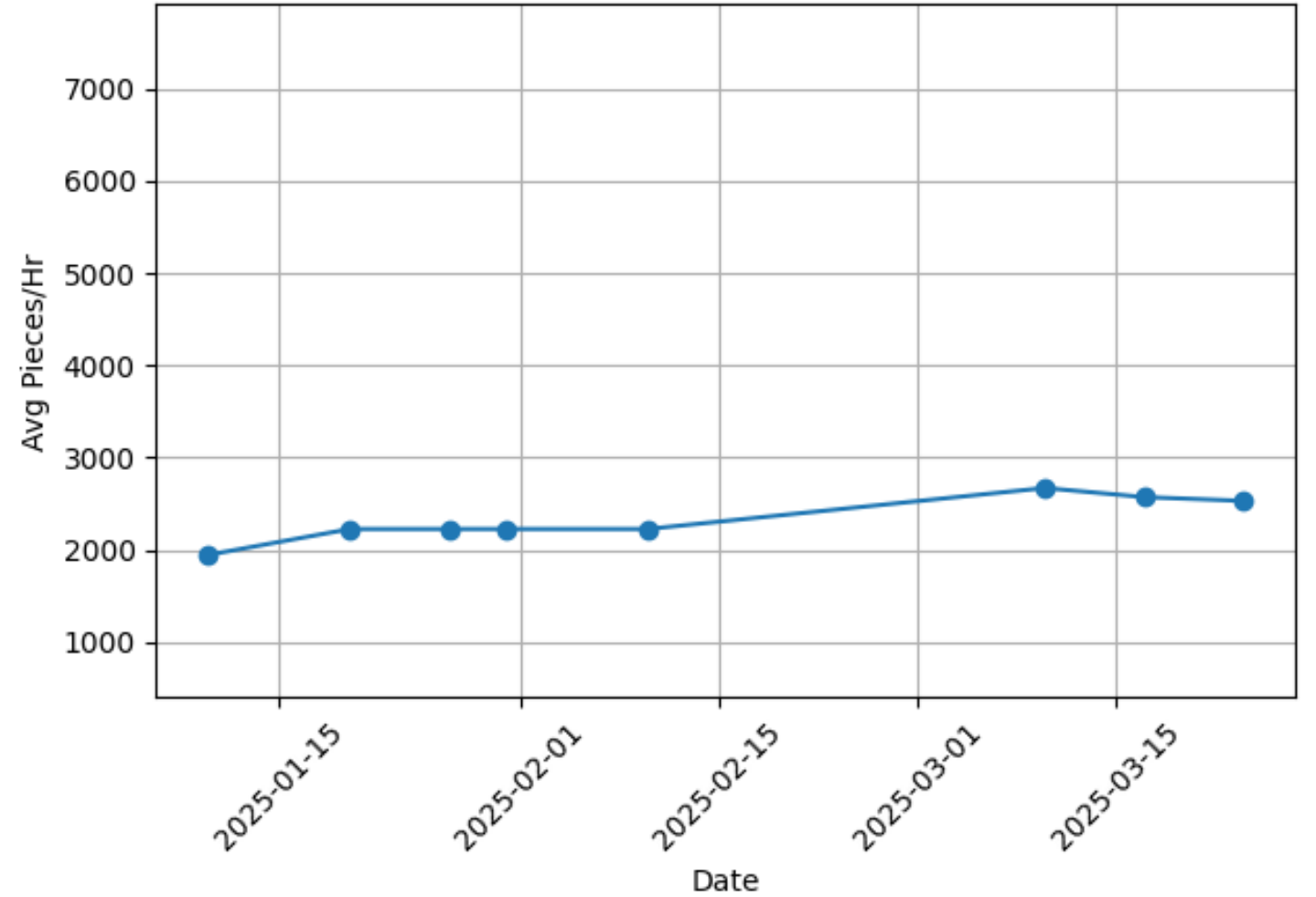


Employee: EMILY LYKKEN

Improvement in Avg Pieces/Hr: 586.36

Date	Avg Pieces/Hr	Avg \$/Hr	Avg Skus/Hr
2025-01-10	1945.14	11996.18	574.00
2025-01-20	2226.00	13268.00	247.50
2025-01-27	2226.00	13268.00	247.50
2025-01-31	2226.00	13268.00	247.50
2025-02-10	2226.00	13268.00	247.50
2025-03-10	2671.00	25064.50	311.00
2025-03-17	2572.25	17410.14	281.00
2025-03-24	2531.50	17530.50	284.50

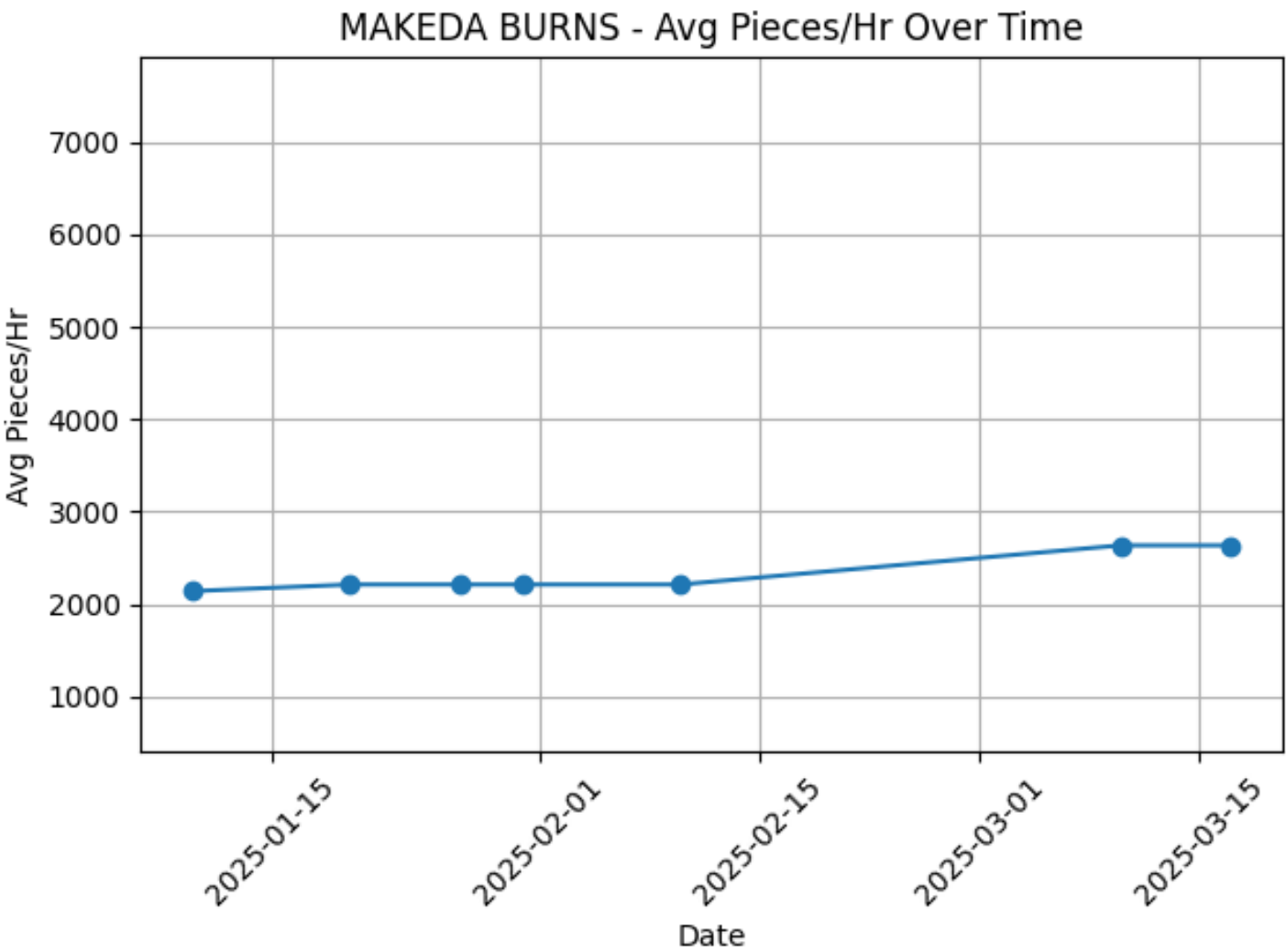
EMILY LYKKEN - Avg Pieces/Hr Over Time



Employee: MAKEDA BURNS

Improvement in Avg Pieces/Hr: 494.90

Date	Avg Pieces/Hr	Avg \$/Hr	Avg Skus/Hr
2025-01-10	2141.10	12673.43	261.55
2025-01-20	2212.70	13565.19	272.60
2025-01-27	2212.70	13565.19	272.60
2025-01-31	2212.70	13703.59	272.60
2025-02-10	2212.70	13703.59	272.60
2025-03-10	2636.00	13143.00	368.00
2025-03-17	2636.00	13143.00	368.00

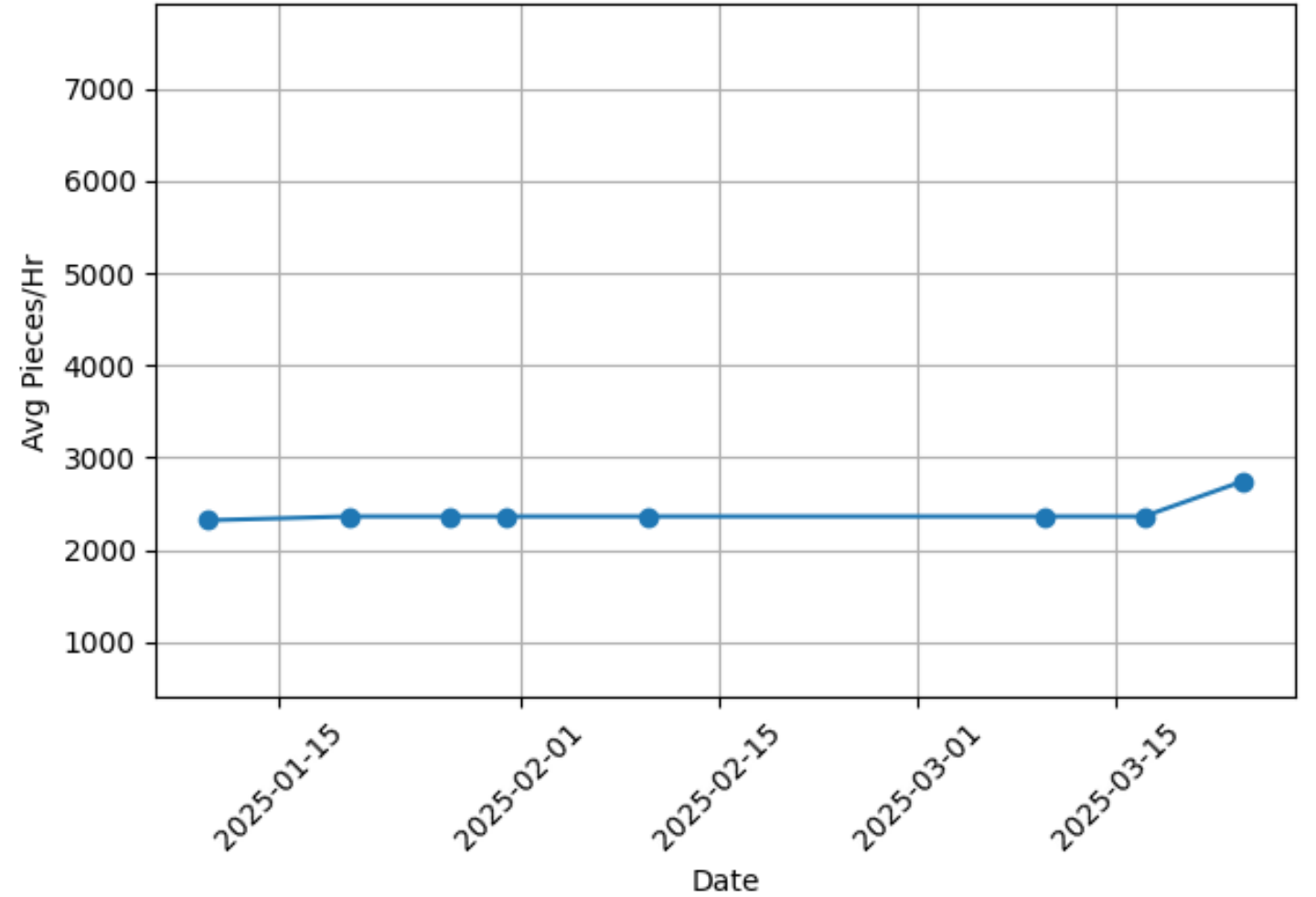


Employee: **TREVOR MARIEN**

Improvement in Avg Pieces/Hr: 425.76

Date	Avg Pieces/Hr	Avg \$/Hr	Avg Skus/Hr
2025-01-10	2320.74	12352.58	284.05
2025-01-20	2363.00	9893.25	273.00
2025-01-27	2363.00	9893.25	273.00
2025-01-31	2363.00	11607.29	273.00
2025-02-10	2363.00	11607.29	273.00
2025-03-10	2363.00	11607.29	273.00
2025-03-17	2363.00	11607.29	273.00
2025-03-24	2746.50	13540.73	278.25

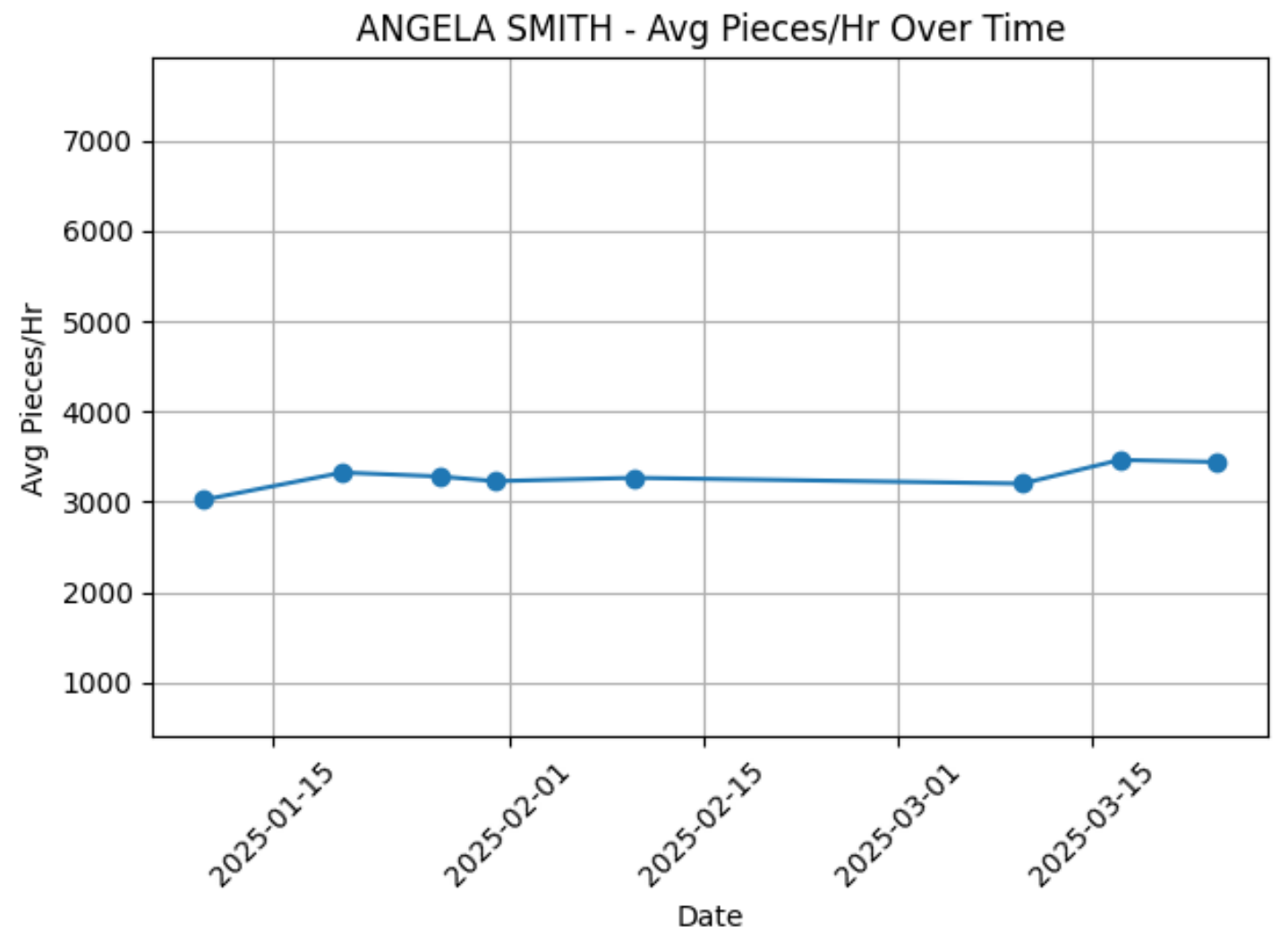
TREVOR MARIEN - Avg Pieces/Hr Over Time



Employee: ANGELA SMITH

Improvement in Avg Pieces/Hr: 418.51

Date	Avg Pieces/Hr	Avg \$/Hr	Avg Skus/Hr
2025-01-10	3023.24	15659.52	405.74
2025-01-20	3325.36	15553.20	353.27
2025-01-27	3282.08	15831.19	352.33
2025-01-31	3229.69	15883.89	355.69
2025-02-10	3266.93	15922.20	359.71
2025-03-10	3203.18	18442.07	701.82
2025-03-17	3464.54	17726.86	366.54
2025-03-24	3441.75	17767.88	367.31

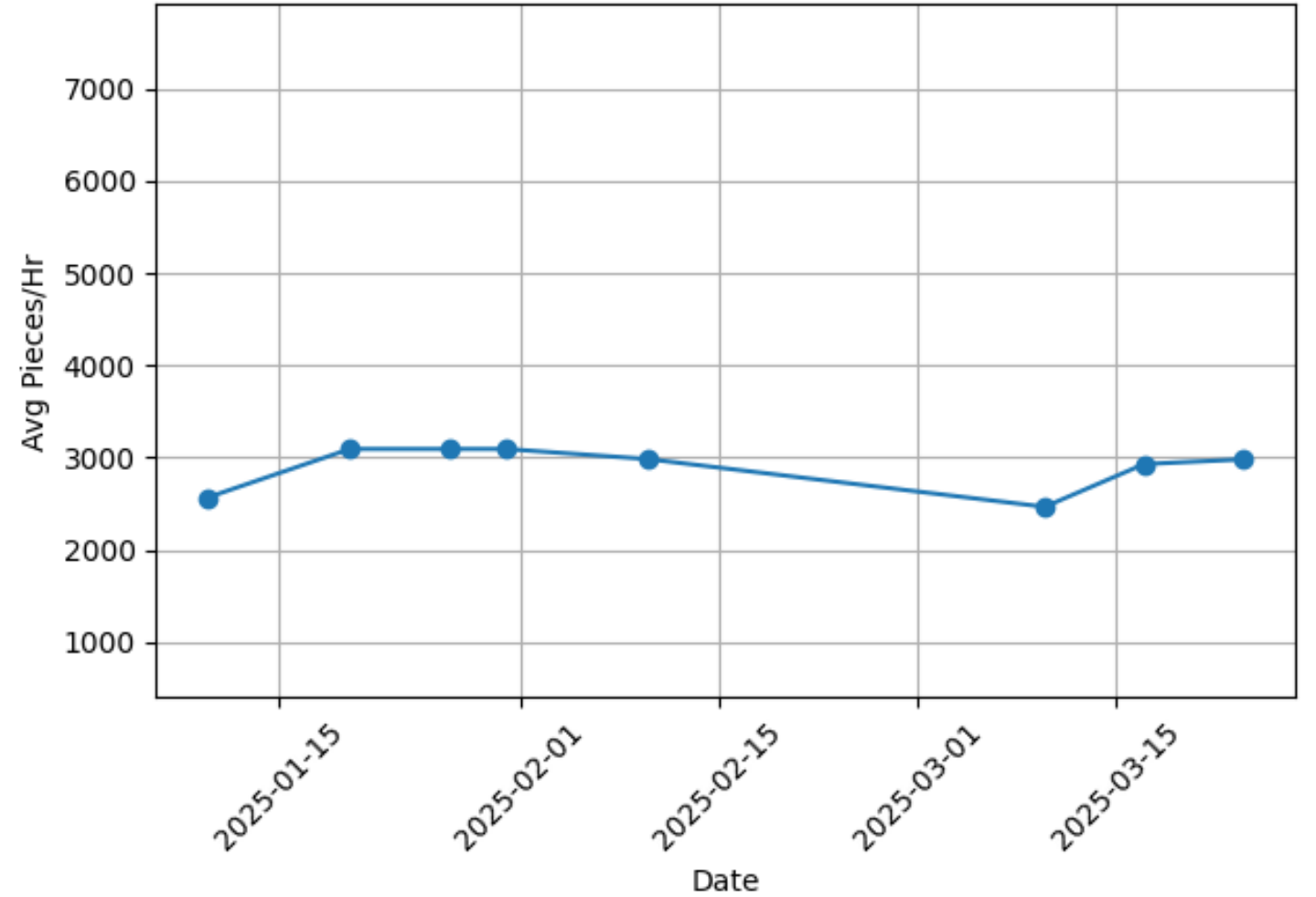


Employee: LORENA RIVAS-LOPEZ

Improvement in Avg Pieces/Hr: 412.47

Date	Avg Pieces/Hr	Avg \$/Hr	Avg Skus/Hr
2025-01-10	2568.80	14740.79	389.45
2025-01-20	3093.78	17776.27	370.11
2025-01-27	3093.78	17776.27	370.11
2025-01-31	3093.78	17219.13	370.11
2025-02-10	2984.55	17214.82	360.64
2025-03-10	2466.50	17299.30	755.00
2025-03-17	2930.22	17540.47	300.22
2025-03-24	2981.27	18095.21	313.73

LORENA RIVAS-LOPEZ - Avg Pieces/Hr Over Time

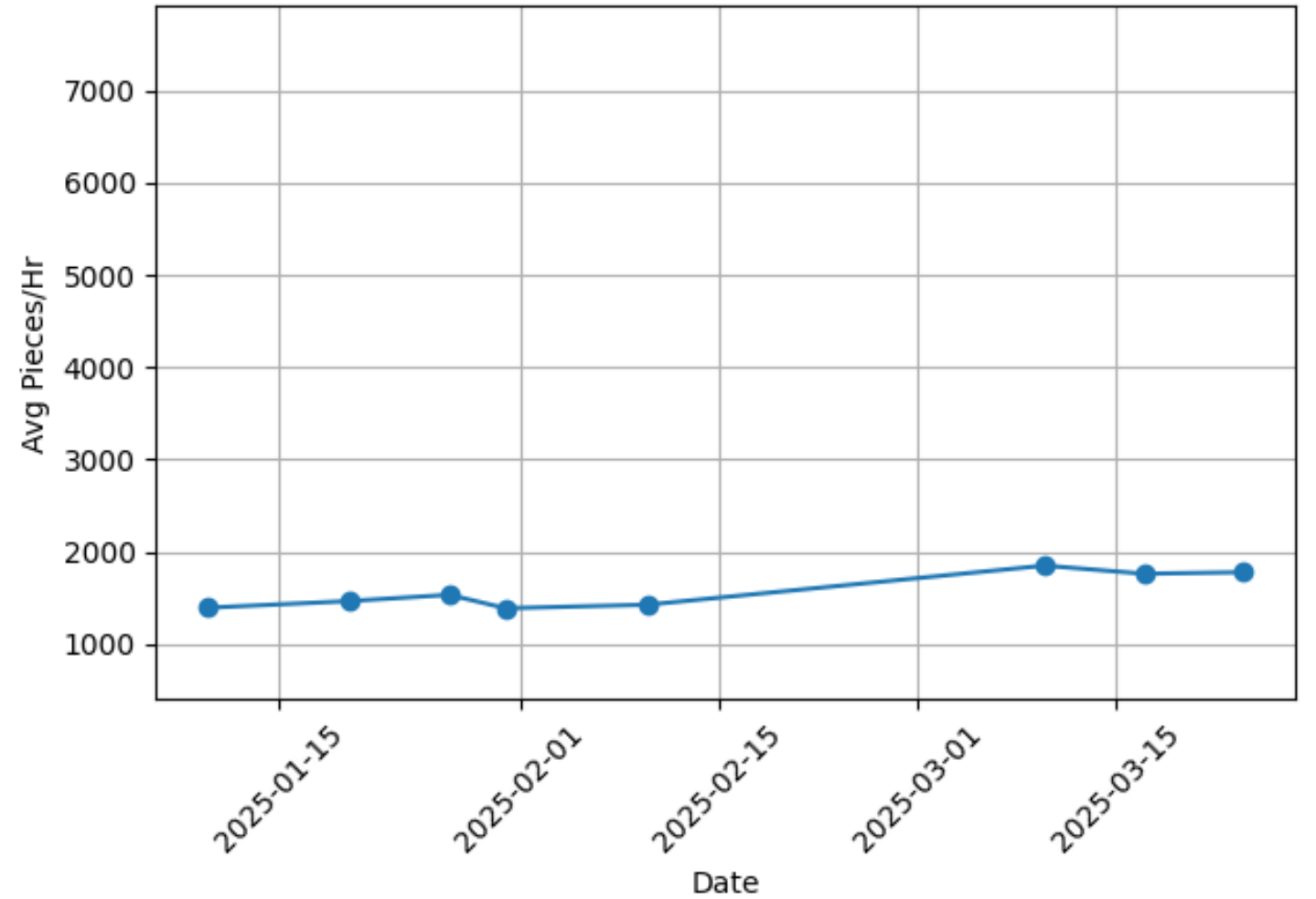


Employee: TERRI LAUX

Improvement in Avg Pieces/Hr: 384.65

Date	Avg Pieces/Hr	Avg \$/Hr	Avg Skus/Hr
2025-01-10	1394.20	7892.40	150.20
2025-01-20	1466.25	8550.75	150.50
2025-01-27	1533.80	8975.80	165.60
2025-01-31	1387.89	8568.06	161.50
2025-02-10	1426.90	8476.16	161.50
2025-03-10	1850.60	9728.33	228.40
2025-03-17	1762.08	9124.88	228.40
2025-03-24	1778.85	10660.90	228.40

TERRI LAUX - Avg Pieces/Hr Over Time

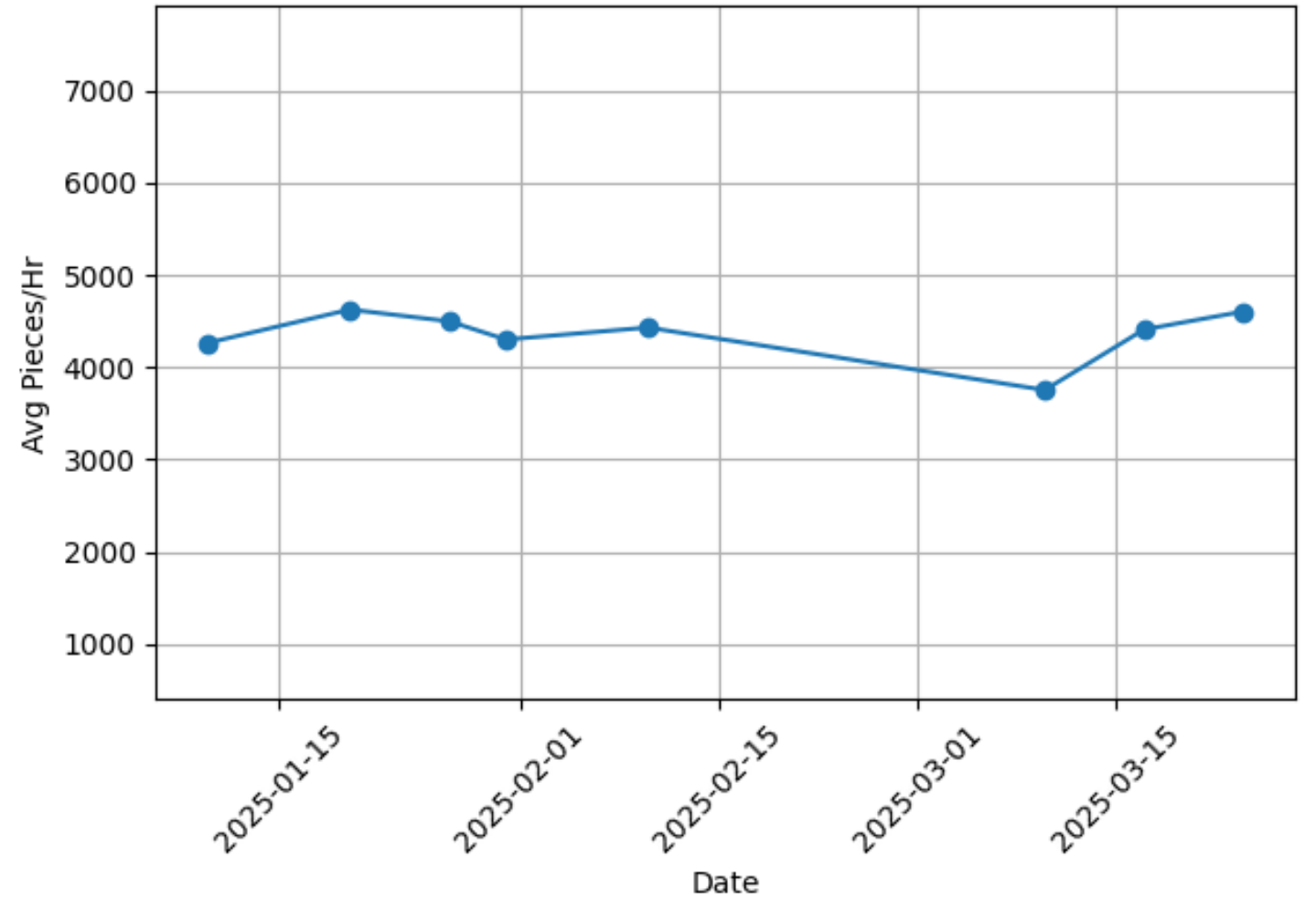


Employee: JUSTIN LEE

Improvement in Avg Pieces/Hr: 339.59

Date	Avg Pieces/Hr	Avg \$/Hr	Avg Skus/Hr
2025-01-10	4265.15	24035.02	551.50
2025-01-20	4625.67	26840.47	484.08
2025-01-27	4498.79	25786.00	474.21
2025-01-31	4301.20	24544.33	452.40
2025-02-10	4430.94	25071.21	463.33
2025-03-10	3753.54	24606.40	700.54
2025-03-17	4409.65	25201.12	416.65
2025-03-24	4604.74	25460.03	427.21

JUSTIN LEE - Avg Pieces/Hr Over Time

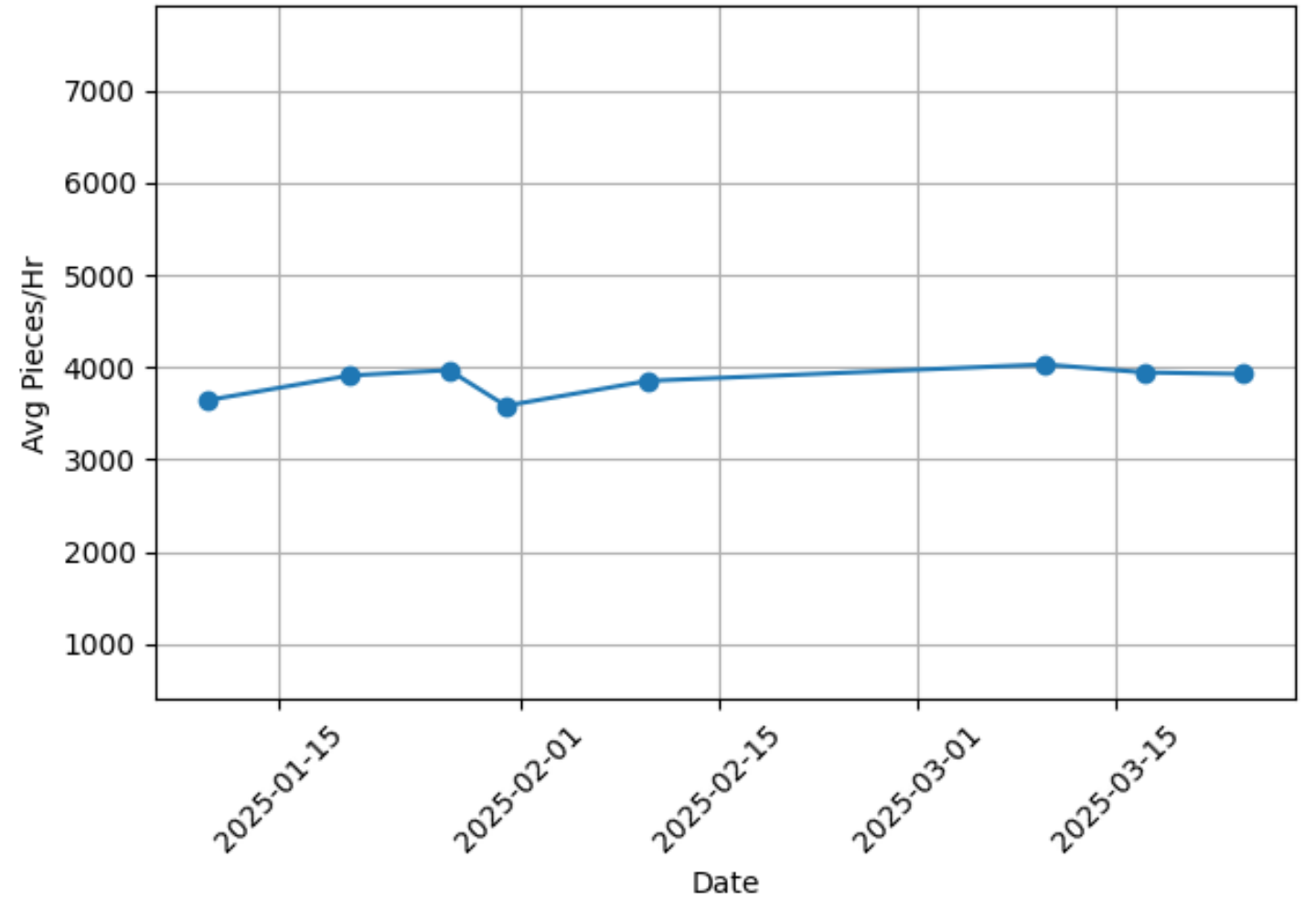


Employee: AIVY TA

Improvement in Avg Pieces/Hr: 284.13

Date	Avg Pieces/Hr	Avg \$/Hr	Avg Skus/Hr
2025-01-10	3643.55	24453.38	443.73
2025-01-20	3911.17	27918.64	466.17
2025-01-27	3968.71	27345.42	477.29
2025-01-31	3583.11	23932.38	447.00
2025-02-10	3852.64	24091.20	469.73
2025-03-10	4030.75	27644.00	625.69
2025-03-17	3944.40	26157.67	435.60
2025-03-24	3927.68	25849.00	434.32

AIVY TA - Avg Pieces/Hr Over Time

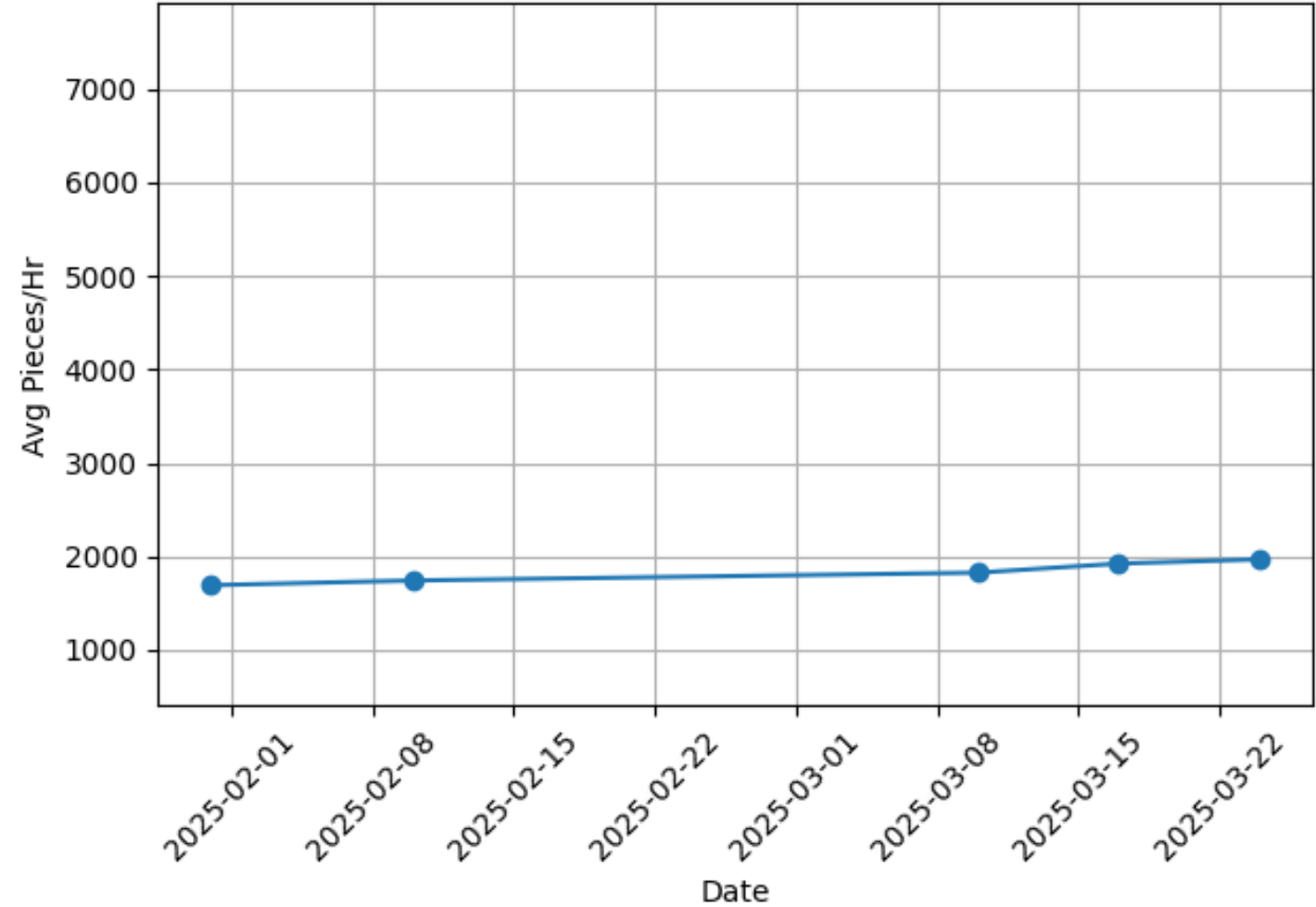


Employee: JACQUI REEVE

Improvement in Avg Pieces/Hr: 276.40

Date	Avg Pieces/Hr	Avg \$/Hr	Avg Skus/Hr
2025-01-31	1691.50	18148.95	N/A
2025-02-10	1741.80	18297.23	N/A
2025-03-10	1825.43	18925.06	N/A
2025-03-17	1923.00	19050.00	N/A
2025-03-24	1967.90	18543.83	N/A

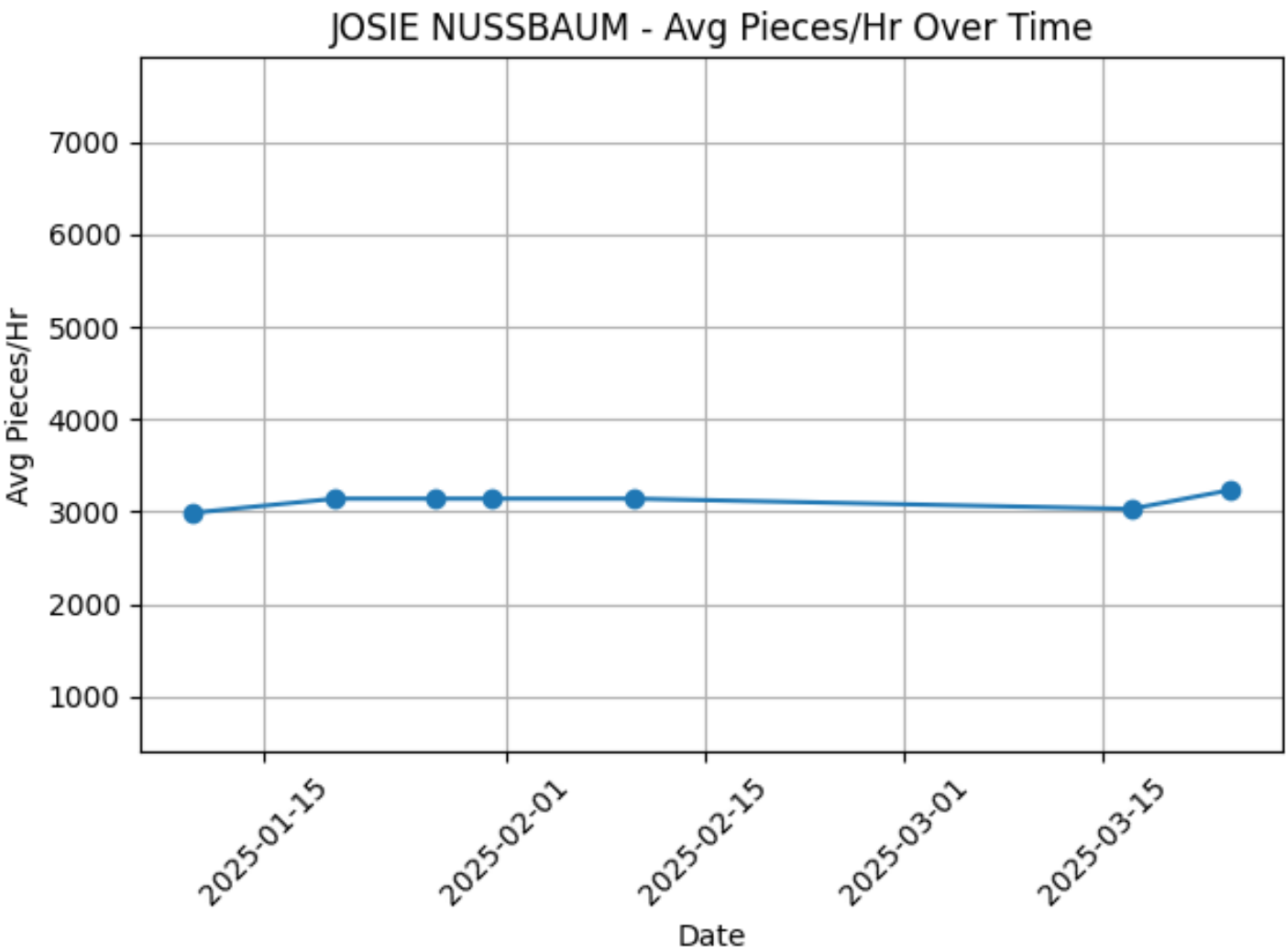
JACQUI REEVE - Avg Pieces/Hr Over Time



Employee: JOSIE NUSSBAUM

Improvement in Avg Pieces/Hr: 246.60

Date	Avg Pieces/Hr	Avg \$/Hr	Avg Skus/Hr
2025-01-10	2988.40	19886.25	385.40
2025-01-20	3141.50	14852.50	368.50
2025-01-27	3141.50	14852.50	368.50
2025-01-31	3141.50	14852.50	368.50
2025-02-10	3141.50	14852.50	368.50
2025-03-17	3030.00	12637.00	335.00
2025-03-24	3235.00	20232.50	341.00

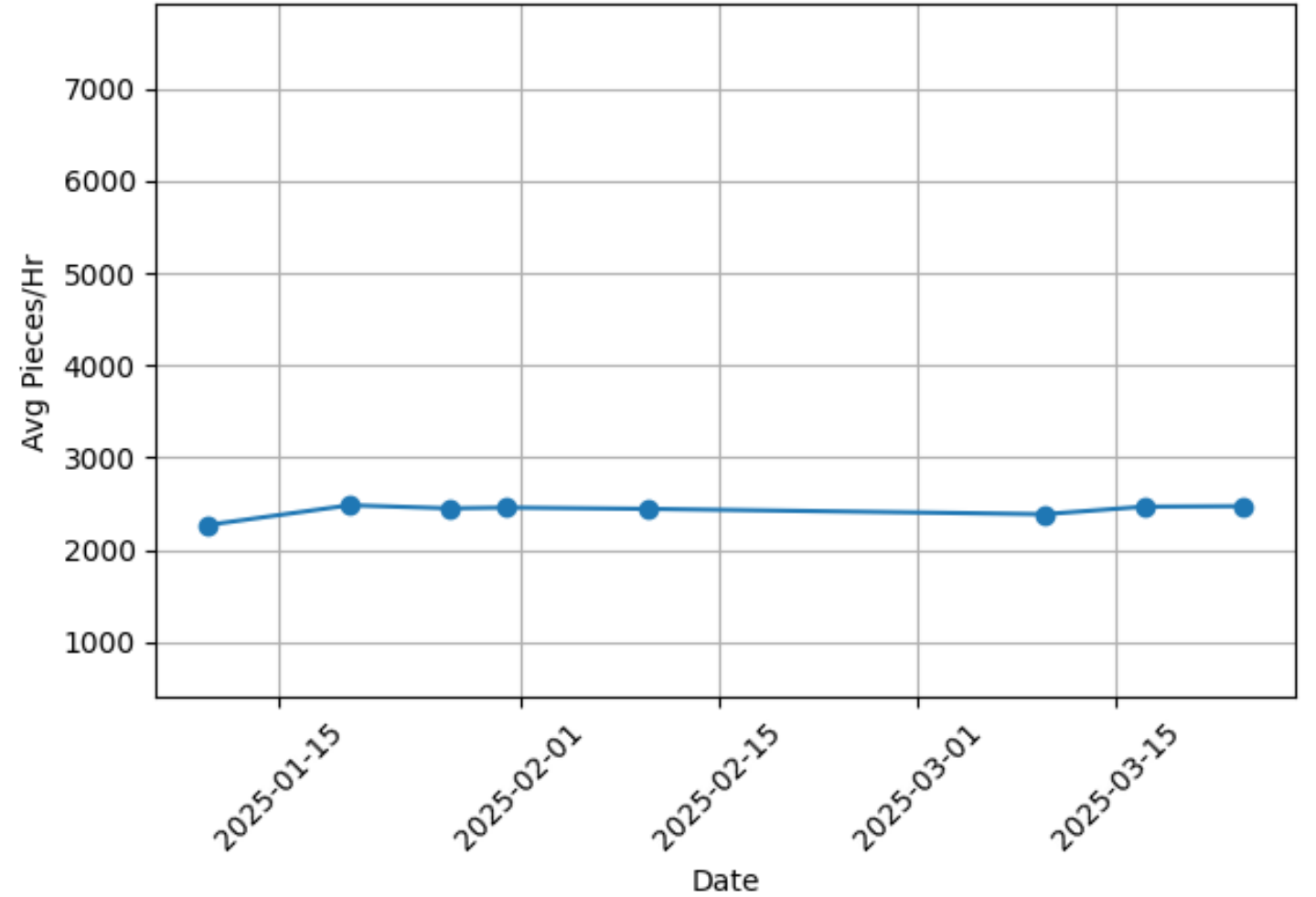


Employee: KAYLA LAWSON

Improvement in Avg Pieces/Hr: 203.36

Date	Avg Pieces/Hr	Avg \$/Hr	Avg Skus/Hr
2025-01-10	2270.31	12521.00	234.75
2025-01-20	2484.33	13980.33	256.44
2025-01-27	2450.10	13972.15	250.80
2025-01-31	2458.50	13177.35	254.42
2025-02-10	2444.47	13179.80	258.07
2025-03-10	2386.79	13233.33	265.14
2025-03-17	2468.72	13374.24	273.61
2025-03-24	2473.67	13893.86	275.14

KAYLA LAWSON - Avg Pieces/Hr Over Time

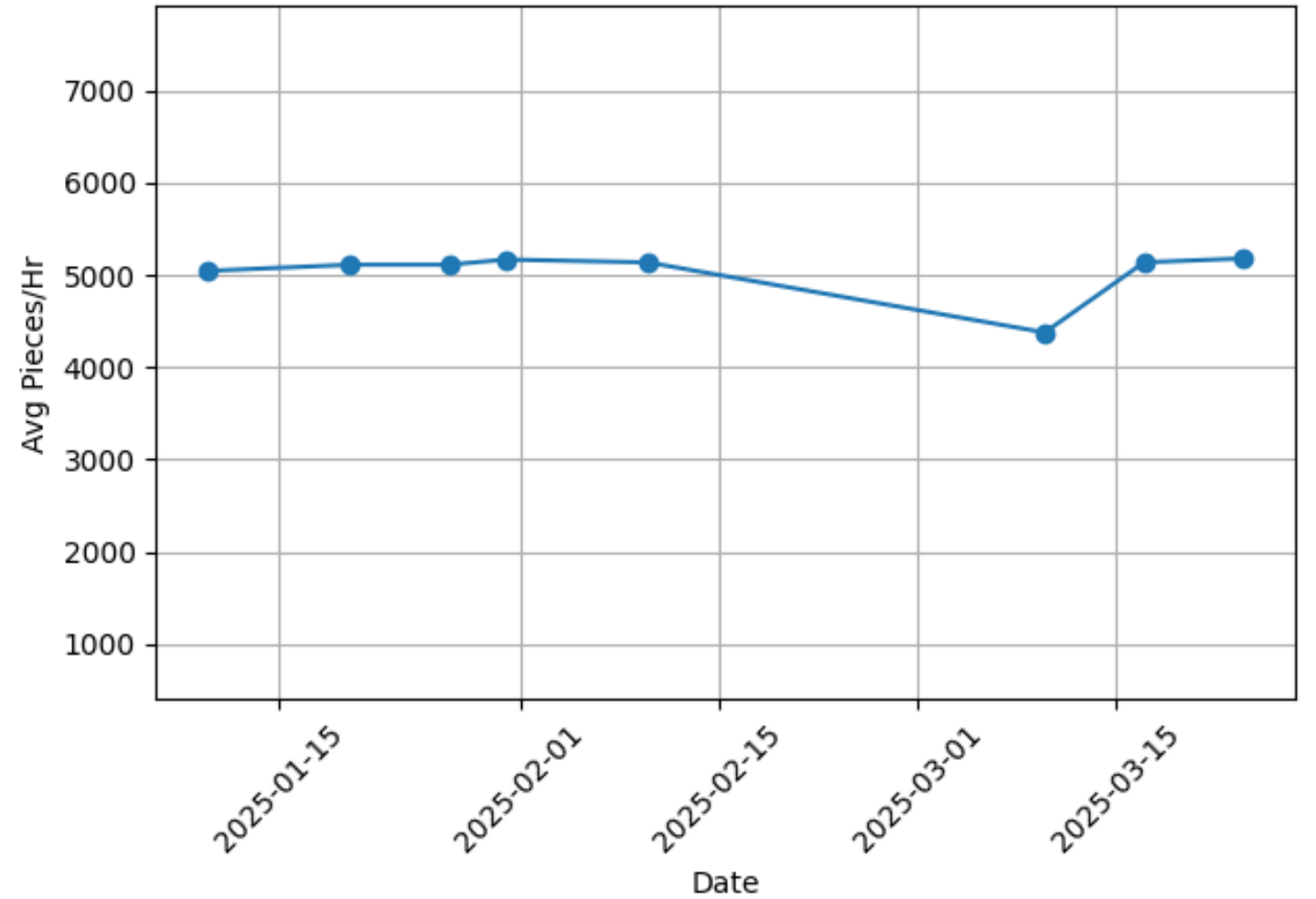


Employee: KATHERINE GRACZYK

Improvement in Avg Pieces/Hr: 134.65

Date	Avg Pieces/Hr	Avg \$/Hr	Avg Skus/Hr
2025-01-10	5044.81	30465.80	504.73
2025-01-20	5111.75	35534.38	483.00
2025-01-27	5111.75	35534.38	483.00
2025-01-31	5167.80	37060.56	483.00
2025-02-10	5136.86	36218.86	466.00
2025-03-10	4377.25	34696.20	1207.75
2025-03-17	5137.45	35305.92	491.55
2025-03-24	5179.46	35332.07	503.92

KATHERINE GRACZYK - Avg Pieces/Hr Over Time

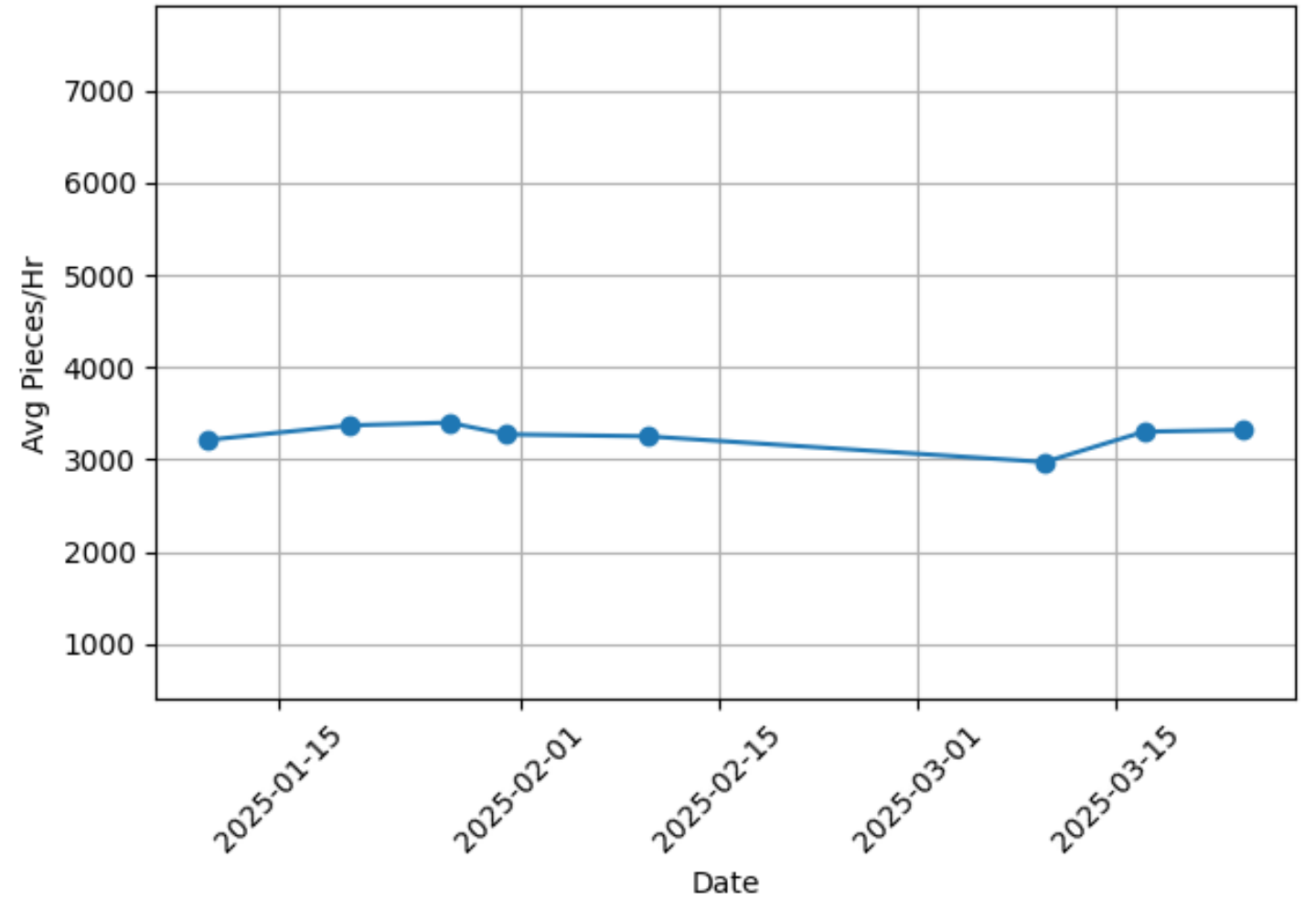


Employee: MICHAEL NEVELS

Improvement in Avg Pieces/Hr: 108.00

Date	Avg Pieces/Hr	Avg \$/Hr	Avg Skus/Hr
2025-01-10	3213.00	17467.74	352.56
2025-01-20	3370.89	19135.09	362.00
2025-01-27	3400.20	19280.33	370.50
2025-01-31	3273.64	19947.86	356.64
2025-02-10	3252.00	19787.88	361.92
2025-03-10	2973.33	19744.38	633.00
2025-03-17	3302.07	20252.25	381.40
2025-03-24	3321.00	21081.75	390.00

MICHAEL NEVELS - Avg Pieces/Hr Over Time

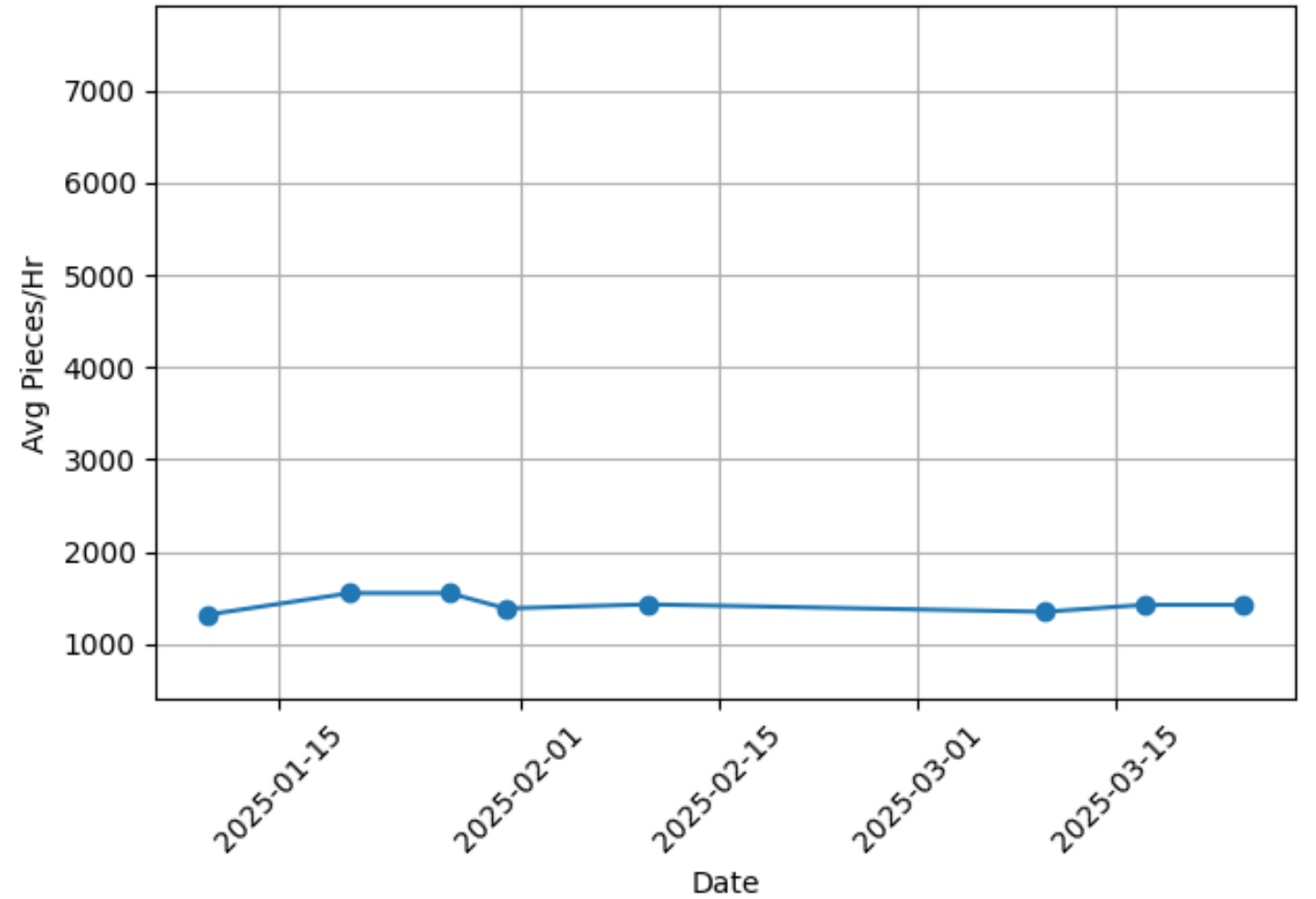


Employee: LENA XIONG

Improvement in Avg Pieces/Hr: 105.90

Date	Avg Pieces/Hr	Avg \$/Hr	Avg Skus/Hr
2025-01-10	1319.25	7162.20	136.00
2025-01-20	1552.40	7593.60	159.00
2025-01-27	1552.40	7593.60	159.00
2025-01-31	1386.27	14670.06	380.17
2025-02-10	1430.17	14192.39	333.50
2025-03-10	1349.87	18195.65	528.62
2025-03-17	1425.15	16867.51	162.88
2025-03-24	1425.15	16594.78	162.88

LENA XIONG - Avg Pieces/Hr Over Time

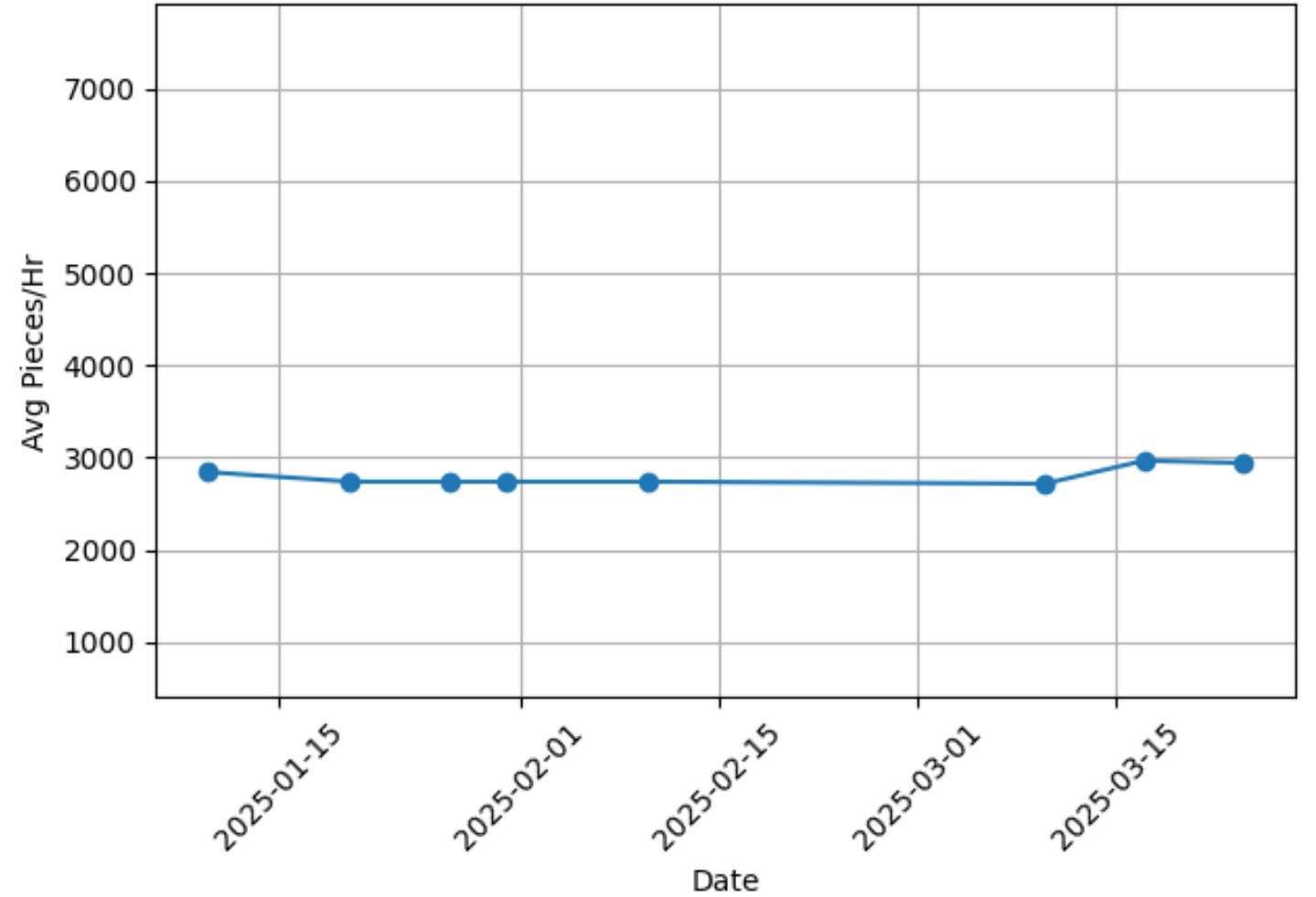


Employee: TAYLOR GORDON

Improvement in Avg Pieces/Hr: 98.88

Date	Avg Pieces/Hr	Avg \$/Hr	Avg Skus/Hr
2025-01-10	2843.67	16546.22	416.57
2025-01-20	2739.60	14444.00	312.00
2025-01-27	2739.60	14444.00	312.00
2025-01-31	2739.60	14946.09	312.00
2025-02-10	2739.60	14946.09	312.00
2025-03-10	2717.60	15610.12	315.20
2025-03-17	2967.11	17418.56	304.67
2025-03-24	2942.55	17597.43	305.18

TAYLOR GORDON - Avg Pieces/Hr Over Time

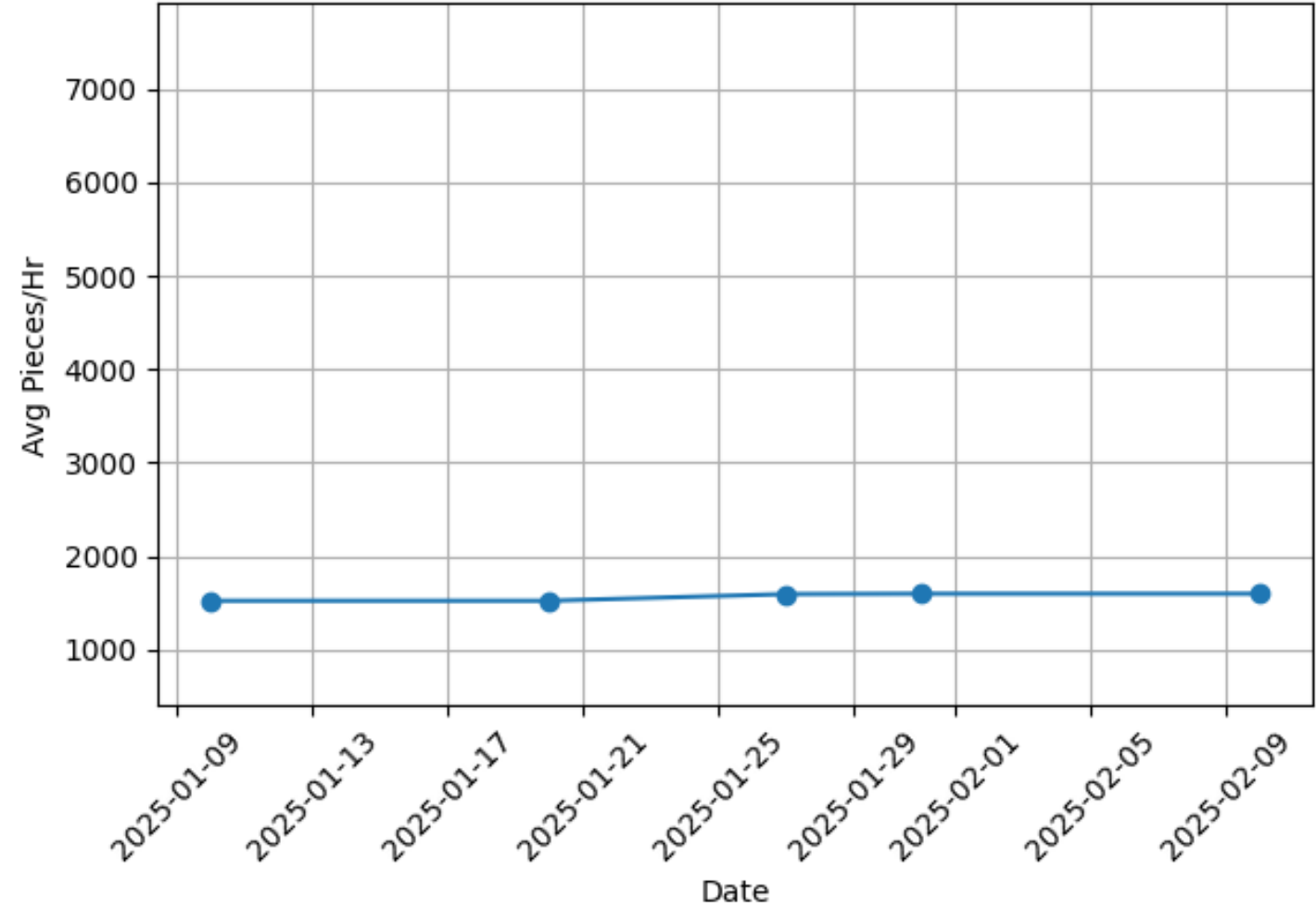


Employee: VICTOR SCHARMACH

Improvement in Avg Pieces/Hr: 75.49

Date	Avg Pieces/Hr	Avg \$/Hr	Avg Skus/Hr
2025-01-10	1523.29	8342.00	173.29
2025-01-20	1523.29	8342.00	173.29
2025-01-27	1594.88	8587.80	182.00
2025-01-31	1598.78	8371.20	185.11
2025-02-10	1598.78	8371.20	185.11

VICTOR SCHARMACH - Avg Pieces/Hr Over Time

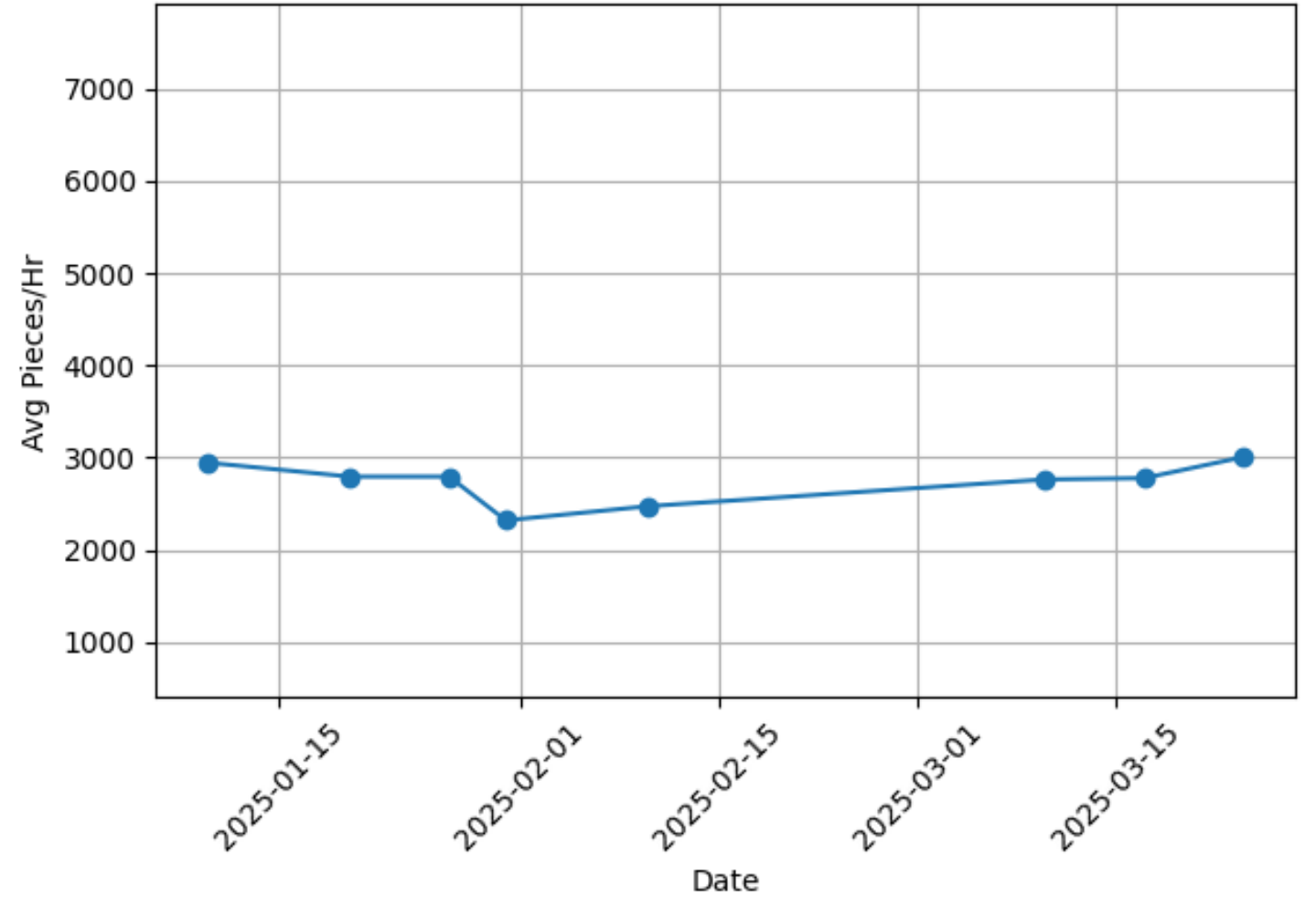


Employee: QIANA BATTON

Improvement in Avg Pieces/Hr: 61.03

Date	Avg Pieces/Hr	Avg \$/Hr	Avg Skus/Hr
2025-01-10	2945.12	16401.76	411.64
2025-01-20	2794.43	16513.00	282.86
2025-01-27	2794.43	17065.54	282.86
2025-01-31	2320.00	16132.65	285.33
2025-02-10	2473.08	16453.18	306.73
2025-03-10	2763.44	16455.07	330.62
2025-03-17	2777.67	18212.96	344.70
2025-03-24	3006.15	18861.65	355.36

QIANA BATTON - Avg Pieces/Hr Over Time

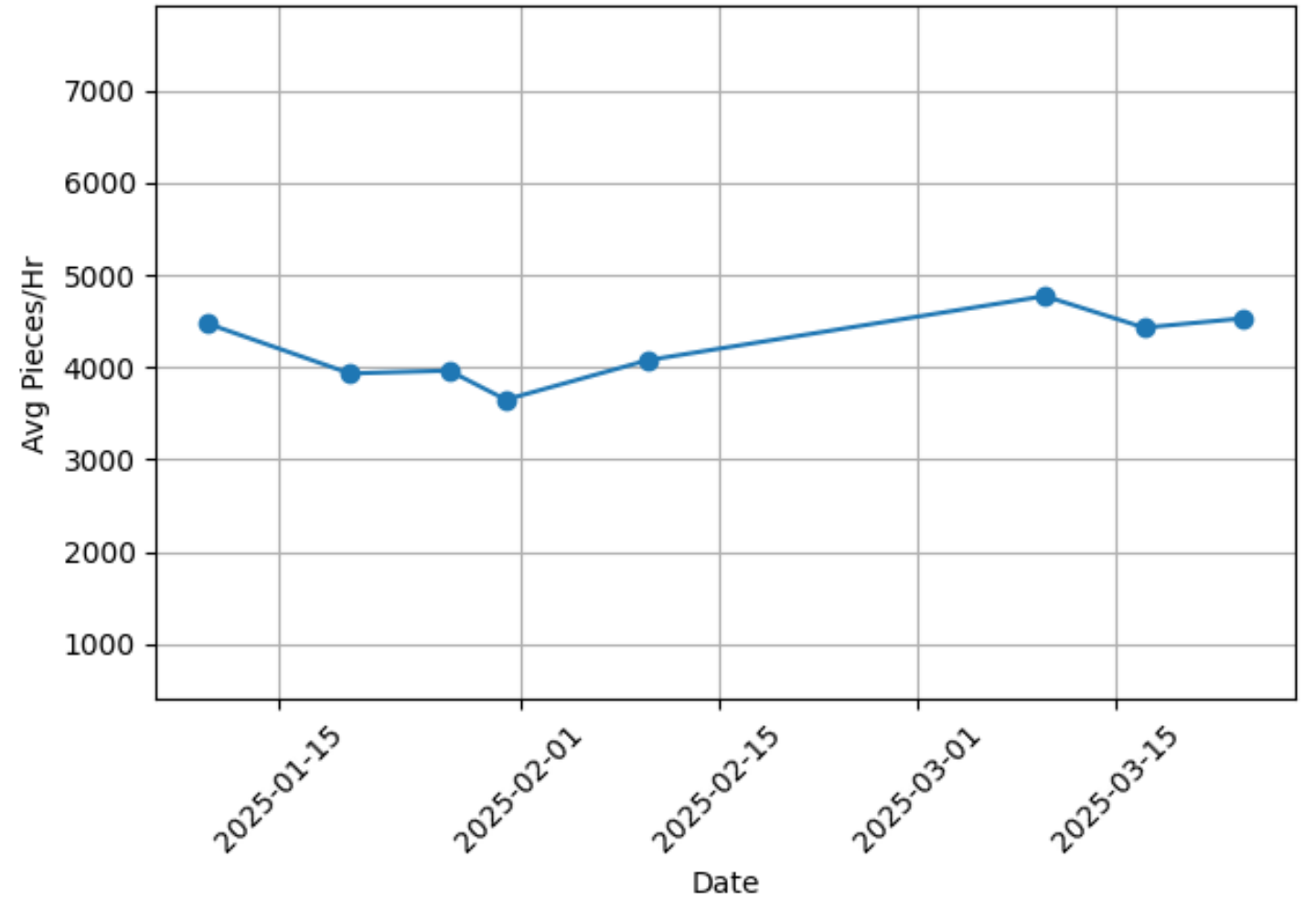


Employee: MONICA GARCIA-AVINA

Improvement in Avg Pieces/Hr: 58.29

Date	Avg Pieces/Hr	Avg \$/Hr	Avg Skus/Hr
2025-01-10	4472.06	26426.55	528.94
2025-01-20	3933.29	20997.82	502.29
2025-01-27	3963.89	21836.08	503.78
2025-01-31	3649.15	21191.08	645.46
2025-02-10	4076.53	22082.48	624.41
2025-03-10	4771.62	22801.07	513.81
2025-03-17	4430.00	24092.05	498.35
2025-03-24	4530.35	25399.24	509.69

MONICA GARCIA-AVINA - Avg Pieces/Hr Over Time

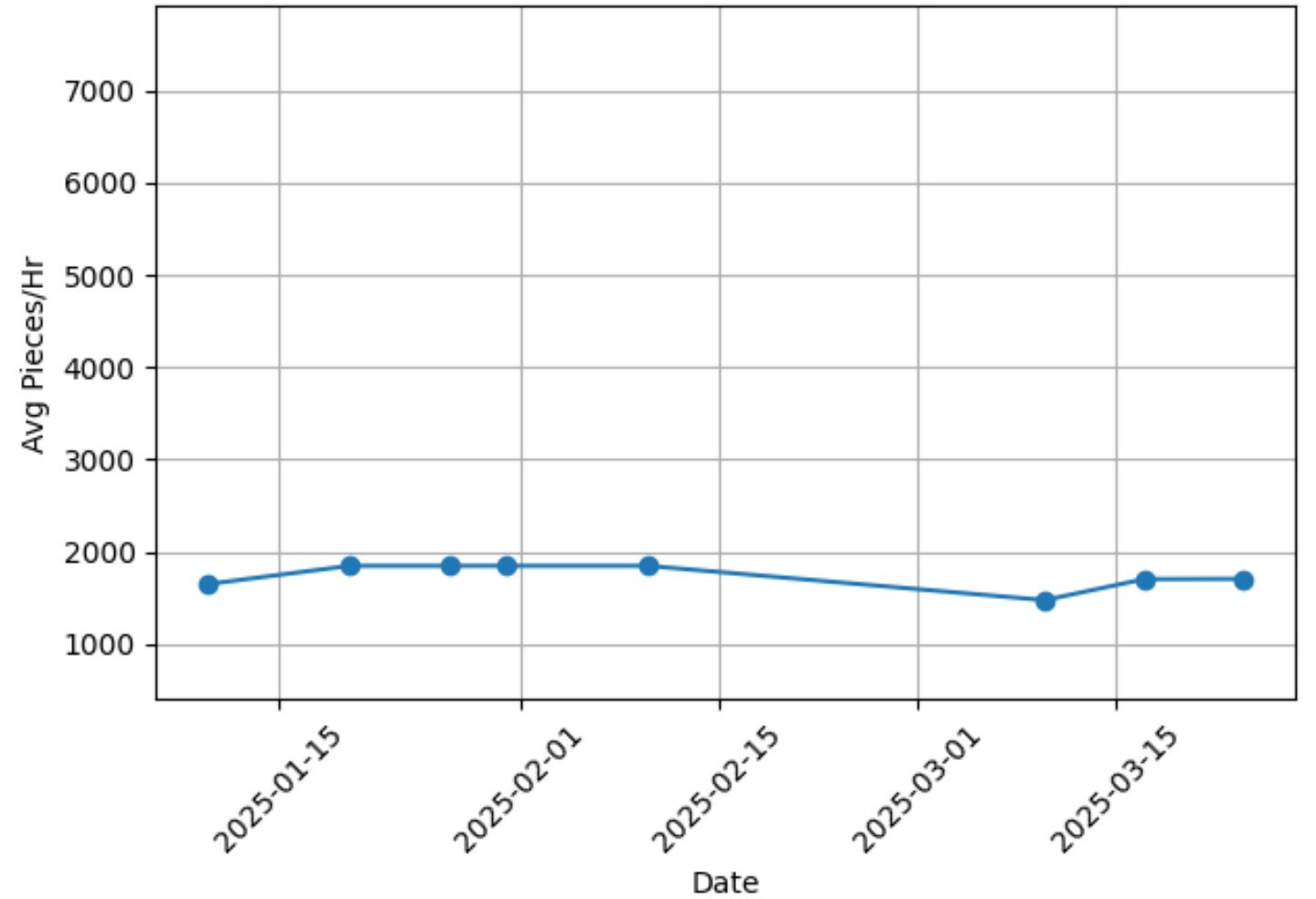


Employee: ELIJAH EVANS

Improvement in Avg Pieces/Hr: 55.89

Date	Avg Pieces/Hr	Avg \$/Hr	Avg Skus/Hr
2025-01-10	1650.55	8633.56	256.10
2025-01-20	1848.20	8487.88	187.20
2025-01-27	1848.20	8487.88	187.20
2025-01-31	1848.20	9389.64	187.20
2025-02-10	1848.20	9389.64	187.20
2025-03-10	1476.20	11251.86	419.20
2025-03-17	1703.43	11787.45	193.43
2025-03-24	1706.44	11181.36	192.44

ELIJAH EVANS - Avg Pieces/Hr Over Time

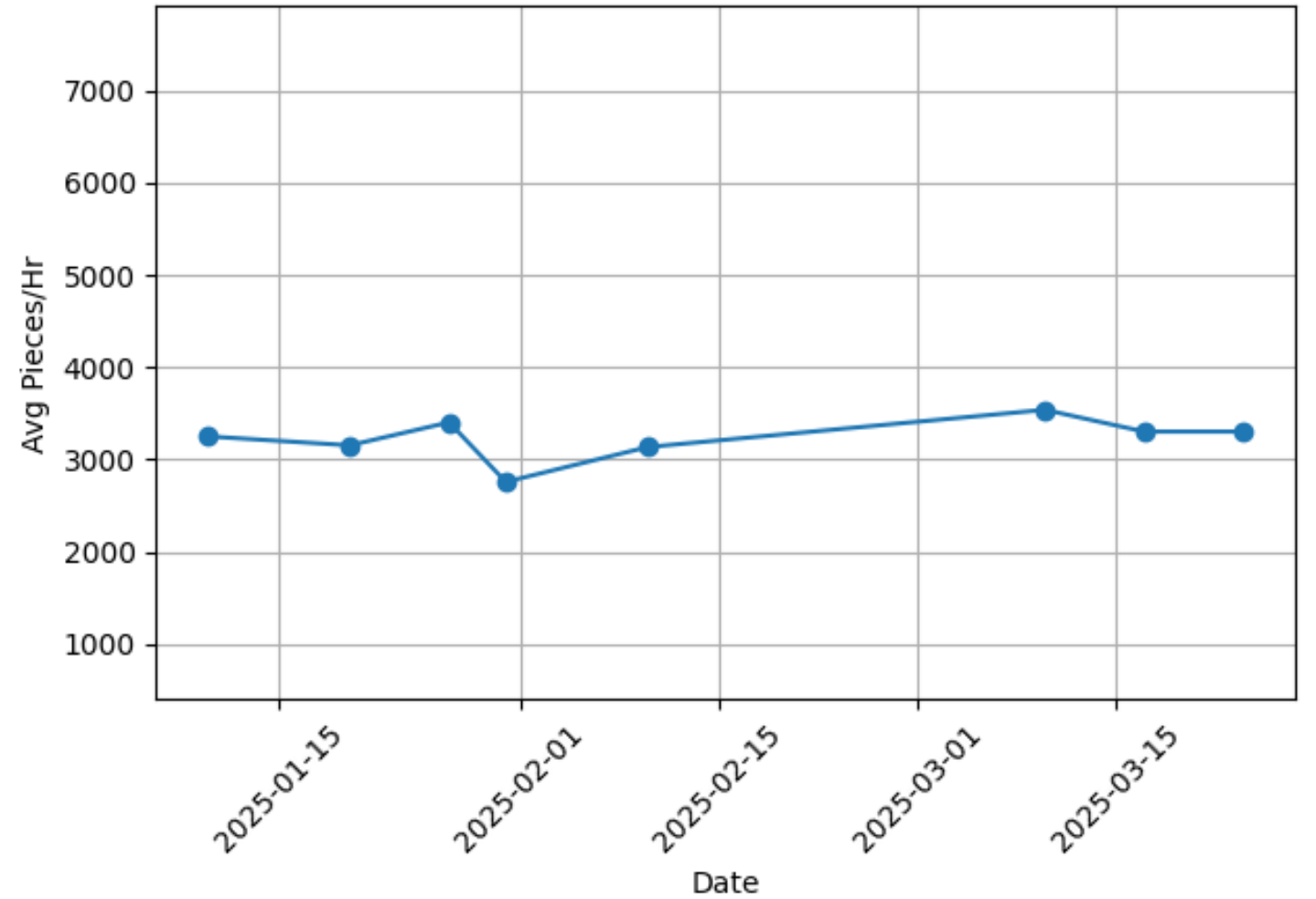


Employee: JERRY STASTNY

Improvement in Avg Pieces/Hr: 52.00

Date	Avg Pieces/Hr	Avg \$/Hr	Avg Skus/Hr
2025-01-10	3251.00	18069.00	391.60
2025-01-20	3154.00	16614.00	340.50
2025-01-27	3403.33	19081.67	365.67
2025-01-31	2757.75	25117.50	365.67
2025-02-10	3135.43	24768.82	408.67
2025-03-10	3539.20	22627.75	430.00
2025-03-17	3303.00	22314.00	387.00
2025-03-24	3303.00	23492.41	387.00

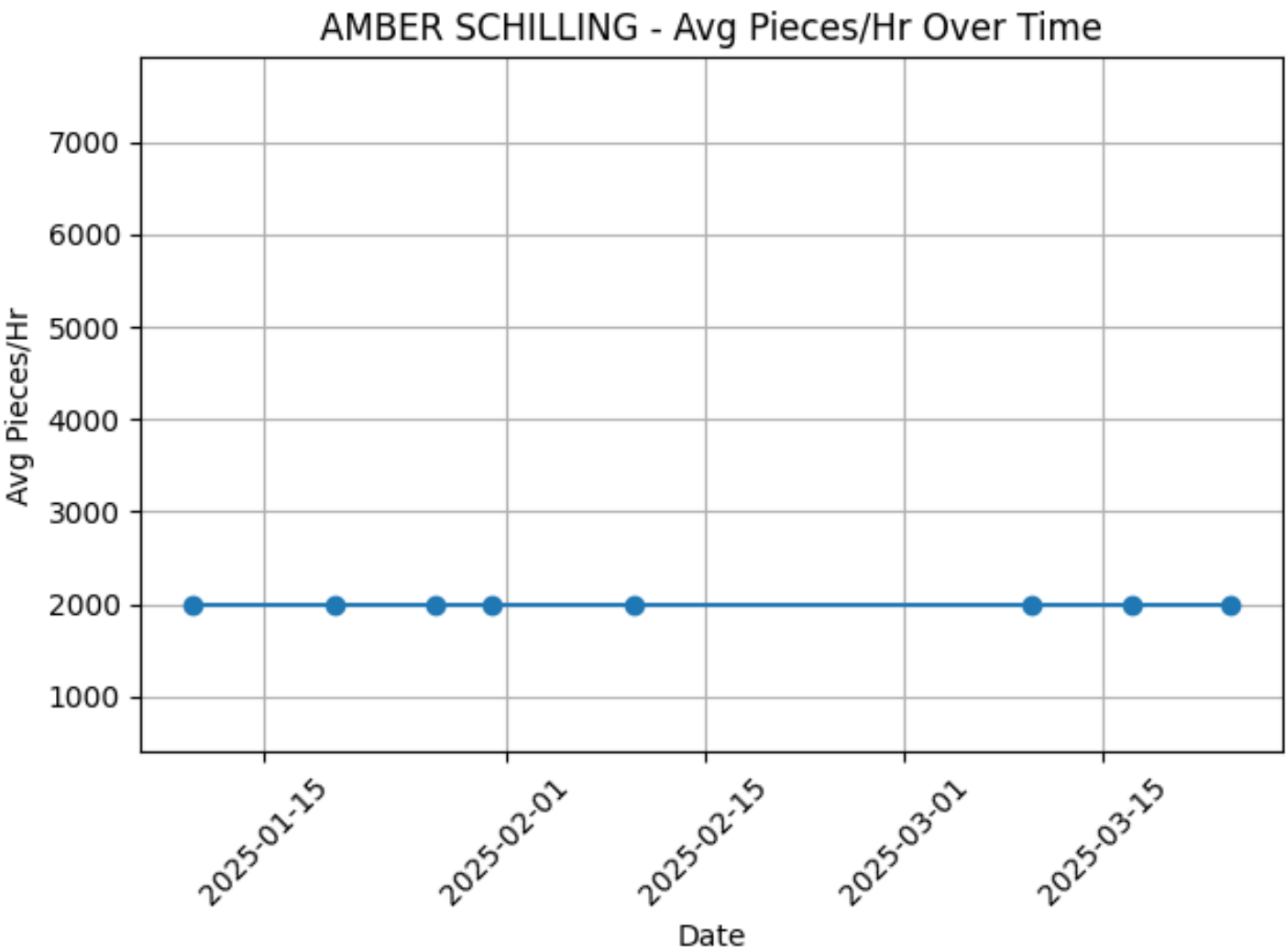
JERRY STASTNY - Avg Pieces/Hr Over Time



Employee: AMBER SCHILLING

Improvement in Avg Pieces/Hr: 0.00

Date	Avg Pieces/Hr	Avg \$/Hr	Avg Skus/Hr
2025-01-10	2002.50	9728.00	230.00
2025-01-20	2002.50	9728.00	230.00
2025-01-27	2002.50	9728.00	230.00
2025-01-31	2002.50	12420.86	230.00
2025-02-10	2002.50	12420.86	230.00
2025-03-10	2002.50	12420.86	230.00
2025-03-17	2002.50	12420.86	230.00
2025-03-24	2002.50	12420.86	230.00

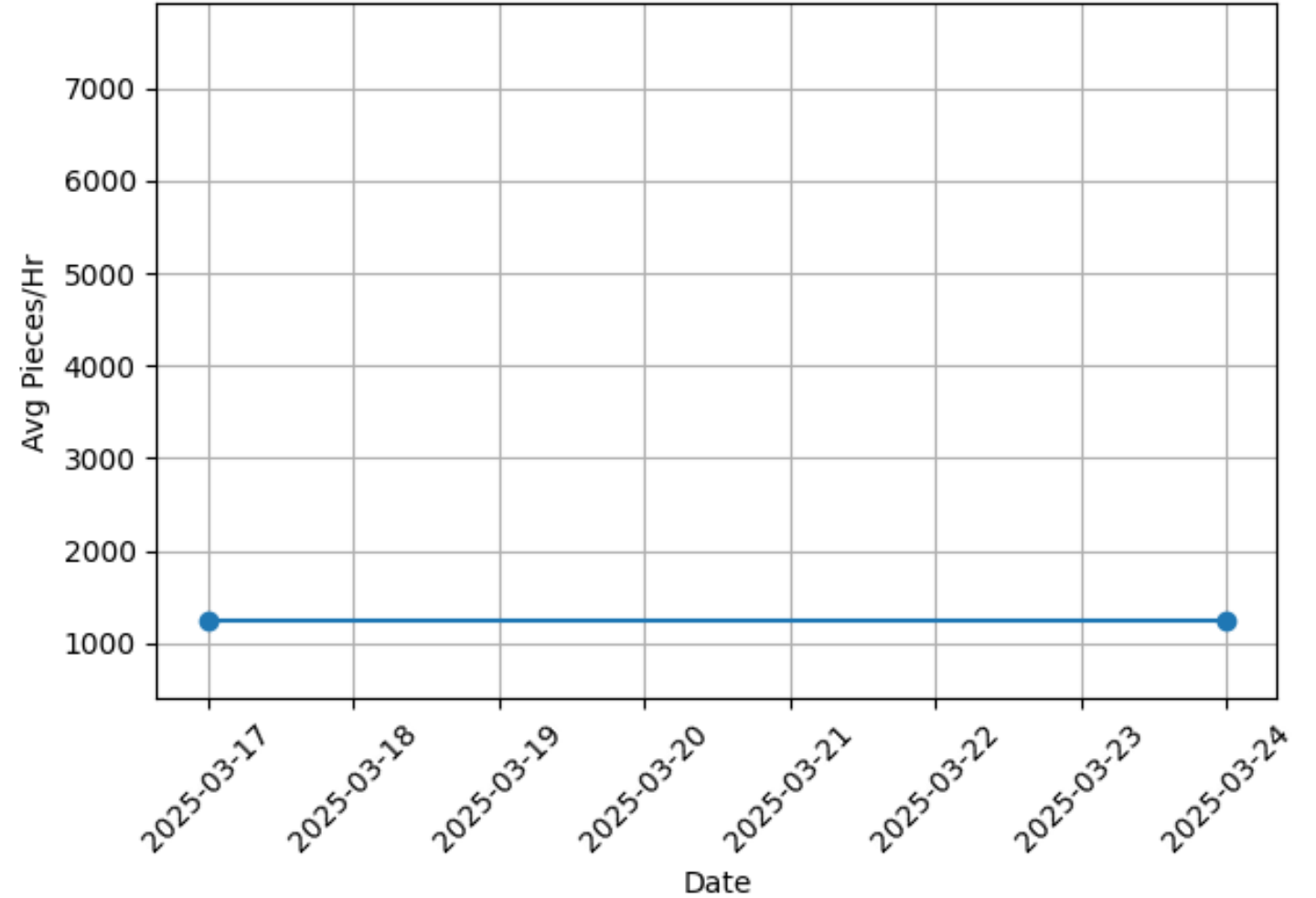


Employee: TINA EVANS

Improvement in Avg Pieces/Hr: 0.00

Date	Avg Pieces/Hr	Avg \$/Hr	Avg Skus/Hr
2025-03-17	1238.00	6211.00	N/A
2025-03-24	1238.00	6211.00	N/A

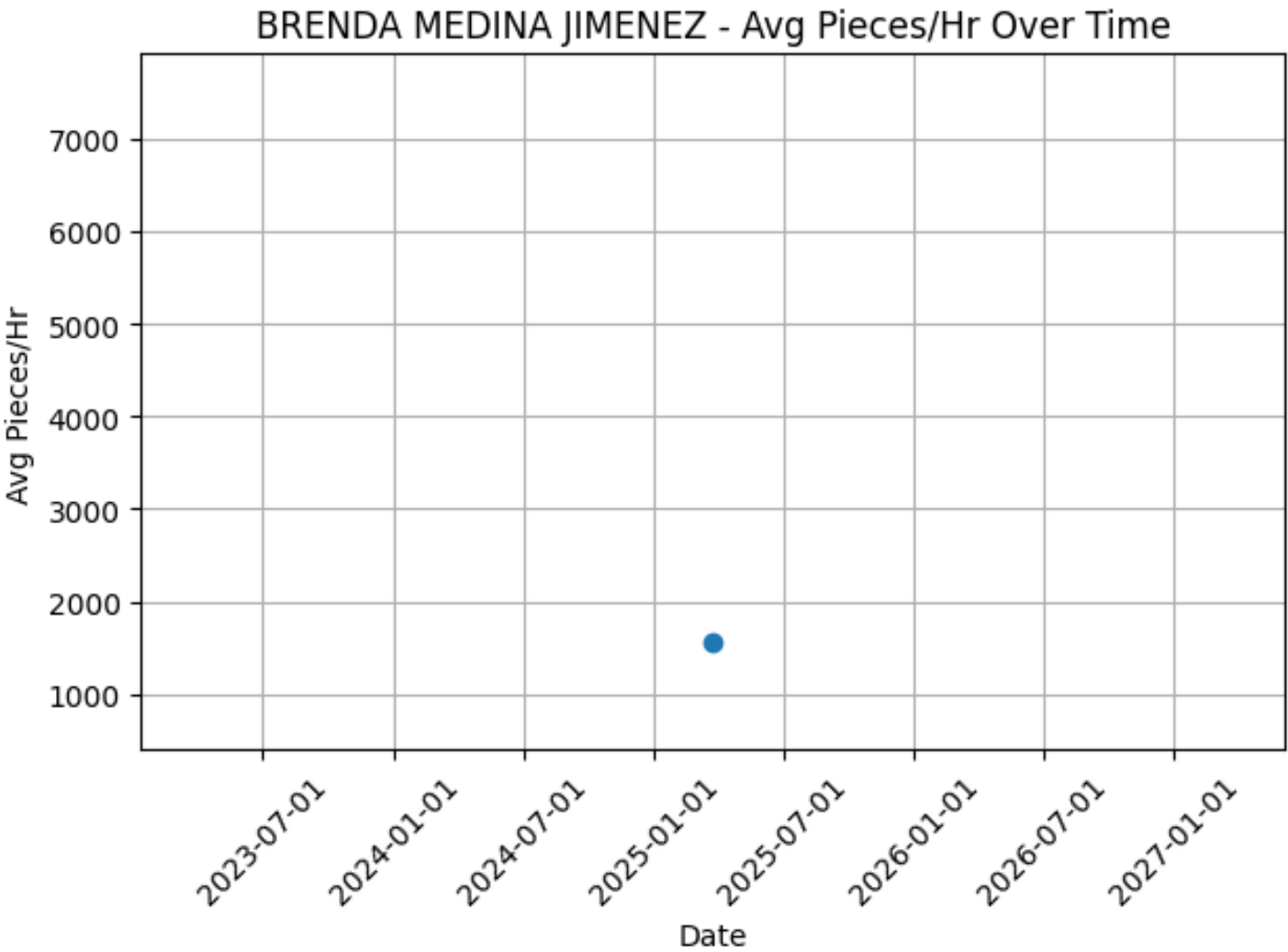
TINA EVANS - Avg Pieces/Hr Over Time



Employee: BRENDA MEDINA JIMENEZ

Improvement in Avg Pieces/Hr: 0.00

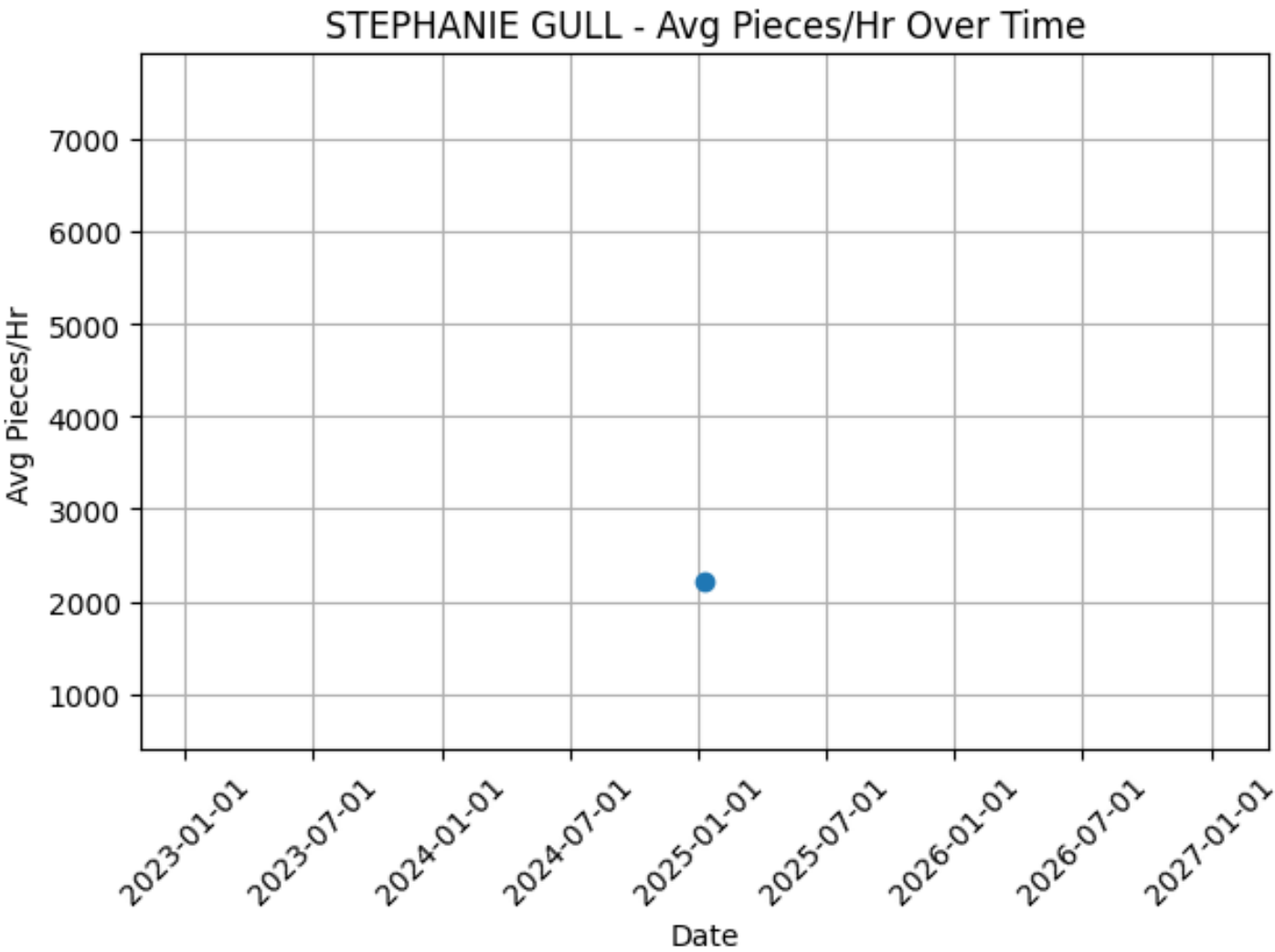
Date	Avg Pieces/Hr	Avg \$/Hr	Avg Skus/Hr
2025-03-24	1558.33	11396.67	220.67



Employee: STEPHANIE GULL

Improvement in Avg Pieces/Hr: 0.00

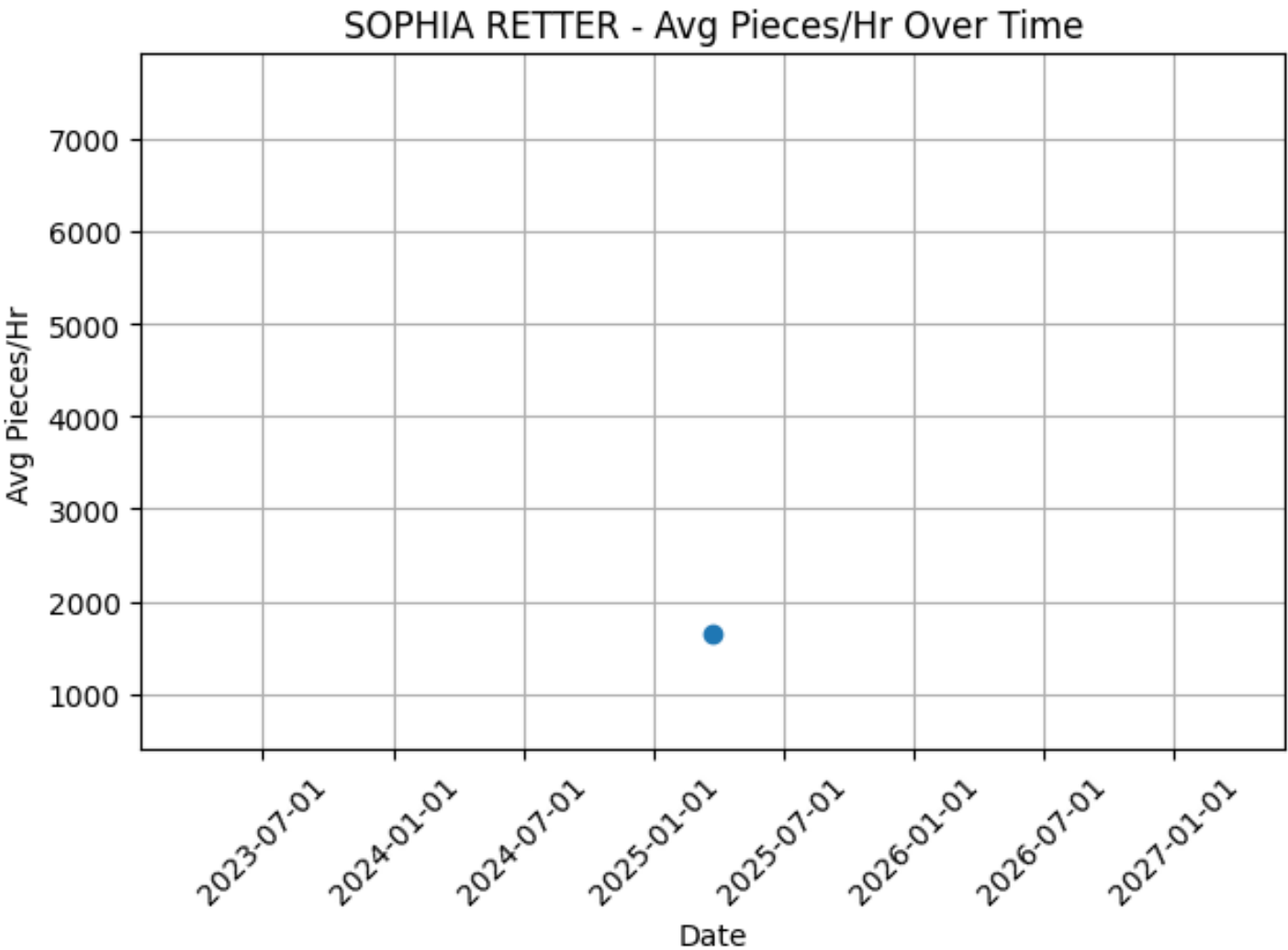
Date	Avg Pieces/Hr	Avg \$/Hr	Avg Skus/Hr
2025-01-10	2205.48	14046.47	239.15



Employee: SOPHIA RETTER

Improvement in Avg Pieces/Hr: 0.00

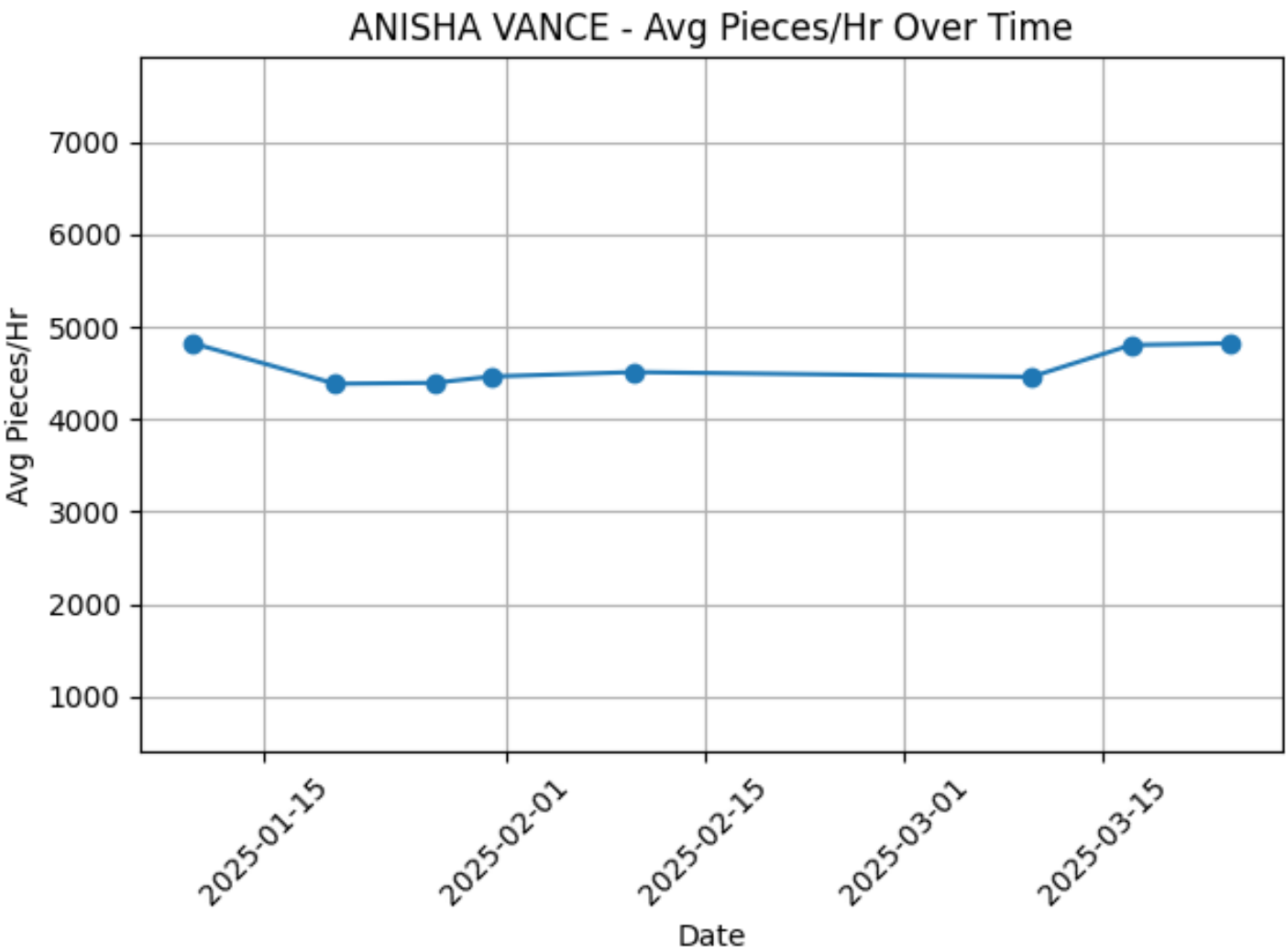
Date	Avg Pieces/Hr	Avg \$/Hr	Avg Skus/Hr
2025-03-24	1651.00	9877.00	226.00



Employee: ANISHA VANCE

Improvement in Avg Pieces/Hr: -0.48

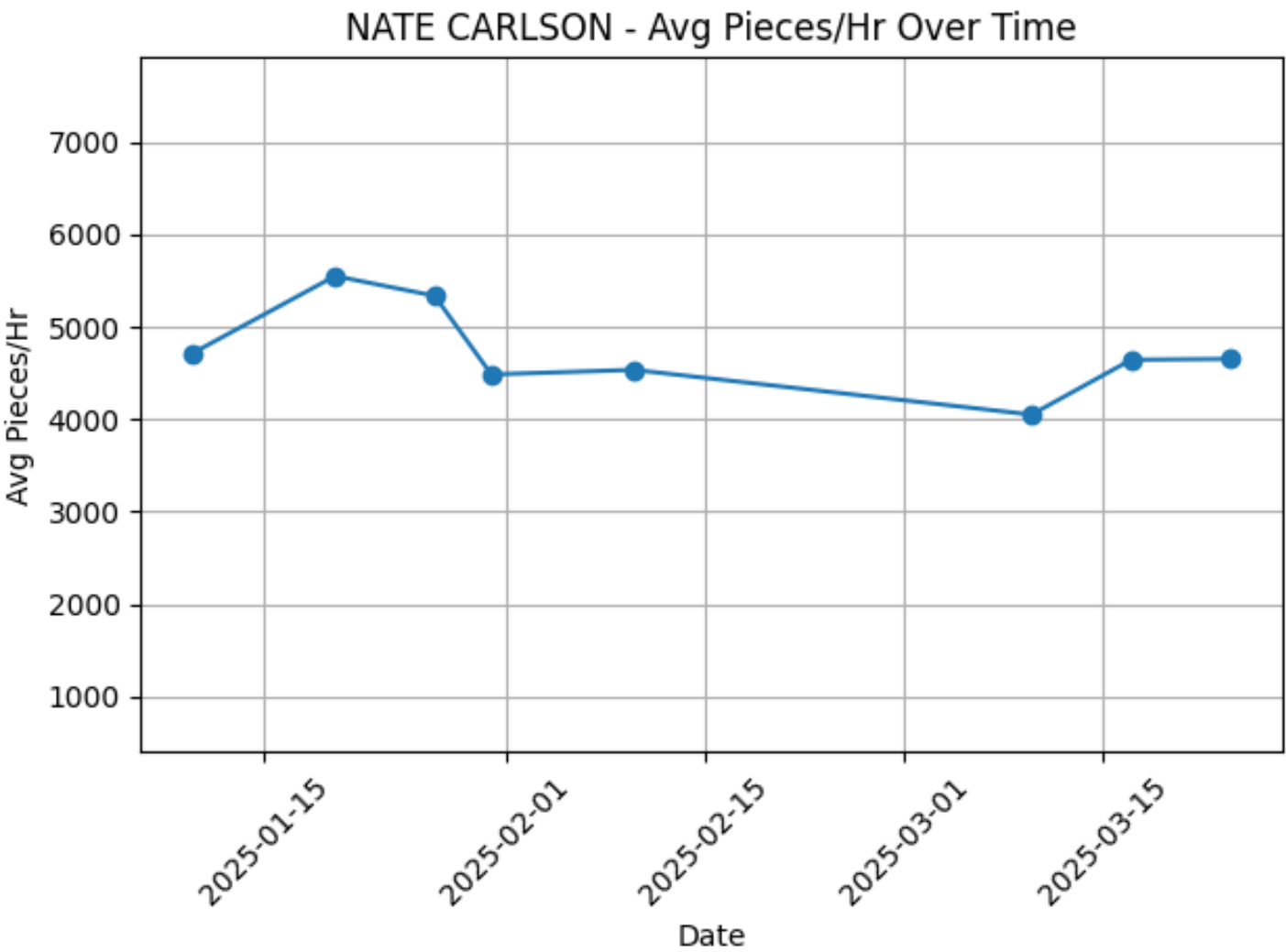
Date	Avg Pieces/Hr	Avg \$/Hr	Avg Skus/Hr
2025-01-10	4822.33	23942.66	594.12
2025-01-20	4384.57	22226.22	463.86
2025-01-27	4394.33	22470.71	473.00
2025-01-31	4462.94	22948.85	474.75
2025-02-10	4510.21	23214.87	479.68
2025-03-10	4459.29	26712.18	840.14
2025-03-17	4803.29	26705.31	507.18
2025-03-24	4821.85	26599.81	512.25



Employee: NATE CARLSON

Improvement in Avg Pieces/Hr: -63.13

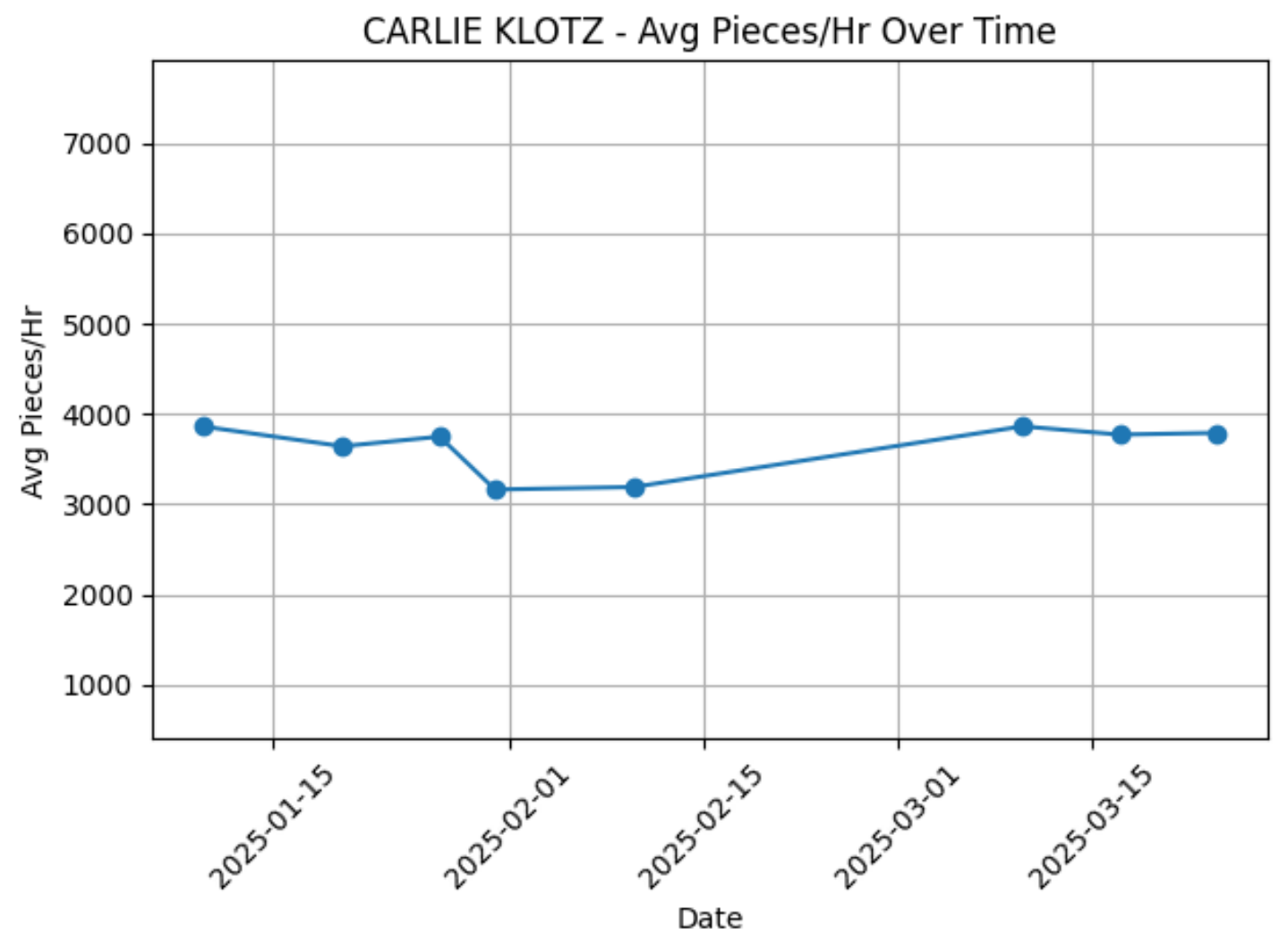
Date	Avg Pieces/Hr	Avg \$/Hr	Avg Skus/Hr
2025-01-10	4716.13	25622.95	558.87
2025-01-20	5549.75	28758.22	411.62
2025-01-27	5335.89	27580.82	398.44
2025-01-31	4484.83	23223.12	402.70
2025-02-10	4535.00	23528.18	410.82
2025-03-10	4050.57	23371.30	417.17
2025-03-17	4643.25	26616.06	457.00
2025-03-24	4653.00	26122.06	456.33



Employee: CARLIE KLOTZ

Improvement in Avg Pieces/Hr: -70.15

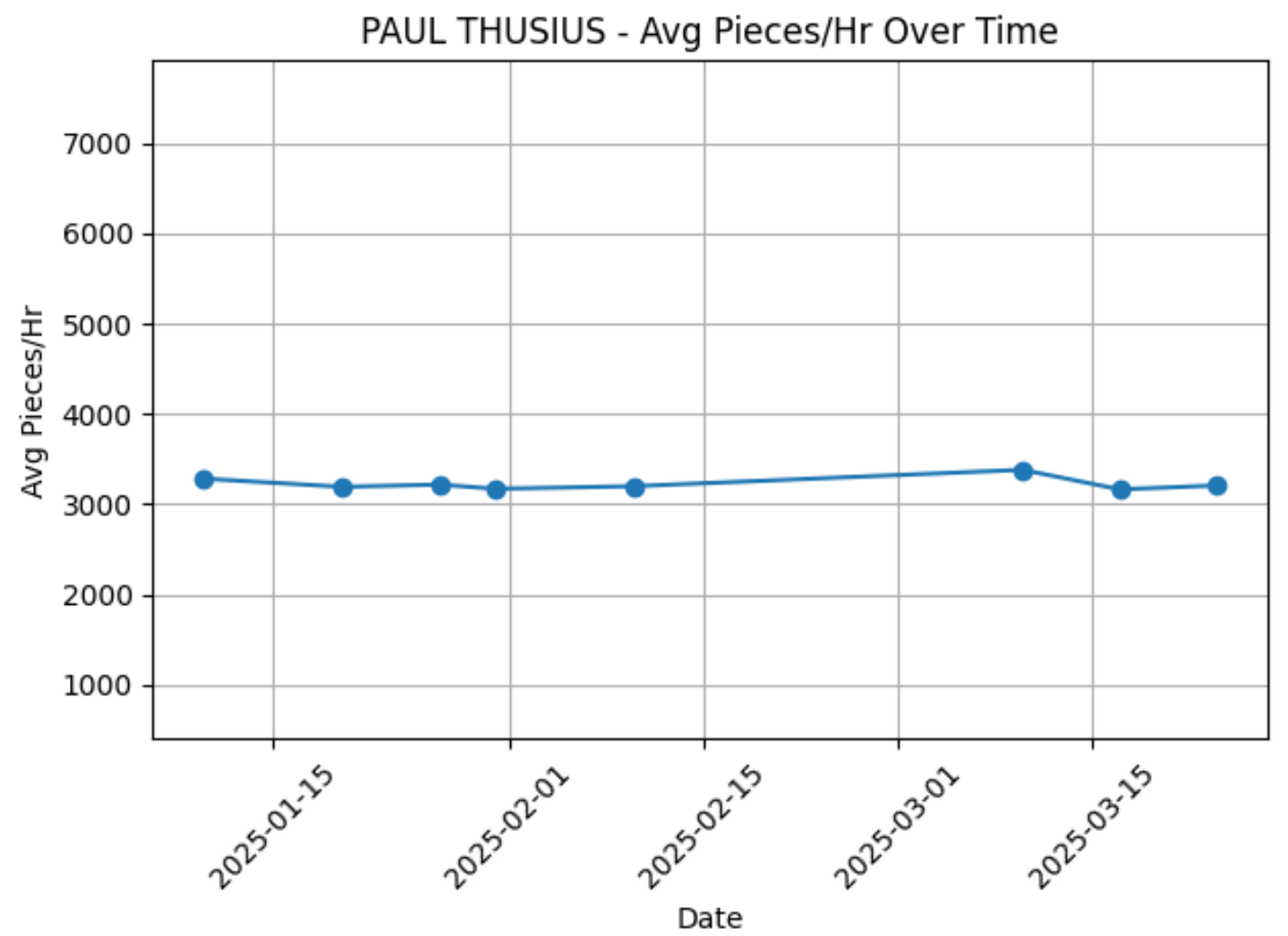
Date	Avg Pieces/Hr	Avg \$/Hr	Avg Skus/Hr
2025-01-10	3860.53	21457.03	437.58
2025-01-20	3642.00	20147.82	449.00
2025-01-27	3748.82	21475.18	473.09
2025-01-31	3162.76	20548.68	682.29
2025-02-10	3190.63	20257.03	656.53
2025-03-10	3863.00	18835.79	470.82
2025-03-17	3771.26	19310.90	447.78
2025-03-24	3790.38	19194.27	444.88



Employee: PAUL THUSIUS

Improvement in Avg Pieces/Hr: -75.88

Date	Avg Pieces/Hr	Avg \$/Hr	Avg Skus/Hr
2025-01-10	3283.56	18212.97	360.90
2025-01-20	3192.33	18087.82	361.00
2025-01-27	3218.10	18857.06	352.70
2025-01-31	3170.83	18647.70	345.67
2025-02-10	3199.67	18555.32	353.40
2025-03-10	3381.19	18653.39	527.00
2025-03-17	3164.59	18812.91	332.59
2025-03-24	3207.68	19040.86	333.24

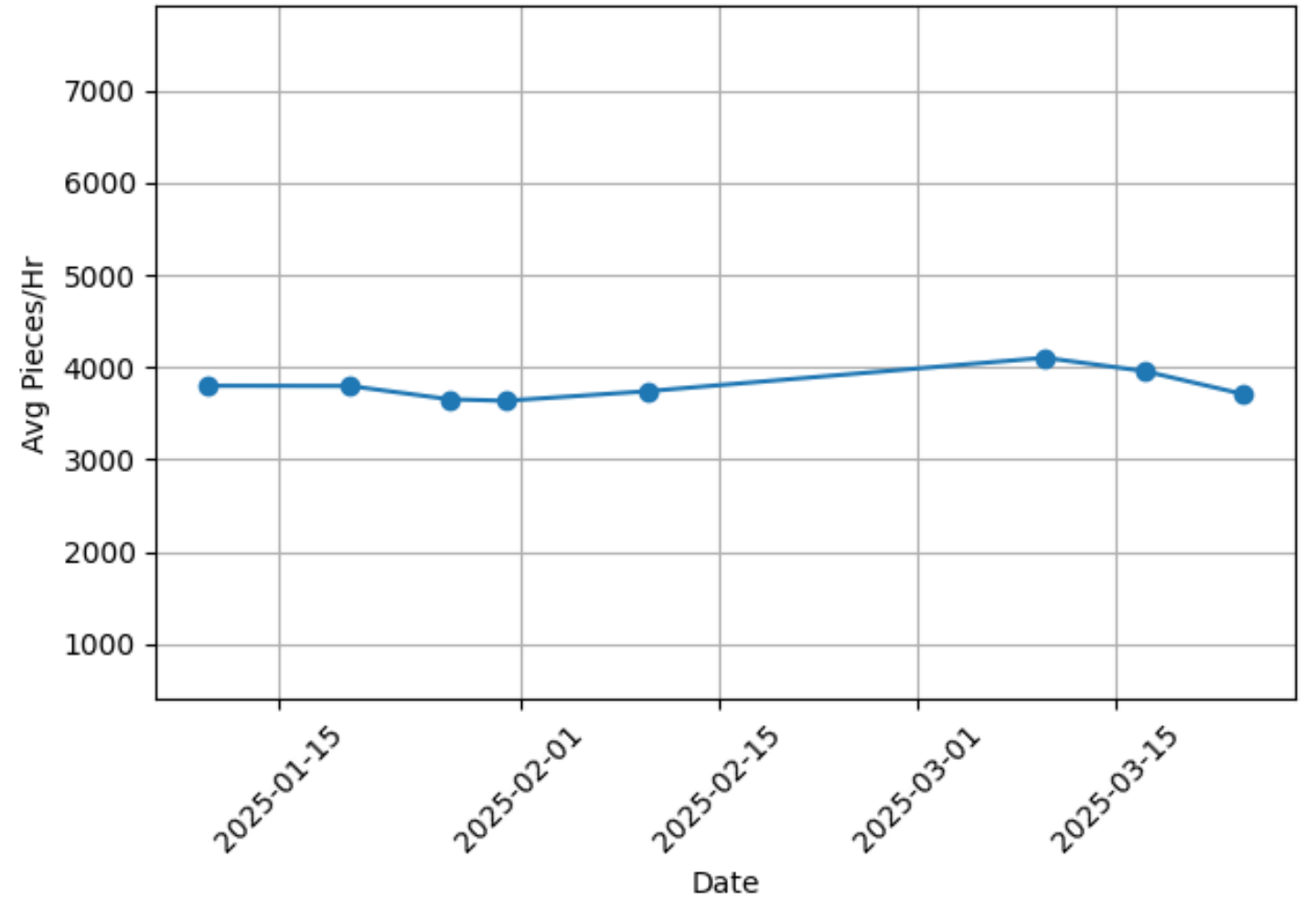


Employee: SONIA TU

Improvement in Avg Pieces/Hr: -91.17

Date	Avg Pieces/Hr	Avg \$/Hr	Avg Skus/Hr
2025-01-10	3799.80	20513.02	522.72
2025-01-20	3797.78	18197.07	421.89
2025-01-27	3653.58	18347.00	408.58
2025-01-31	3636.88	18601.84	405.31
2025-02-10	3740.90	19399.89	417.25
2025-03-10	4103.39	21686.17	454.89
2025-03-17	3959.44	22179.18	445.80
2025-03-24	3708.63	22594.47	429.87

SONIA TU - Avg Pieces/Hr Over Time

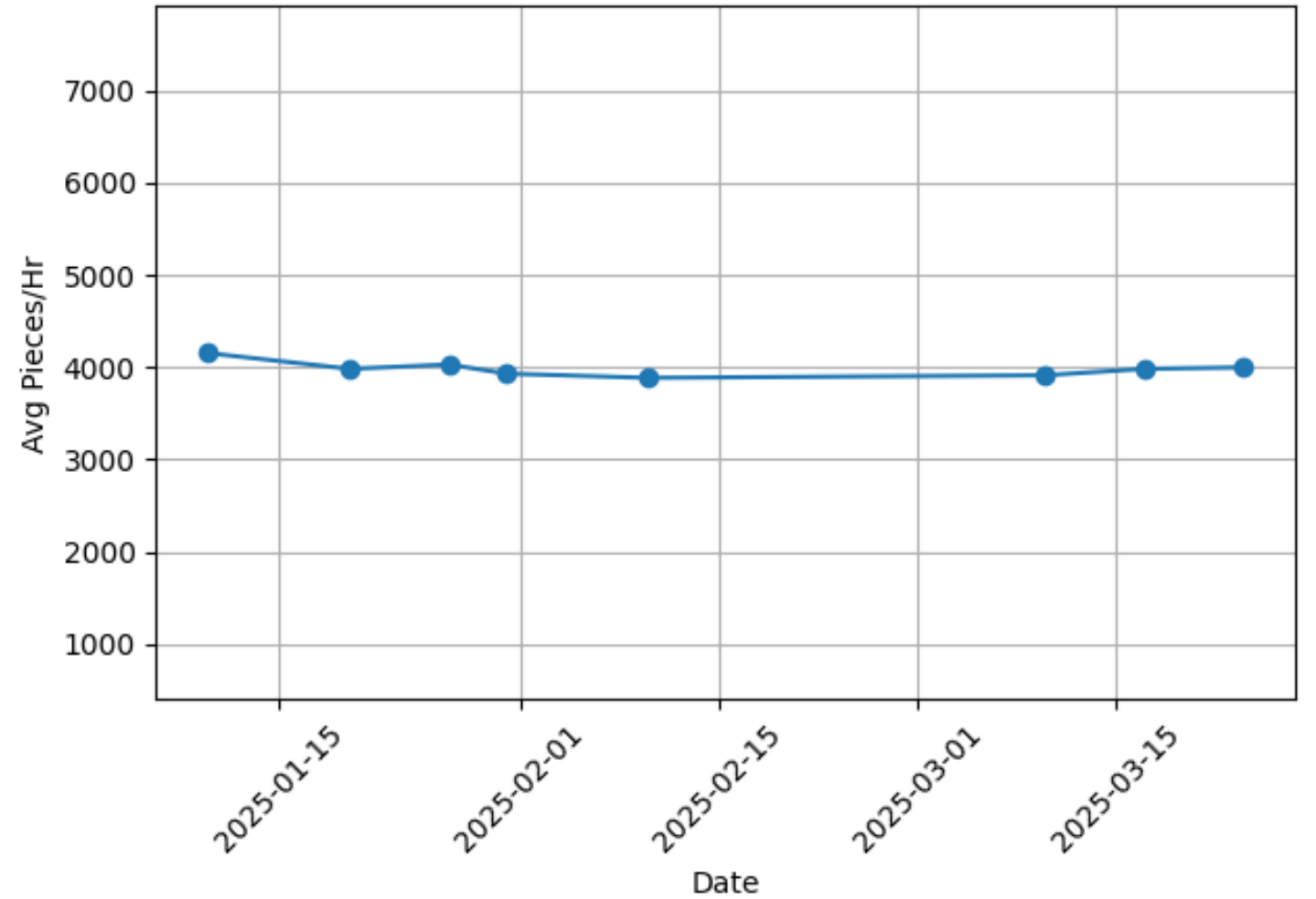


Employee: EVA MURILLO-RICO

Improvement in Avg Pieces/Hr: -154.36

Date	Avg Pieces/Hr	Avg \$/Hr	Avg Skus/Hr
2025-01-10	4153.17	22678.03	496.09
2025-01-20	3983.00	18621.89	378.22
2025-01-27	4030.18	19731.80	400.73
2025-01-31	3931.50	19156.58	407.58
2025-02-10	3885.69	19158.32	403.54
2025-03-10	3913.27	22732.76	782.73
2025-03-17	3982.57	22966.04	411.77
2025-03-24	3998.81	22766.48	410.33

EVA MURILLO-RICO - Avg Pieces/Hr Over Time

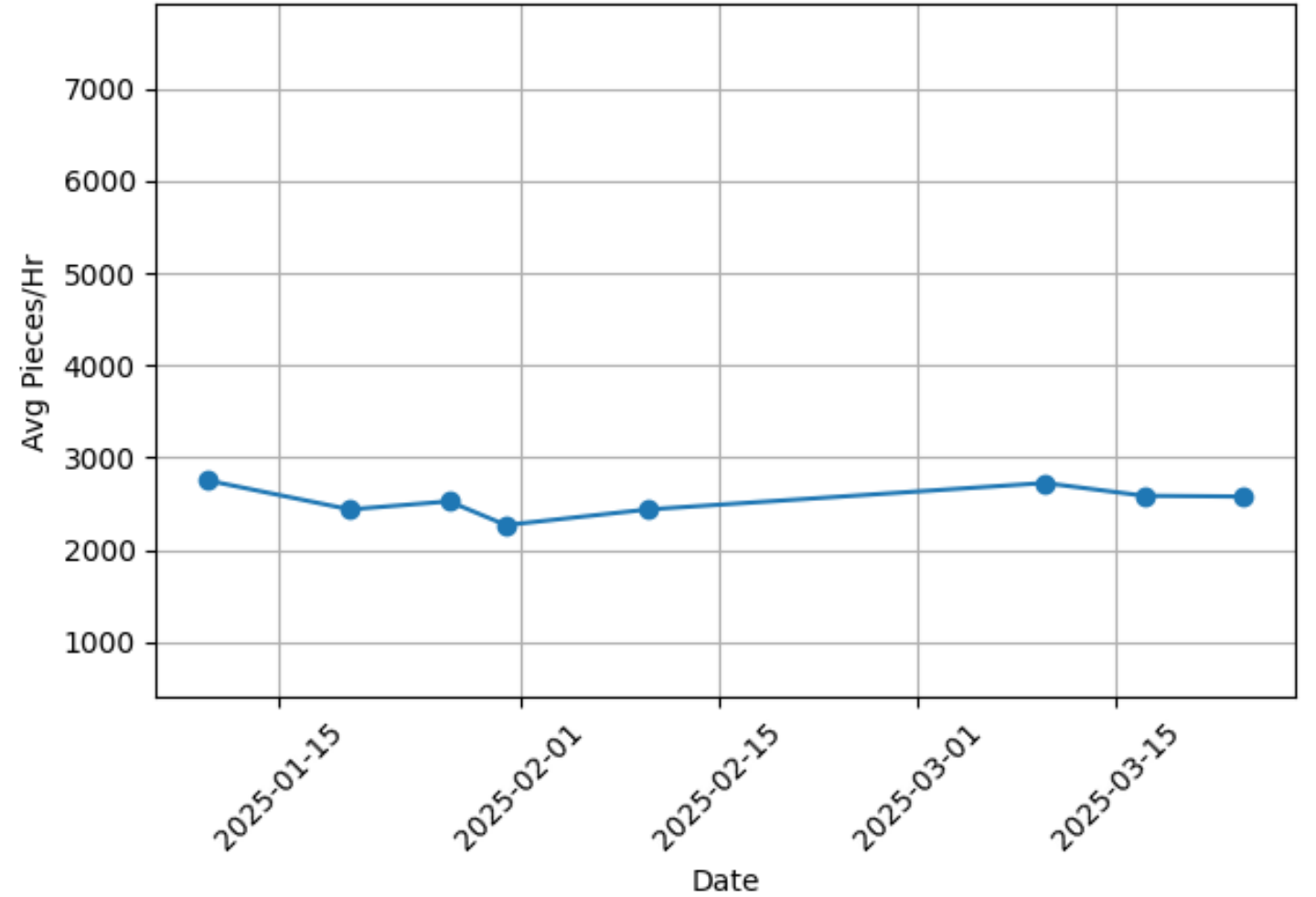


Employee: LORI NUSSBAUM

Improvement in Avg Pieces/Hr: -173.25

Date	Avg Pieces/Hr	Avg \$/Hr	Avg Skus/Hr
2025-01-10	2751.57	19022.29	299.30
2025-01-20	2438.43	14986.25	257.29
2025-01-27	2526.00	14948.23	257.62
2025-01-31	2269.10	15333.09	233.00
2025-02-10	2438.00	15399.04	246.33
2025-03-10	2725.21	16783.96	294.21
2025-03-17	2586.50	17271.73	279.50
2025-03-24	2578.32	17760.76	277.74

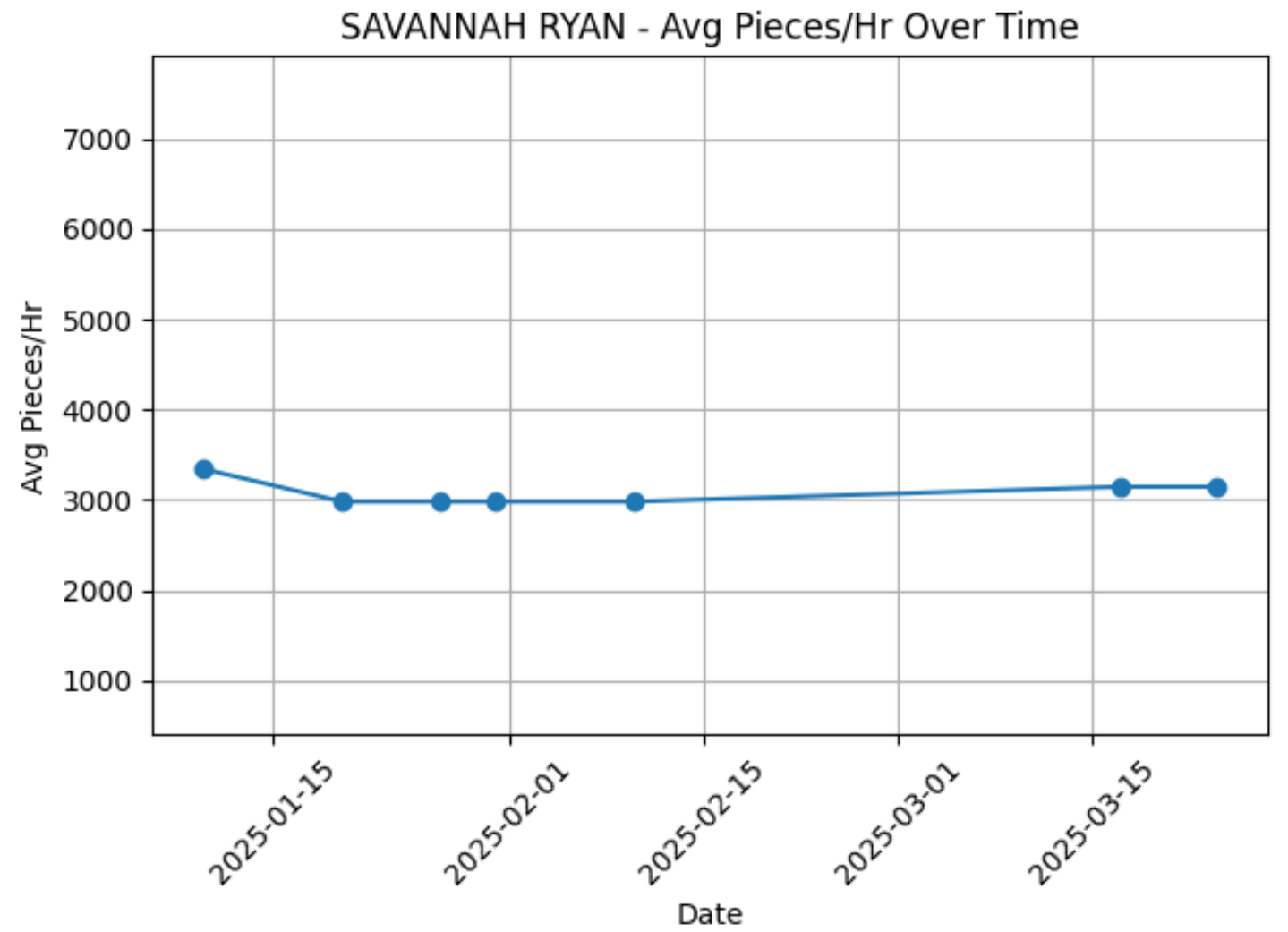
LORI NUSSBAUM - Avg Pieces/Hr Over Time



Employee: SAVANNAH RYAN

Improvement in Avg Pieces/Hr: -196.25

Date	Avg Pieces/Hr	Avg \$/Hr	Avg Skus/Hr
2025-01-10	3343.25	20241.40	457.75
2025-01-20	2982.00	16905.50	463.00
2025-01-27	2982.00	16905.50	463.00
2025-01-31	2982.00	16905.50	463.00
2025-02-10	2982.00	16905.50	463.00
2025-03-17	3147.00	14990.00	322.00
2025-03-24	3147.00	14990.00	322.00

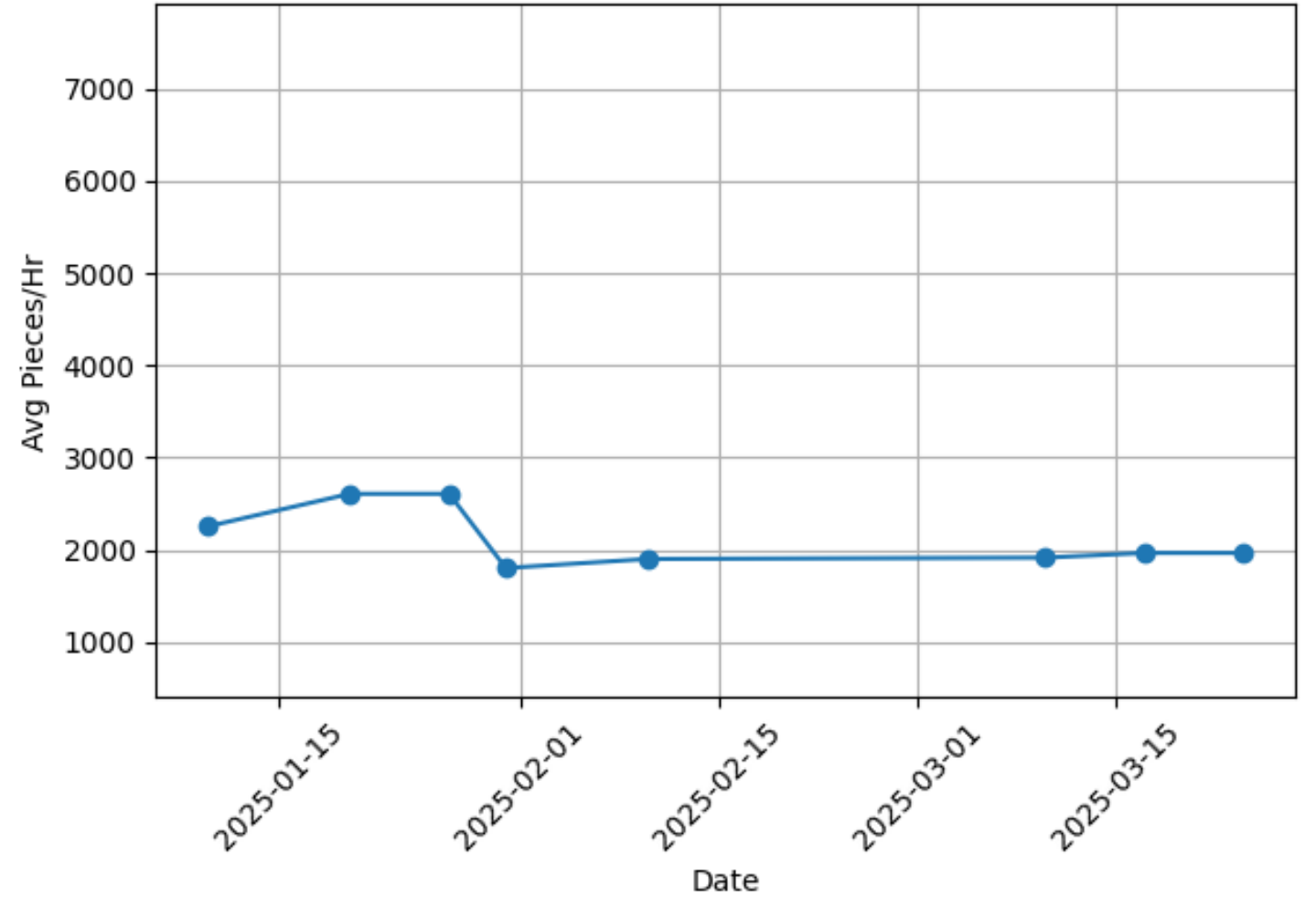


Employee: KIRSTEN ENGEL

Improvement in Avg Pieces/Hr: -288.16

Date	Avg Pieces/Hr	Avg \$/Hr	Avg Skus/Hr
2025-01-10	2255.00	13697.50	272.50
2025-01-20	2607.67	16151.33	300.00
2025-01-27	2607.67	16151.33	300.00
2025-01-31	1803.12	16977.95	563.36
2025-02-10	1901.51	16707.66	491.00
2025-03-10	1915.66	19155.83	516.00
2025-03-17	1966.84	18402.73	275.67
2025-03-24	1966.84	18661.43	275.67

KIRSTEN ENGEL - Avg Pieces/Hr Over Time

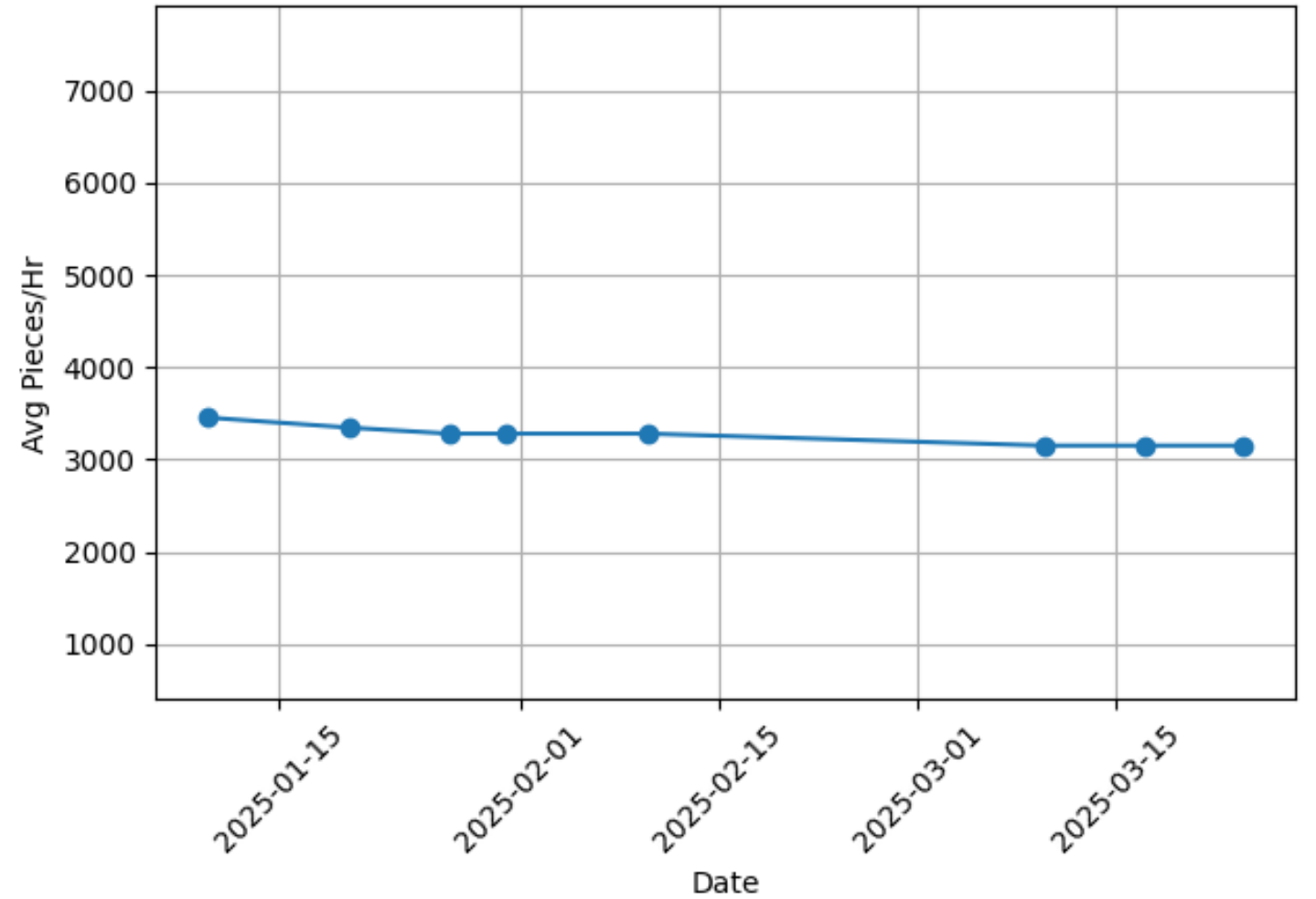


Employee: CURT BRZEZINSKI

Improvement in Avg Pieces/Hr: -303.29

Date	Avg Pieces/Hr	Avg \$/Hr	Avg Skus/Hr
2025-01-10	3454.79	20673.86	390.67
2025-01-20	3345.75	21921.00	394.25
2025-01-27	3281.00	20392.57	382.00
2025-01-31	3281.00	21389.89	382.00
2025-02-10	3281.00	21389.89	382.00
2025-03-10	3151.50	20726.00	357.50
2025-03-17	3151.50	20726.00	357.50
2025-03-24	3151.50	20726.00	357.50

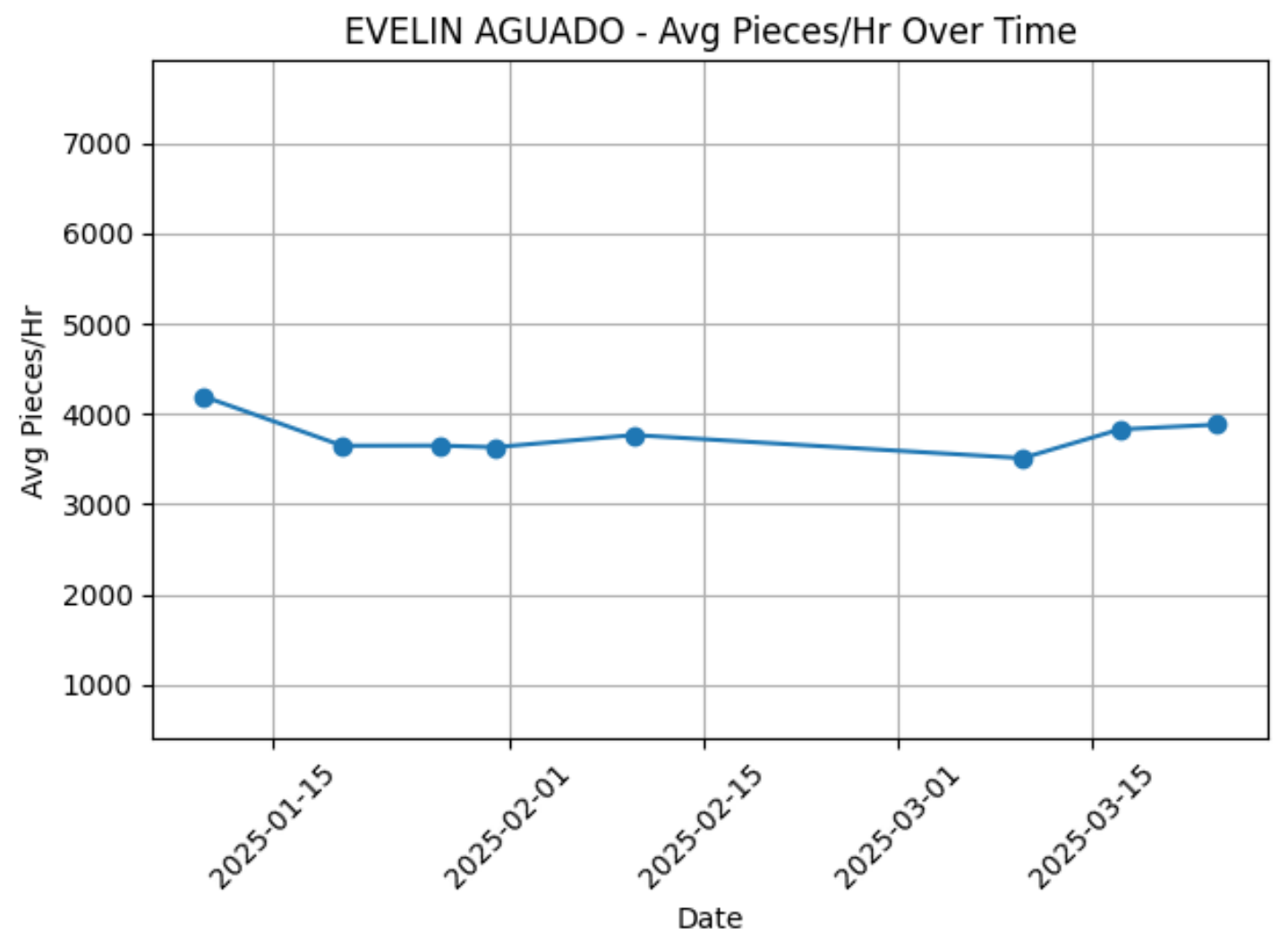
CURT BRZEZINSKI - Avg Pieces/Hr Over Time



Employee: EVELIN AGUADO

Improvement in Avg Pieces/Hr: -312.03

Date	Avg Pieces/Hr	Avg \$/Hr	Avg Skus/Hr
2025-01-10	4194.28	25627.62	569.72
2025-01-20	3648.11	22352.50	447.56
2025-01-27	3649.90	22109.59	448.30
2025-01-31	3631.58	22523.38	447.92
2025-02-10	3766.69	22349.08	454.00
2025-03-10	3510.47	21747.94	688.29
2025-03-17	3828.89	22904.63	432.65
2025-03-24	3882.25	23129.06	438.58

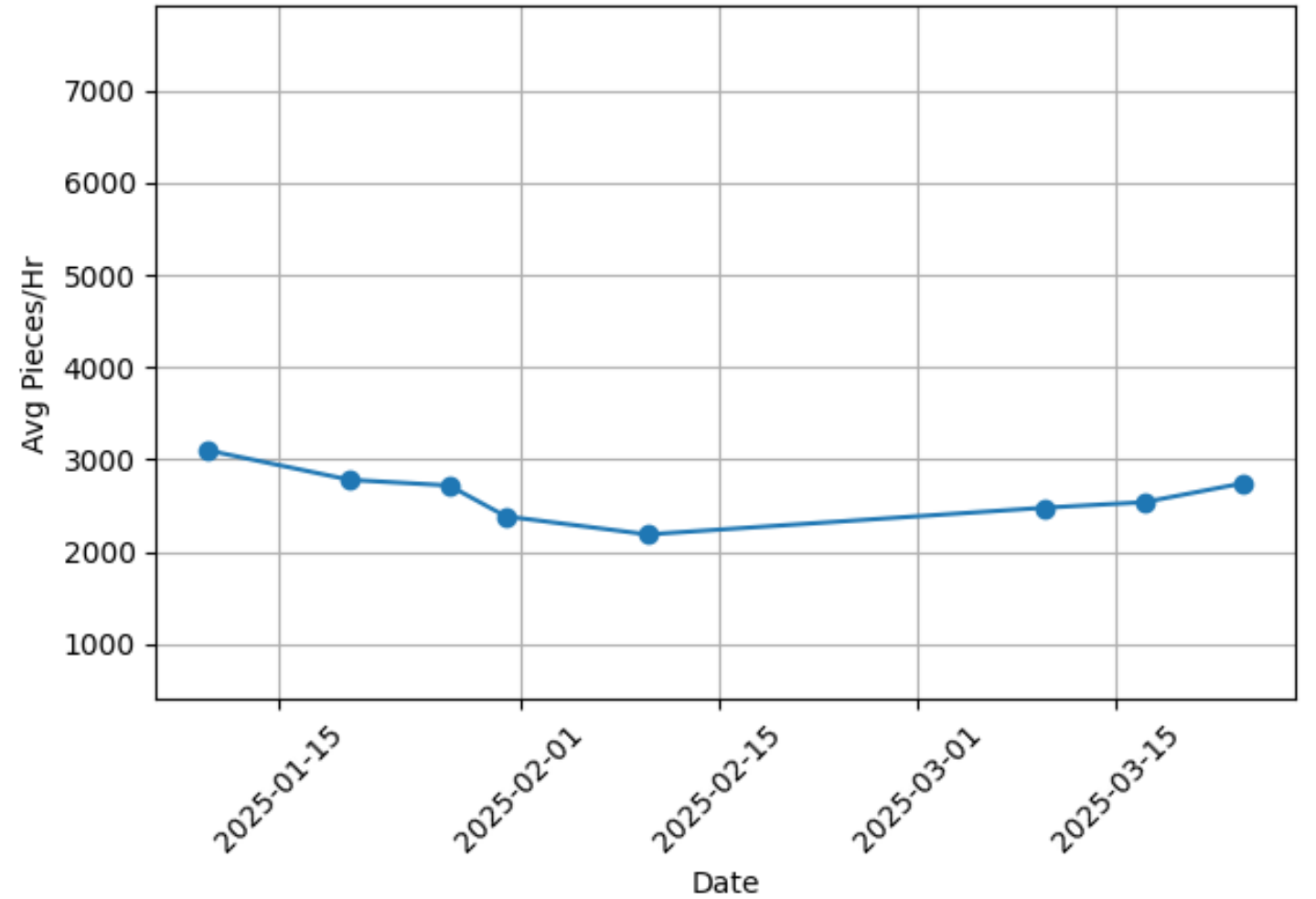


Employee: SUE MAAHS

Improvement in Avg Pieces/Hr: -355.00

Date	Avg Pieces/Hr	Avg \$/Hr	Avg Skus/Hr
2025-01-10	3099.00	17891.68	362.20
2025-01-20	2780.00	15934.50	333.00
2025-01-27	2719.00	15449.00	325.20
2025-01-31	2384.00	13483.22	298.62
2025-02-10	2188.30	13714.73	288.90
2025-03-10	2478.20	15298.00	308.80
2025-03-17	2537.71	15750.75	321.14
2025-03-24	2744.00	16488.38	323.89

SUE MAAHS - Avg Pieces/Hr Over Time

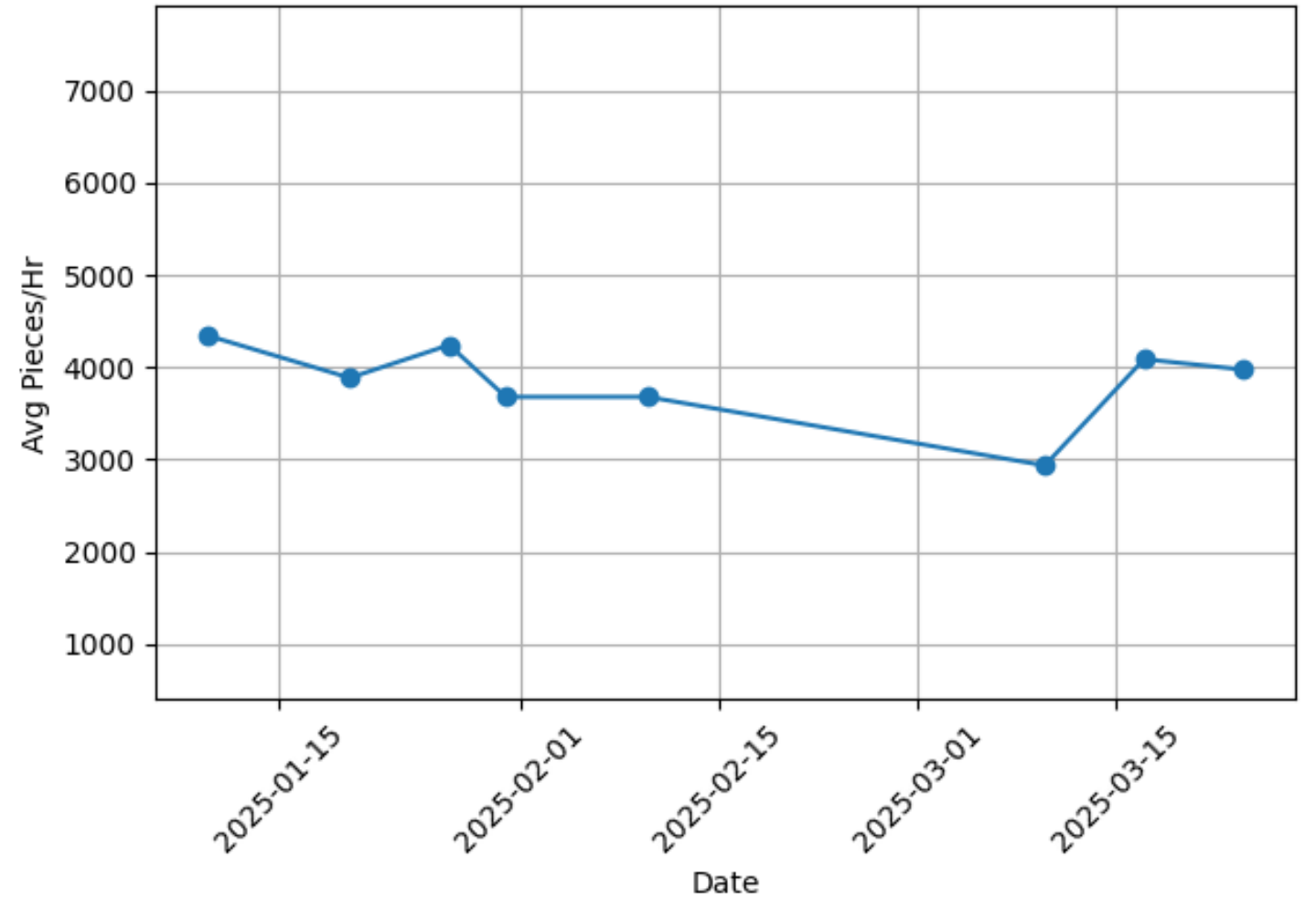


Employee: KIM GROHALL

Improvement in Avg Pieces/Hr: -367.50

Date	Avg Pieces/Hr	Avg \$/Hr	Avg Skus/Hr
2025-01-10	4342.50	27278.19	767.62
2025-01-20	3885.50	30456.75	445.50
2025-01-27	4241.33	30298.40	478.67
2025-01-31	3679.20	26771.00	395.00
2025-02-10	3679.20	26771.00	395.00
2025-03-10	2935.67	25816.75	1403.83
2025-03-17	4087.62	26837.30	364.50
2025-03-24	3975.00	27649.00	364.89

KIM GROHALL - Avg Pieces/Hr Over Time

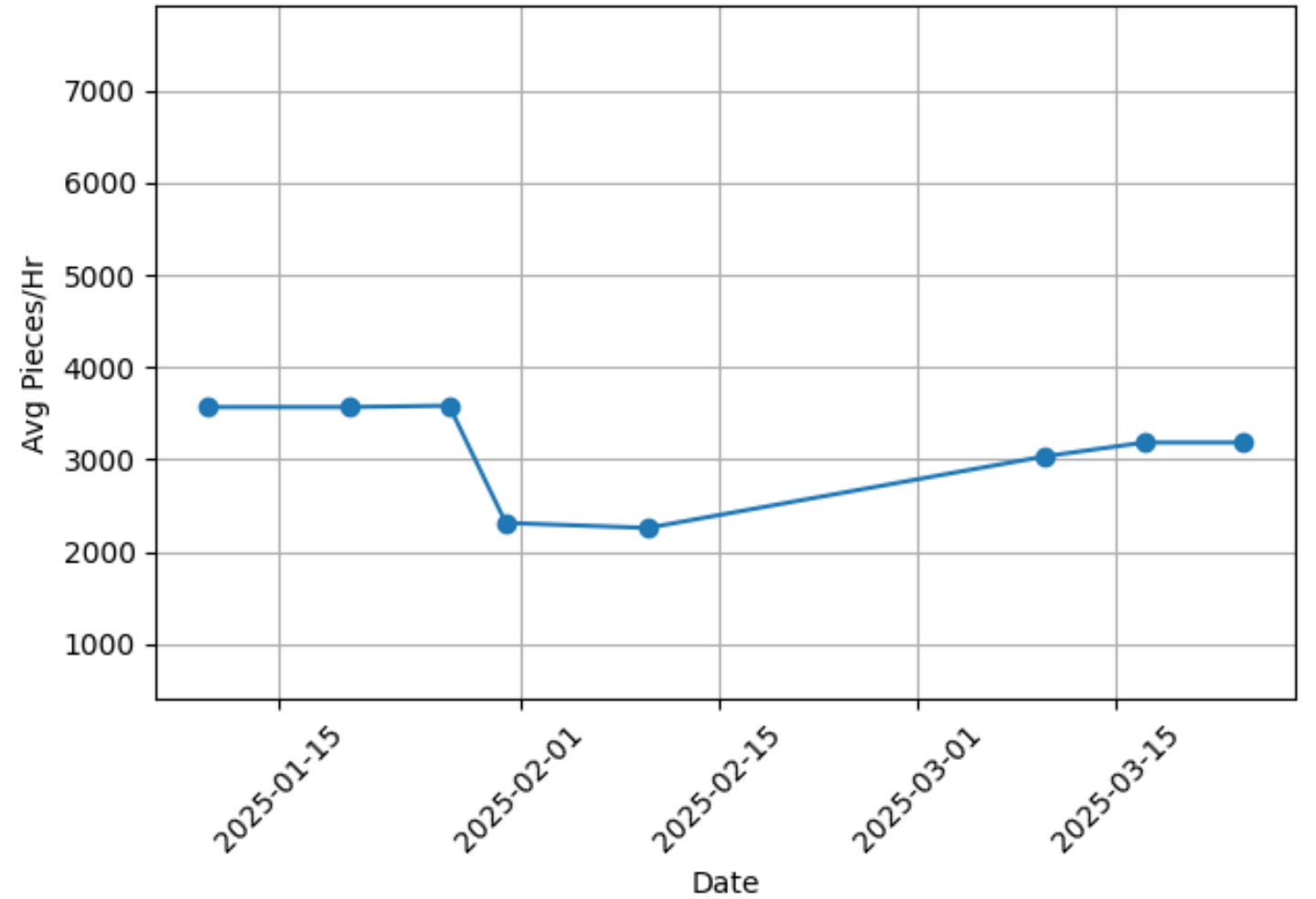


Employee: DAN ROZAK

Improvement in Avg Pieces/Hr: -384.56

Date	Avg Pieces/Hr	Avg \$/Hr	Avg Skus/Hr
2025-01-10	3568.75	19299.25	403.00
2025-01-20	3568.75	19299.25	403.00
2025-01-27	3584.20	19353.00	403.40
2025-01-31	2313.55	14161.03	720.71
2025-02-10	2258.73	13502.65	720.71
2025-03-10	3034.67	16565.58	503.67
2025-03-17	3184.19	18574.58	519.29
2025-03-24	3184.19	18574.58	519.29

DAN ROZAK - Avg Pieces/Hr Over Time

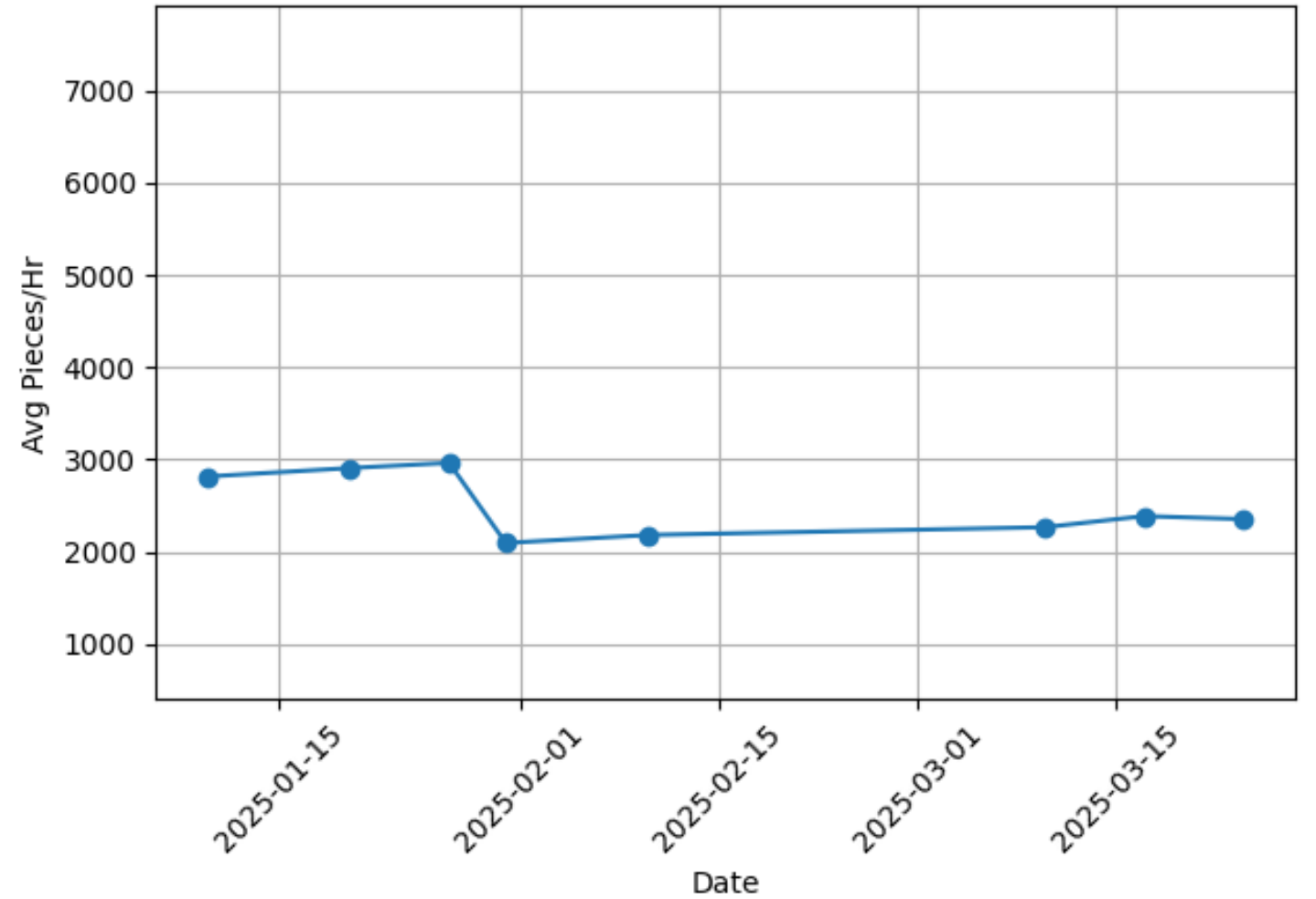


Employee: MARCIA LEITE

Improvement in Avg Pieces/Hr: -462.19

Date	Avg Pieces/Hr	Avg \$/Hr	Avg Skus/Hr
2025-01-10	2816.67	17804.50	359.00
2025-01-20	2908.00	17329.40	349.80
2025-01-27	2964.00	17660.33	369.17
2025-01-31	2095.74	23257.58	649.36
2025-02-10	2182.00	22559.10	611.00
2025-03-10	2266.53	27684.41	651.25
2025-03-17	2387.09	27469.61	329.75
2025-03-24	2354.48	26419.76	329.75

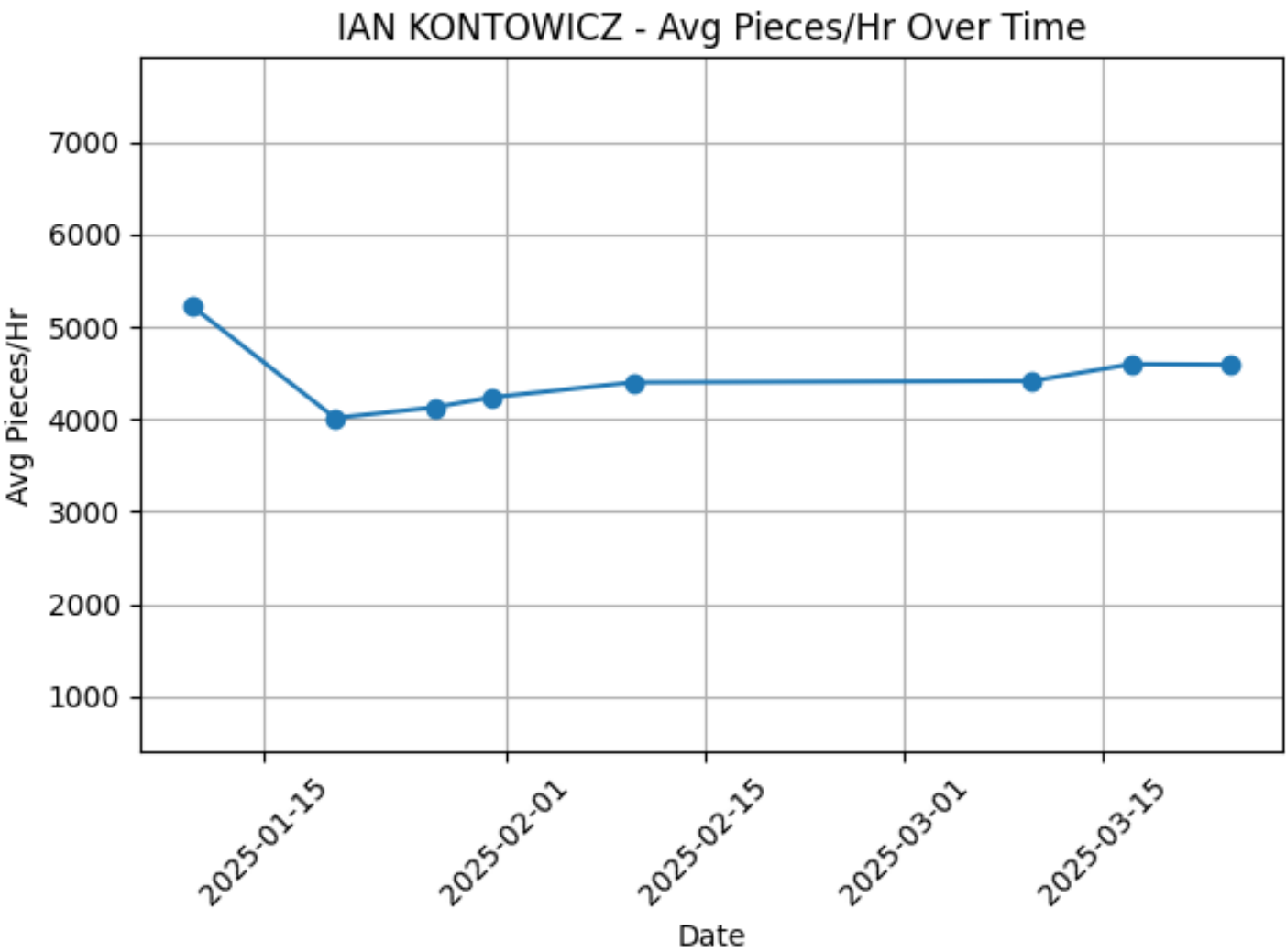
MARCIA LEITE - Avg Pieces/Hr Over Time



Employee: IAN KONTOWICZ

Improvement in Avg Pieces/Hr: -625.63

Date	Avg Pieces/Hr	Avg \$/Hr	Avg Skus/Hr
2025-01-10	5216.89	29553.40	665.72
2025-01-20	4014.00	27470.17	403.00
2025-01-27	4129.10	26919.83	414.60
2025-01-31	4237.17	26108.93	422.58
2025-02-10	4399.56	25913.12	438.56
2025-03-10	4413.94	22667.09	433.44
2025-03-17	4597.05	23387.10	460.14
2025-03-24	4591.26	23572.48	461.52

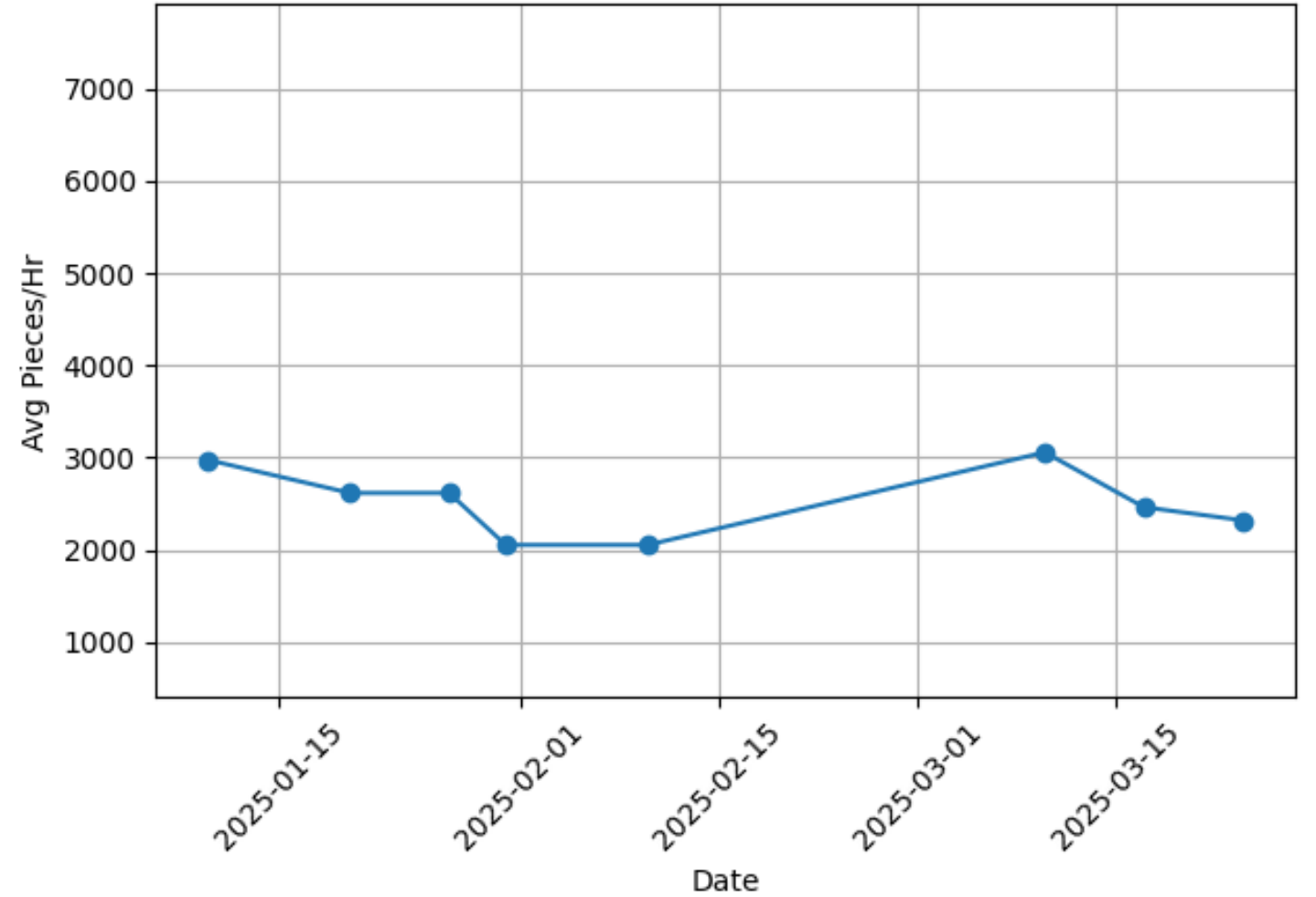


Employee: ANNETTE PIEPER

Improvement in Avg Pieces/Hr: -655.27

Date	Avg Pieces/Hr	Avg \$/Hr	Avg Skus/Hr
2025-01-10	2974.89	18236.08	355.67
2025-01-20	2617.00	17920.50	285.50
2025-01-27	2617.00	17920.50	285.50
2025-01-31	2053.50	17465.62	243.67
2025-02-10	2053.50	17465.62	243.67
2025-03-10	3057.50	19175.00	347.00
2025-03-17	2462.57	13874.33	279.75
2025-03-24	2319.62	13031.18	279.75

ANNETTE PIEPER - Avg Pieces/Hr Over Time

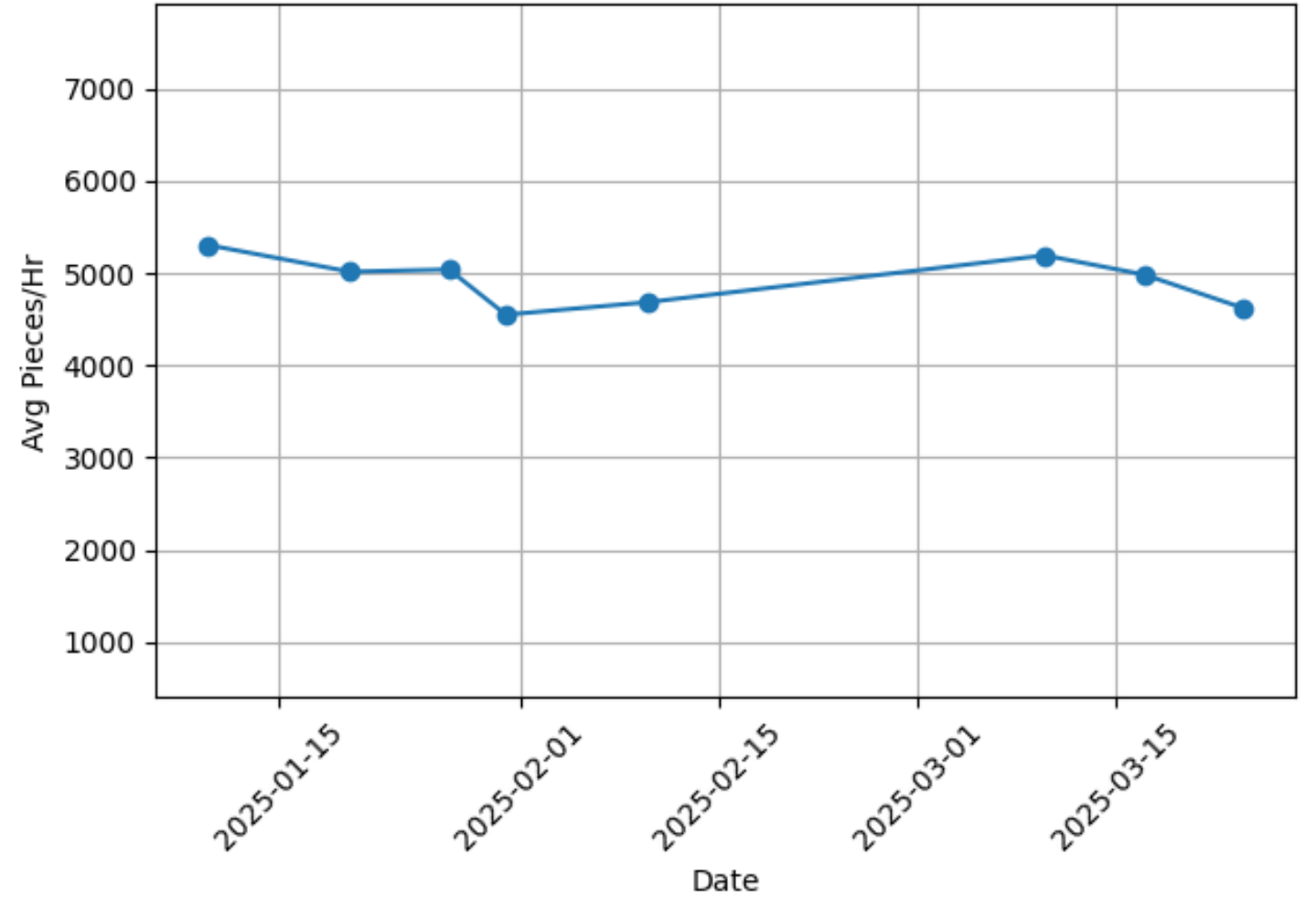


Employee: CYNTHIA MONTERO

Improvement in Avg Pieces/Hr: -684.38

Date	Avg Pieces/Hr	Avg \$/Hr	Avg Skus/Hr
2025-01-10	5305.22	30887.83	708.47
2025-01-20	5015.29	27287.27	599.43
2025-01-27	5039.55	28791.41	604.91
2025-01-31	4549.87	26295.37	671.73
2025-02-10	4685.05	26616.09	644.32
2025-03-10	5192.17	26251.35	589.82
2025-03-17	4984.27	28096.66	604.16
2025-03-24	4620.84	27998.17	576.58

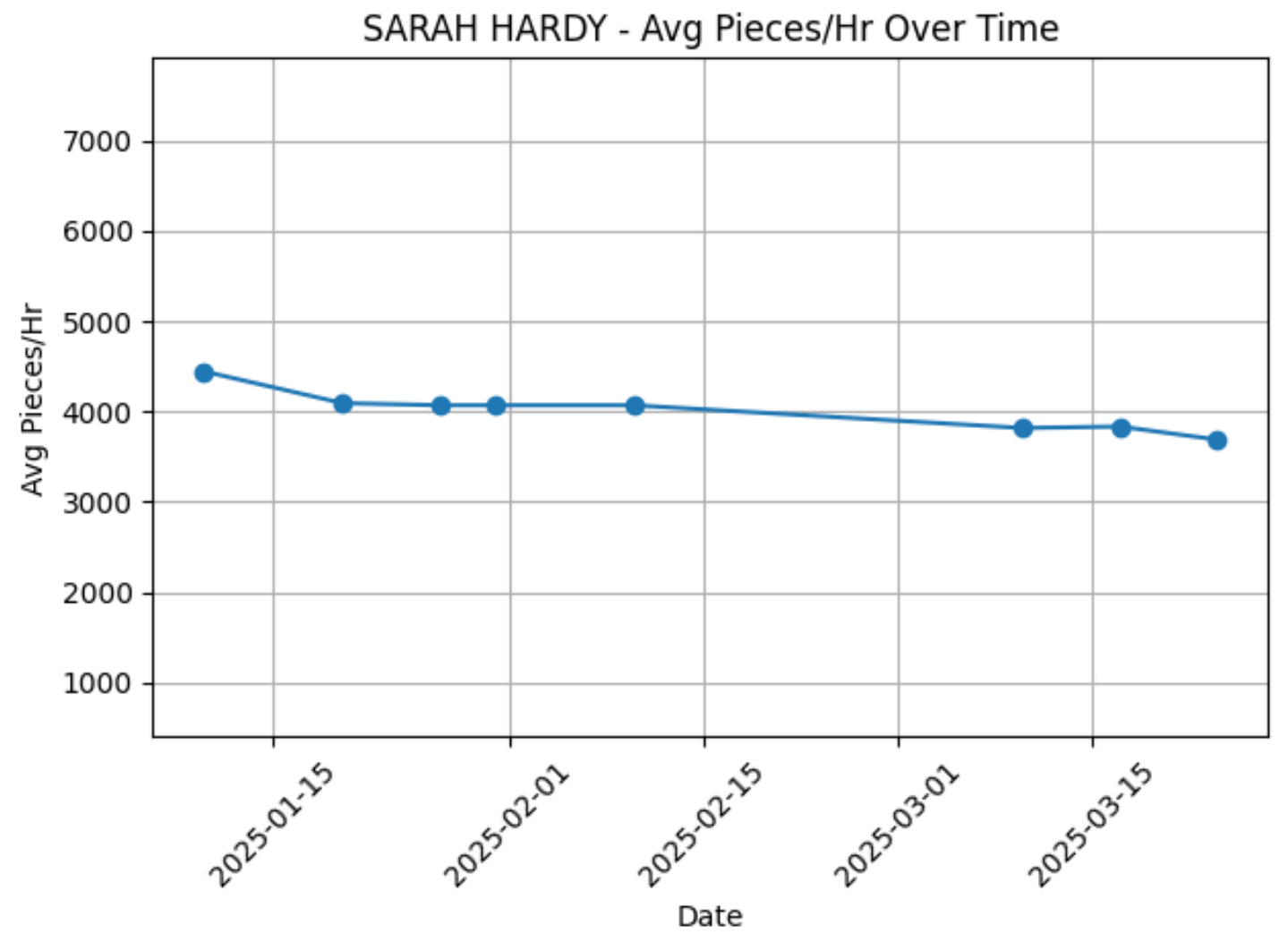
CYNTHIA MONTERO - Avg Pieces/Hr Over Time



Employee: SARAH HARDY

Improvement in Avg Pieces/Hr: -755.39

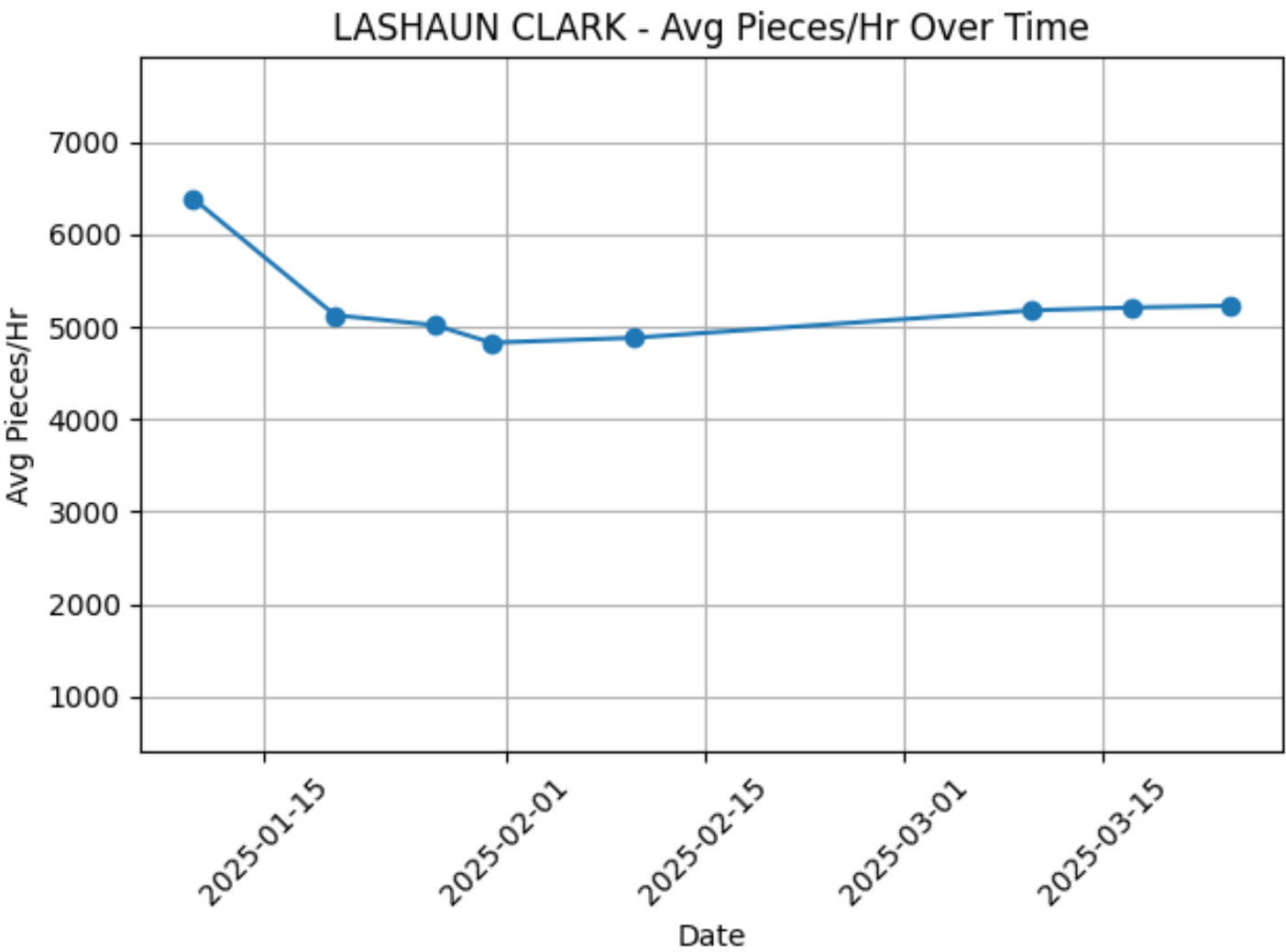
Date	Avg Pieces/Hr	Avg \$/Hr	Avg Skus/Hr
2025-01-10	4445.21	29828.85	467.63
2025-01-20	4093.50	31272.14	386.25
2025-01-27	4069.80	29912.50	386.60
2025-01-31	4069.80	29548.82	386.60
2025-02-10	4069.80	29548.82	386.60
2025-03-10	3818.11	27615.21	398.89
2025-03-17	3834.30	27790.76	412.30
2025-03-24	3689.82	27401.21	394.36



Employee: LASHAUN CLARK

Improvement in Avg Pieces/Hr: -1162.56

Date	Avg Pieces/Hr	Avg \$/Hr	Avg Skus/Hr
2025-01-10	6390.61	35039.70	701.75
2025-01-20	5125.86	27091.22	496.00
2025-01-27	5019.00	26043.38	489.91
2025-01-31	4828.81	24912.85	662.19
2025-02-10	4881.50	25455.57	668.75
2025-03-10	5178.35	25257.04	603.44
2025-03-17	5209.00	25346.90	594.35
2025-03-24	5228.05	25302.94	600.43

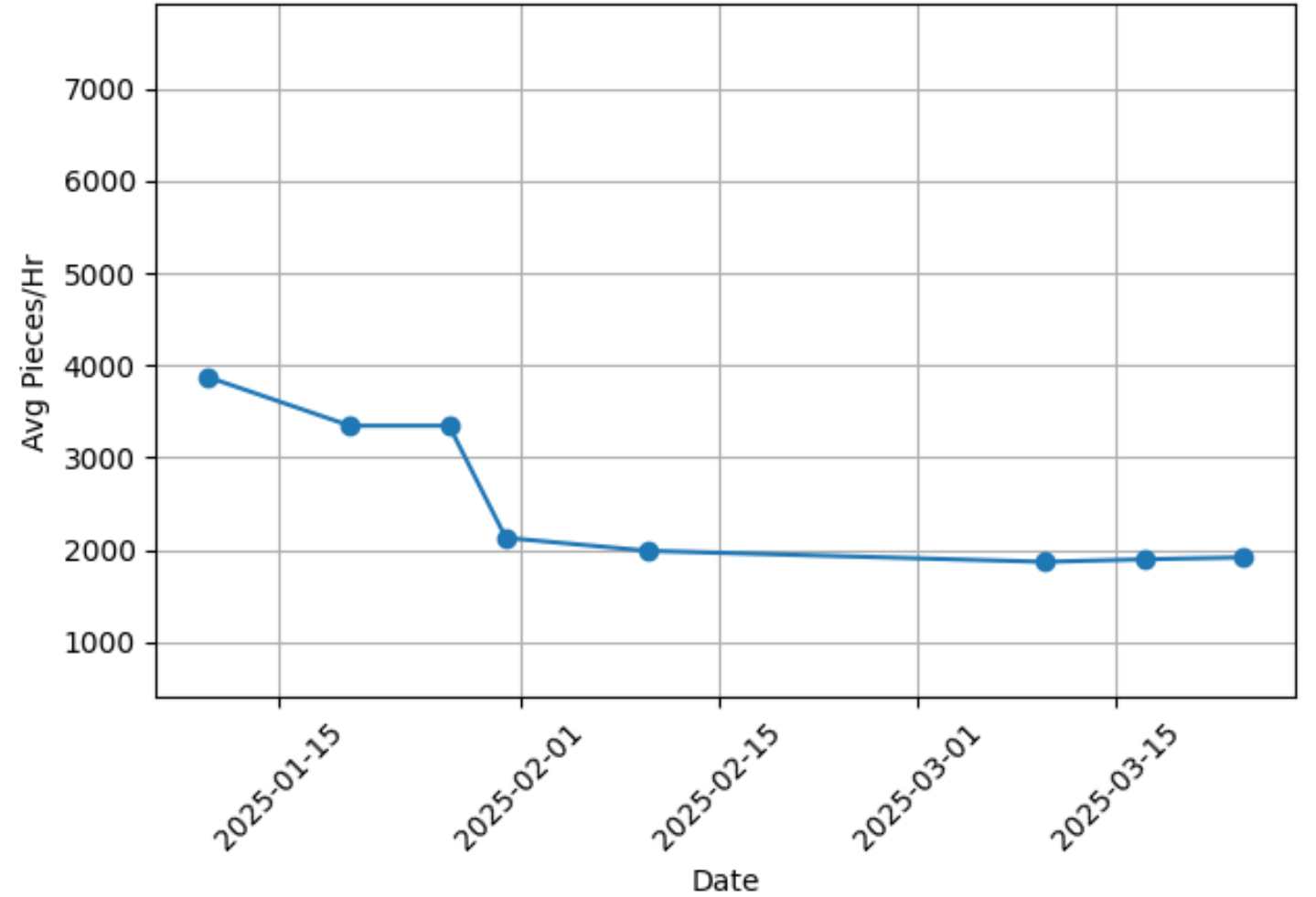


Employee: JEREMIAH FALCK

Improvement in Avg Pieces/Hr: -1954.48

Date	Avg Pieces/Hr	Avg \$/Hr	Avg Skus/Hr
2025-01-10	3872.80	26753.33	490.20
2025-01-20	3346.33	23489.33	465.67
2025-01-27	3346.33	23489.33	465.67
2025-01-31	2130.27	20927.33	465.67
2025-02-10	1990.07	18706.62	465.67
2025-03-10	1870.07	15078.21	379.00
2025-03-17	1898.00	14148.45	379.00
2025-03-24	1918.32	13971.26	379.00

JEREMIAH FALCK - Avg Pieces/Hr Over Time

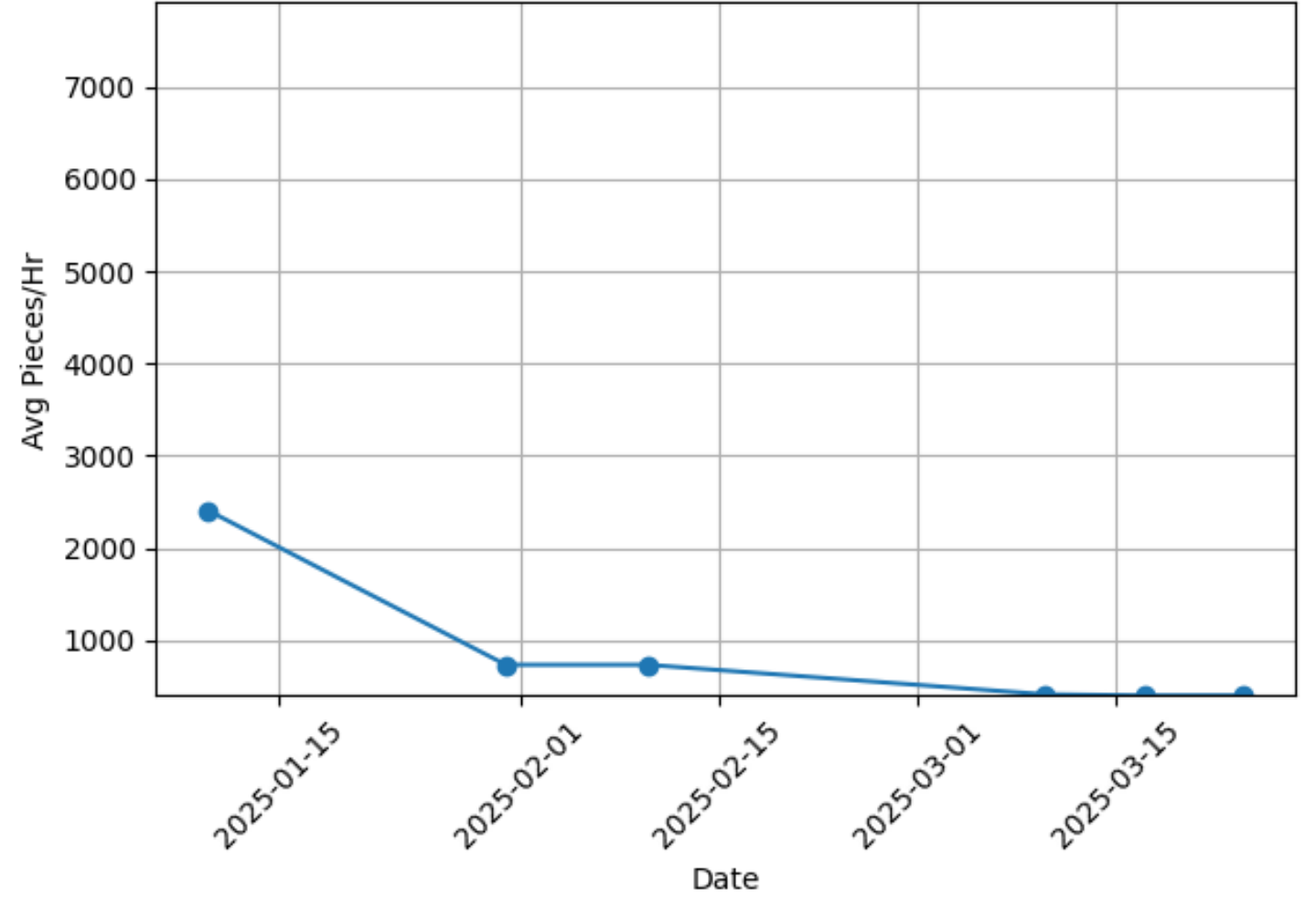


Employee: STEVE PALMER

Improvement in Avg Pieces/Hr: -2006.00

Date	Avg Pieces/Hr	Avg \$/Hr	Avg Skus/Hr
2025-01-10	2408.00	18956.00	252.00
2025-01-31	734.50	4774.00	N/A
2025-02-10	734.50	4774.00	N/A
2025-03-10	414.00	6735.00	N/A
2025-03-17	402.00	5760.00	N/A
2025-03-24	402.00	5760.00	N/A

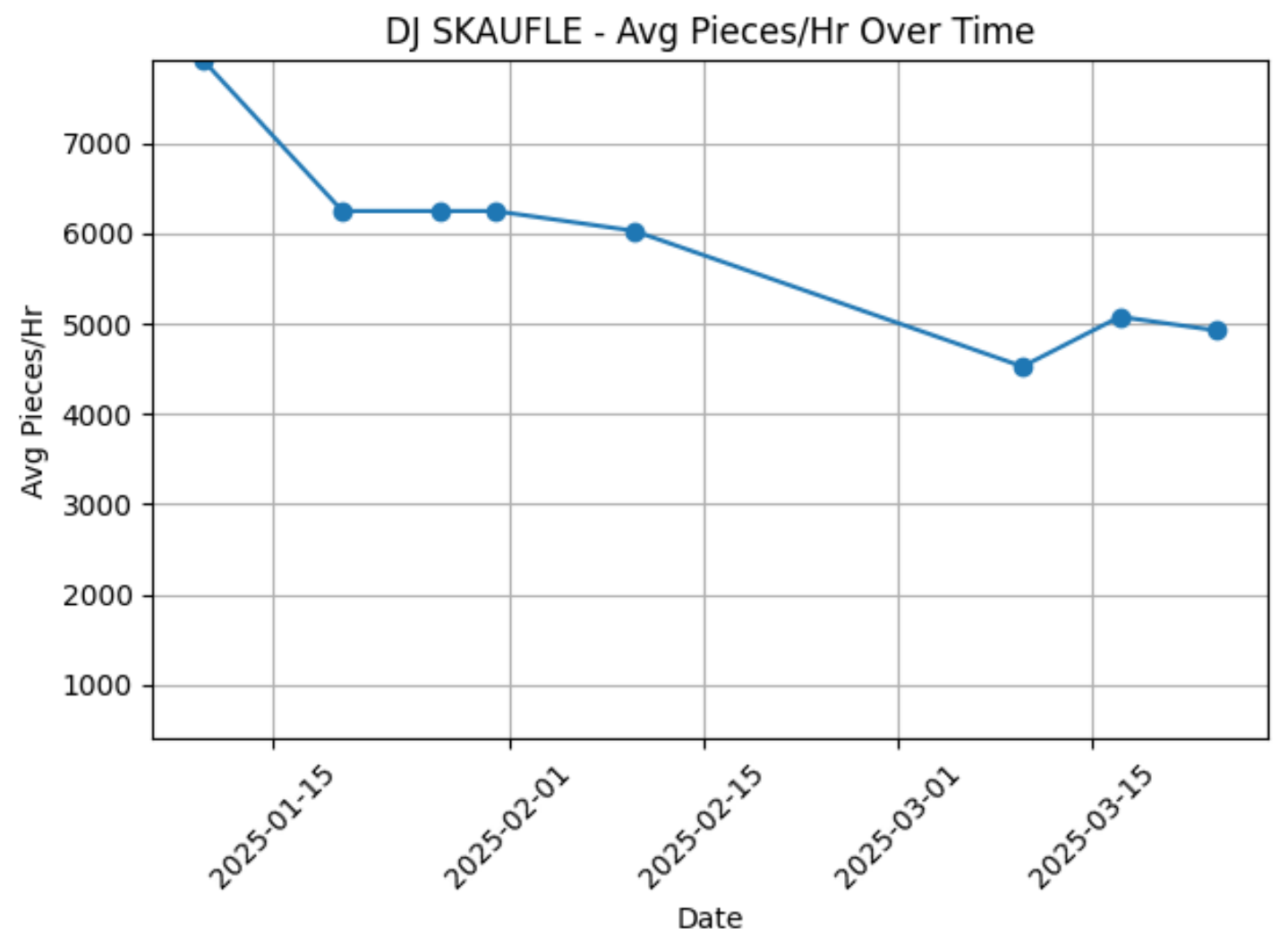
STEVE PALMER - Avg Pieces/Hr Over Time



Employee: DJ SKAUFLE

Improvement in Avg Pieces/Hr: -2988.80

Date	Avg Pieces/Hr	Avg \$/Hr	Avg Skus/Hr
2025-01-10	7913.30	40073.96	766.40
2025-01-20	6247.80	29447.67	532.00
2025-01-27	6247.80	34892.25	532.00
2025-01-31	6247.80	34892.25	532.00
2025-02-10	6028.83	33456.56	527.83
2025-03-10	4525.00	31633.89	519.00
2025-03-17	5076.60	32209.00	591.00
2025-03-24	4924.50	32018.85	556.50

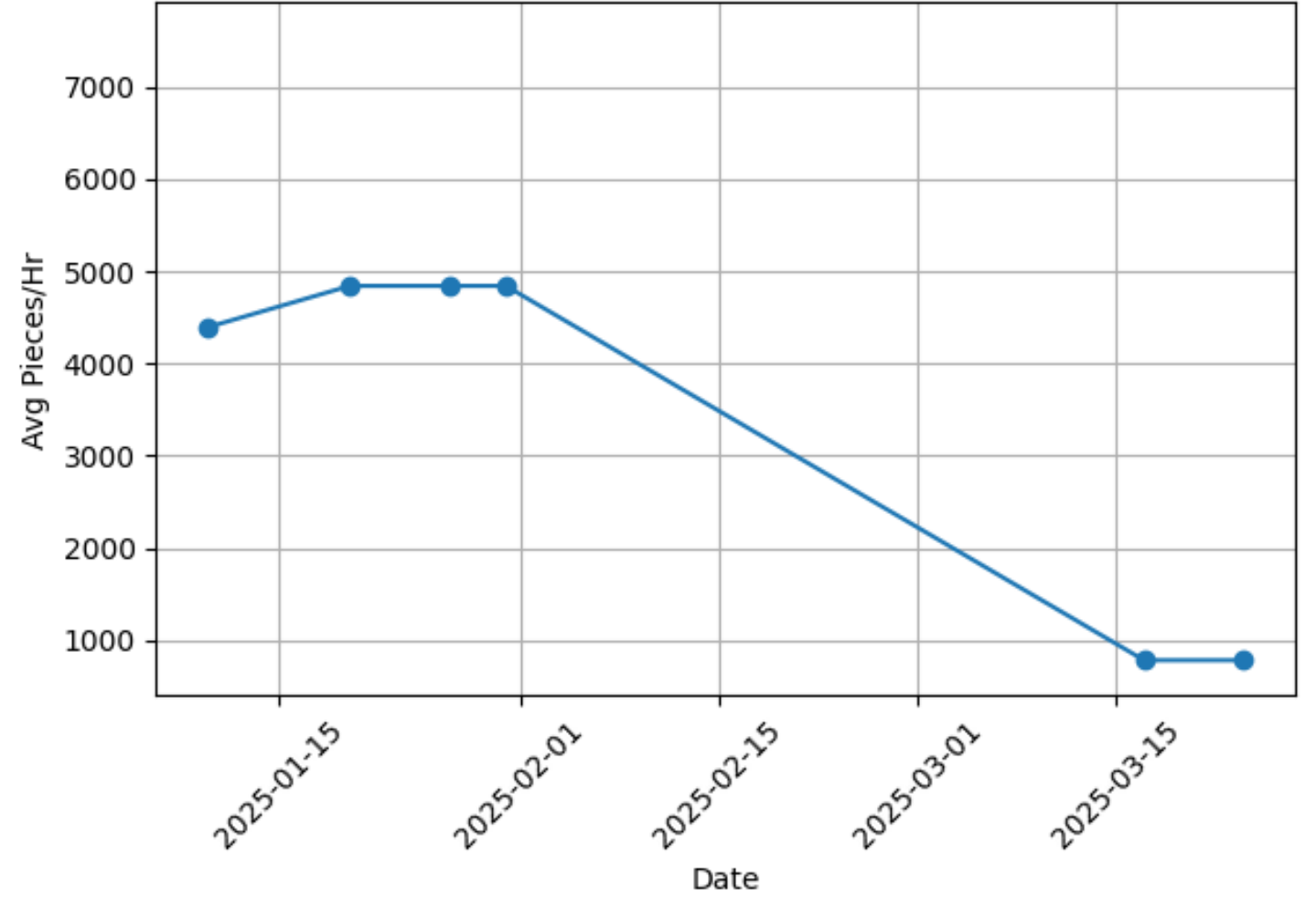


Employee: ASHLEY PORTER

Improvement in Avg Pieces/Hr: -3610.31

Date	Avg Pieces/Hr	Avg \$/Hr	Avg Skus/Hr
2025-01-10	4394.31	26980.69	596.86
2025-01-20	4842.00	31386.00	650.00
2025-01-27	4842.00	31386.00	650.00
2025-01-31	4842.00	42326.50	650.00
2025-03-17	784.00	22787.00	N/A
2025-03-24	784.00	22787.00	N/A

ASHLEY PORTER - Avg Pieces/Hr Over Time

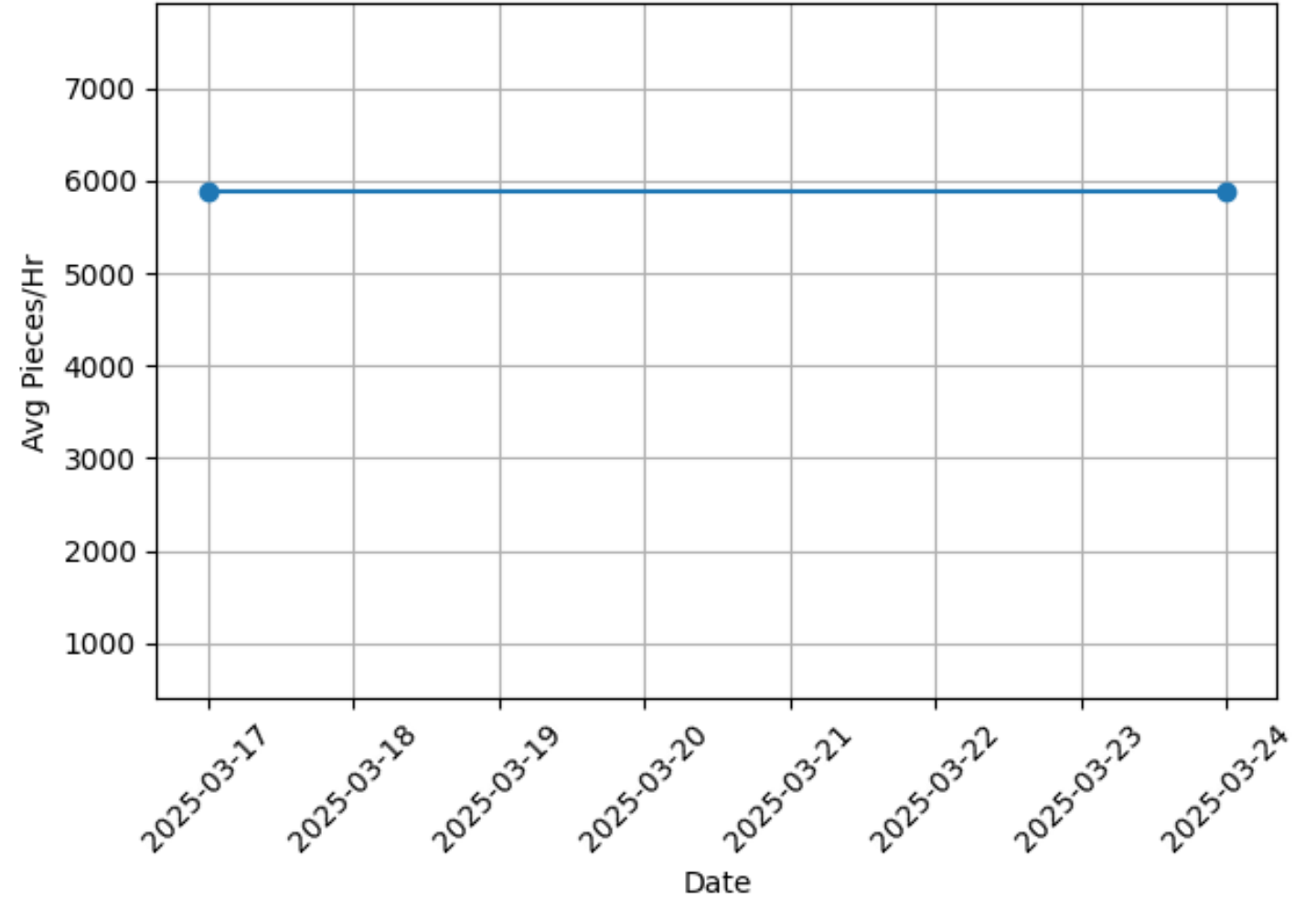


Employee: NICK BROCK

Improvement: N/A

Date	Avg Pieces/Hr	Avg \$/Hr	Avg Skus/Hr
2025-01-31	N/A	27224.50	N/A
2025-02-10	N/A	27224.50	N/A
2025-03-10	N/A	27224.50	N/A
2025-03-17	5878.00	37416.33	539.00
2025-03-24	5878.00	37416.33	539.00

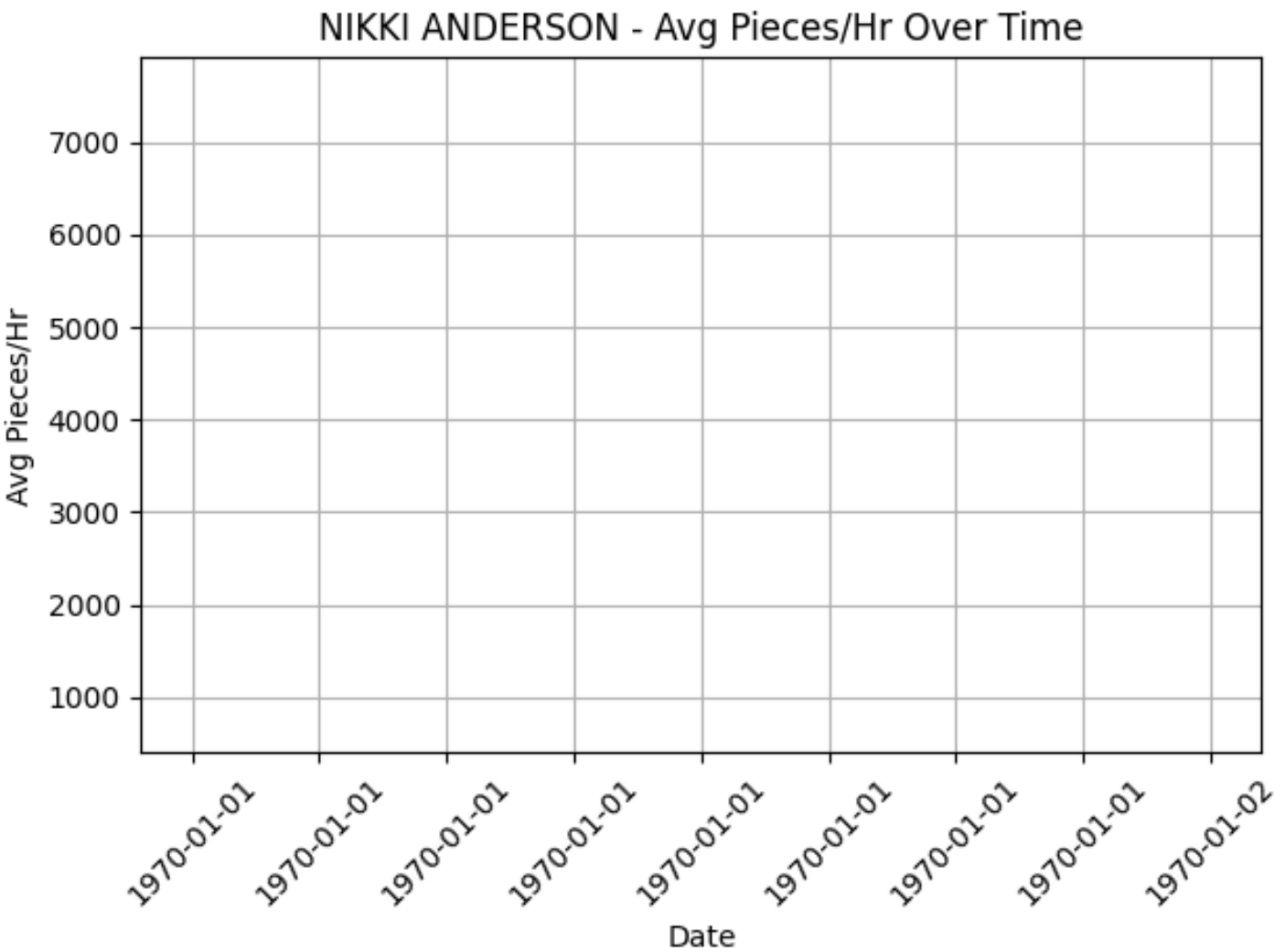
NICK BROCK - Avg Pieces/Hr Over Time



Employee: NIKKI ANDERSON

Improvement: N/A

Date	Avg Pieces/Hr	Avg \$/Hr	Avg Skus/Hr
2025-03-17	N/A	3848.00	N/A
2025-03-24	N/A	6409.50	N/A



Scatter Plot: Initial vs Final Performance

