

PROJECT REPORT

Name: Divya Singhal

UID: 23BCA10275

Section: BCA-4(A)

Subject: Desktop Publishing Lab

Project Title **Making magazine on**

Project Title: Creating magazine cover photos of Modern Modeling.

Technologies Used: Adobe Photoshop Application

1. Introduction
2. Objective
3. Concept used
4. Abstract
5. Procedure
6. Image
7. Conclusion

Desktop Publishing Project -01

Making magazine on Abstract Faces

Introduction:

"Abstract Faces," a magazine dedicated to exploring the vibrant intersection of modeling and art. In this issue, we delve into the world of modern modeling, not merely as a showcase of beauty, but a powerful medium of expression that captures the complexities of emotion, identity, and culture. In today's fashion landscape, models are not just figures on a runway; they are dynamic storytellers, embodying concepts that transcend traditional definitions of beauty. Each profile in the magazine represents more than just a name; it is a glimpse into the individual's journey, their unique artistic perspective, and the narratives they create through their work.

Objective:

- **Showcase Diversity:** Highlight the rich diversity within the modeling industry by featuring models from various backgrounds, body types, and artistic styles, celebrating their unique stories and contributions.
- **Explore Artistic Expression:** Illustrate how modeling serves as a form of artistic expression, capturing emotions, identities, and cultural narratives through fashion, photography, and performance.
- **Inspire Aspiring Models:** Provide insights and guidance for aspiring models by sharing experiences, challenges, and advice from established models and industry professionals, encouraging them to embrace their individuality.

Concept Used:

Abstract Artistry: Emphasizing the idea that modeling transcends conventional beauty, the magazine explores how models can represent abstract concepts such as emotions, and cultural narratives. This artistic lens allows readers to appreciate modeling as a form of visual art.

Emotional Expression: Each model profile focuses on the emotional resonance of their work. By showcasing images that capture a range of feelings—joy, strength, vulnerability—this concept highlights the storytelling aspect of modeling.

Abstract:

"Abstract Faces: The Essence of Modern Modeling" invites readers into a compelling exploration of modeling as an art form that transcends traditional notions of beauty. This magazine seeks to redefine the role of models, presenting them as dynamic storytellers who embody complex emotions, cultural identities, and artistic expressions. Through a series of diverse profiles, the magazine showcases models from various backgrounds, emphasizing their unique narratives and contributions to the fashion industry. Each feature captures the emotional depth and creative synergy behind modeling, highlighting the collaborative efforts of models, photographers, and stylists.

Procedure:

- ☐ **Images:** Collect high-resolution images of models, backgrounds, and any additional elements.
- ☐ **Fonts:** Choose modern, stylish fonts that suit the magazine's theme.
- ☐ **Color Palette:** Decide on a color scheme that complements your images.
- ☐ **Size:** Set the dimensions to 8.5 x 11 inches (standard magazine size).
- ☐ **Resolution:** Use 300 DPI for print quality.

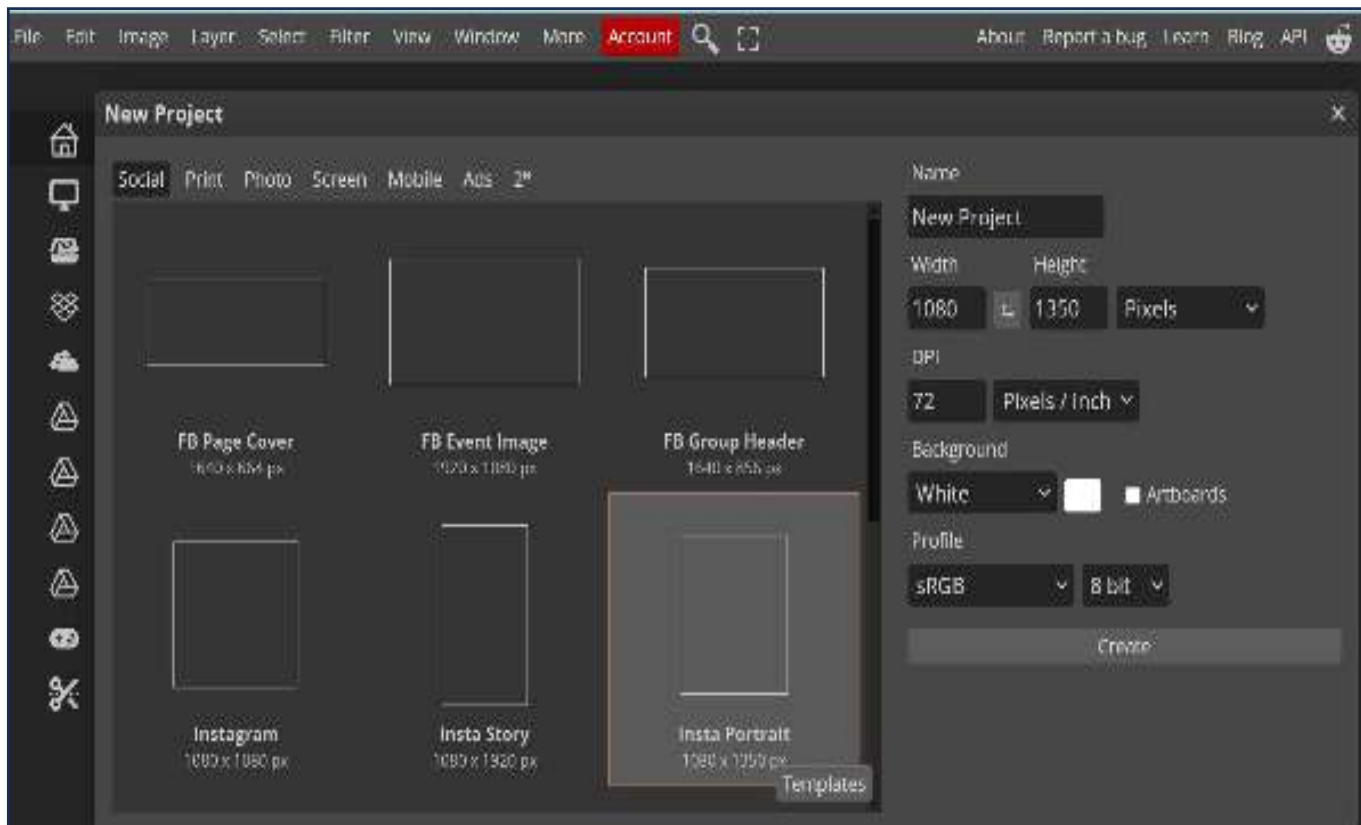
- ☐ Drag and drop your selected model and background images into your document.
- ☐ Use File > Place Embedded for better control.

- ☐ Use the **Quick Selection Tool** or **Pen Tool** to select the model.
- ☐ Click on Select and Mask to refine edges and create a clean cut-out.
- ☐ Mask or delete the background. ☐ Add a solid color, gradient, or textured background.
- ☐ You can blur a background image for depth using Filter > Blur > Gaussian Blur.

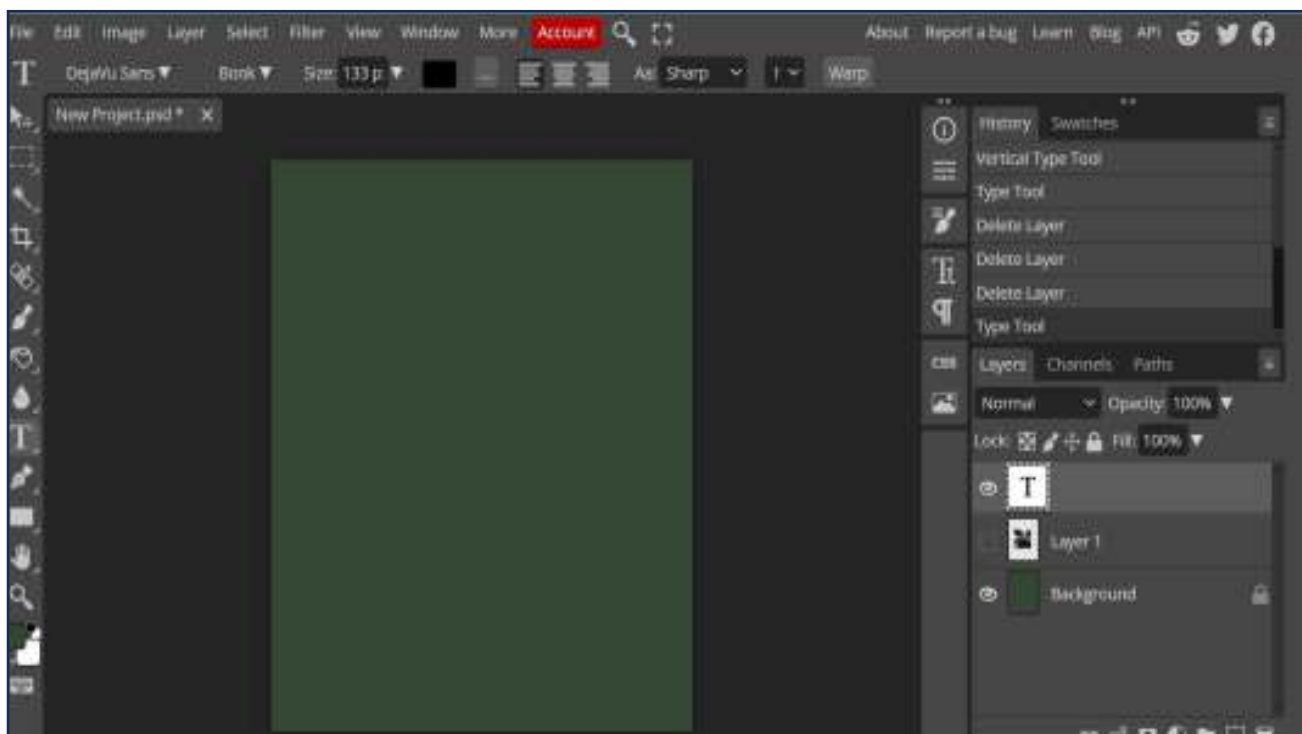
- Use Free Transform (Ctrl + T) to resize and position the model effectively on the cover.

Images:

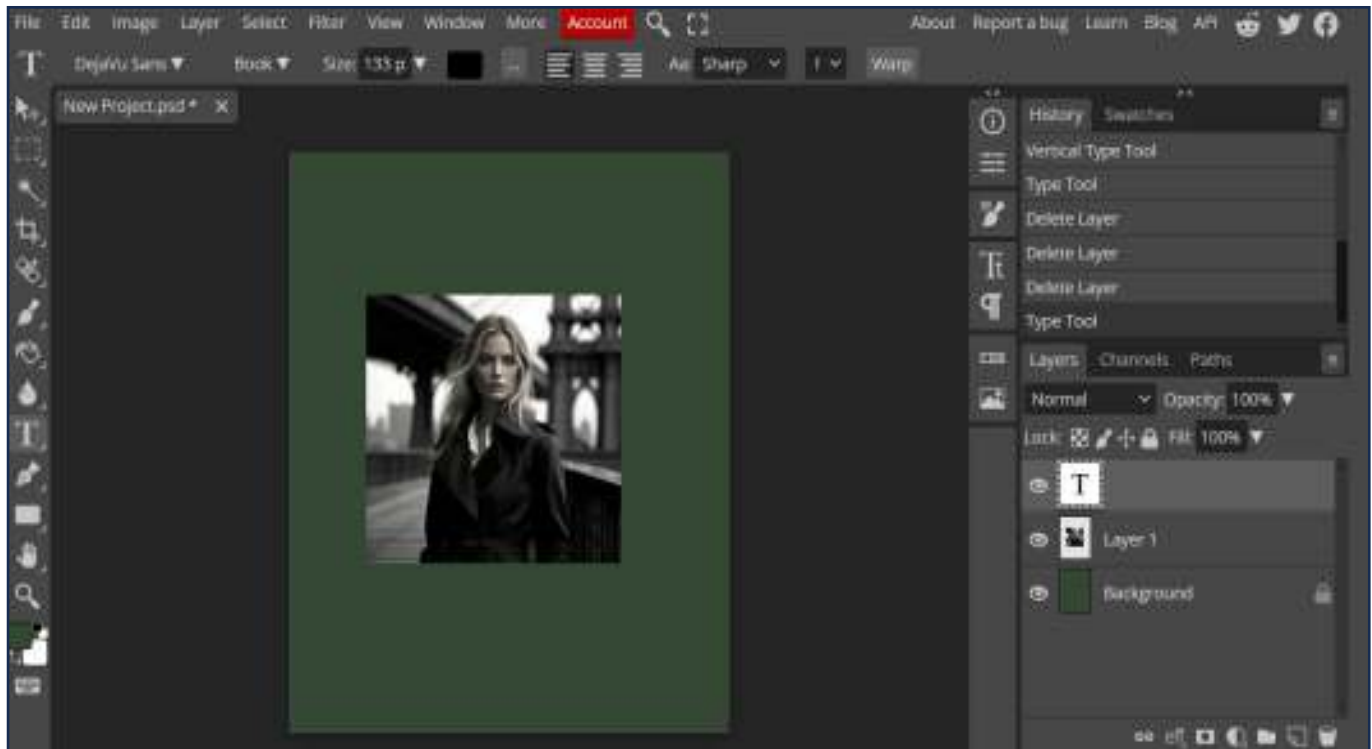
Step 1:



Step 2:



Step 3:



Step 4:



Project Objectives:

- **Develop Design Skills:** Enhance your ability to use Photoshop tools effectively, including selection, layering, and text manipulation.
- ▮ **Understand Composition:** Learn the principles of composition to create balanced and visually appealing layouts that draw attention.
- ▮ **Explore Branding:** Experiment with typography and color schemes that reflect the magazine's identity and the theme of modern modeling.
- ▮ **Enhance Photo Editing Techniques:** Gain proficiency in photo editing techniques, including cutting out images, applying filters, and using adjustment layers to improve image quality.
- ▮ **Create a Professional Output:** Produce a high-quality magazine cover suitable for print or digital use, focusing on clarity and detail.

Conclusion:

Creating a magazine cover photo featuring modern modeling in Adobe Photoshop is a rewarding creative process that combines photography, design, and typography. By following the structured steps—from gathering resources and setting up your canvas to finalizing your design—you can produce a visually striking cover that captures the essence of modern fashion and modeling. This project allows you to explore various design techniques, enhancing your skills in Photoshop while bringing your artistic vision to life.

MAGAZINE



2023

FASHION TREND
PREDICTIONS

FASHION AND
BEAUTY HACKS

**HOW TO
STYLE SIMPLE
CLOTHES ?**

MIX & MATCH
TIPS



17236485

