

Revenue Insights - Hospitality Domain

Filter By City

Filter By RoomType

Filter By RoomType

All

All

All

May 23Jun 23Jul 23W 19W 20W 21W 22W 23W 24W 25W 26W 27W 28W 29W 30W 31

Revenue

1.69bn

▲ 0.2%

Realization %

70.14%

▼ -0.0%

Occupancy %

57.79%

▲ 0.0%

ADR

12.70K

▲ 0.2%

RevPar

7,337

▲ 0.2%

DSRN

2,528

■ 0.0%

day_type	RevPar	Occupancy %	ADR	Realisation %
----------	--------	-------------	-----	---------------

Weekday	7,083	55.85%	12,682	69.94%
---------	-------	--------	--------	--------

Weekend	7,972	62.64%	12,725	70.59%
---------	-------	--------	--------	--------

Total	7,337	57.79%	12,696	70.14%
-------	-------	--------	--------	--------

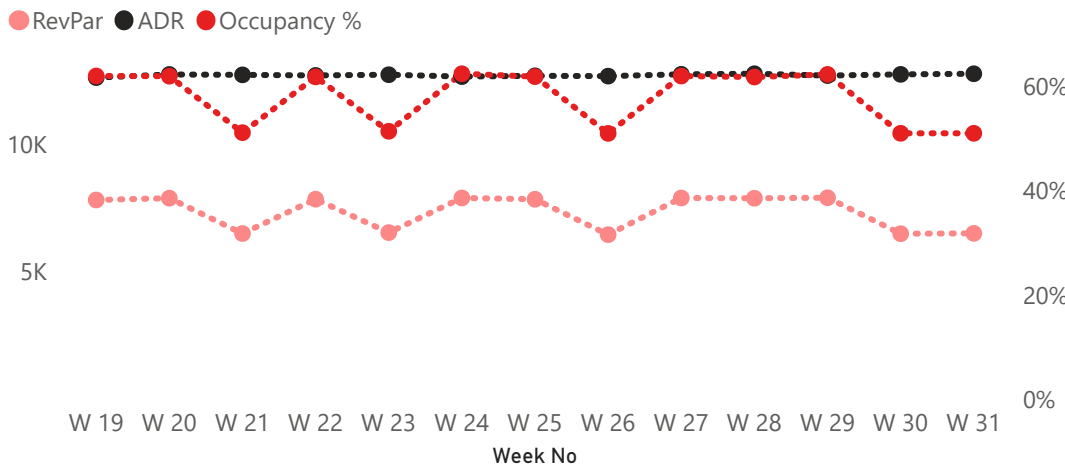
day_type	No show rate %	DSRN	DURN	DBRN
----------	----------------	------	------	------

Weekday	5.08%	1,846	721	1,031
---------	-------	-------	-----	-------

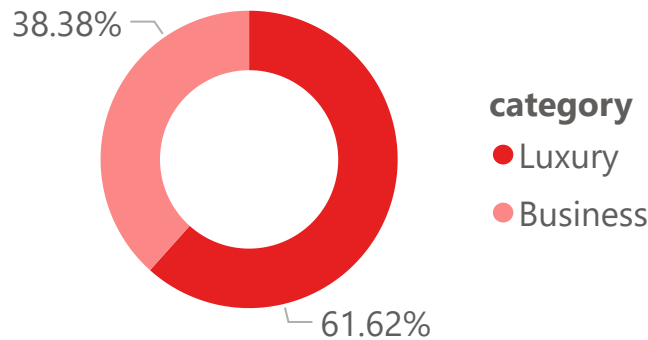
Weekend	4.89%	764	338	479
---------	-------	-----	-----	-----

Total	5.02%	2,528	1,025	1,461
-------	-------	-------	-------	-------

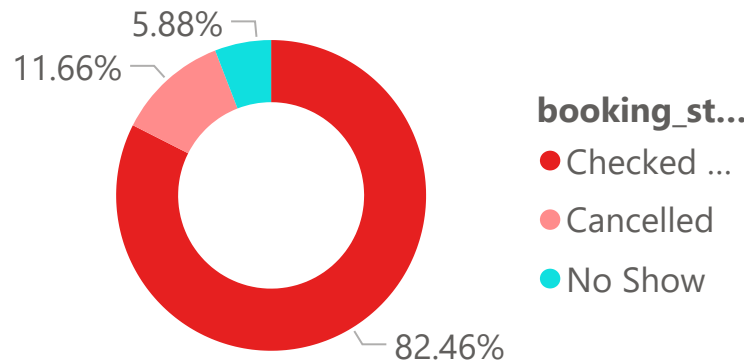
Trends by key Metrix



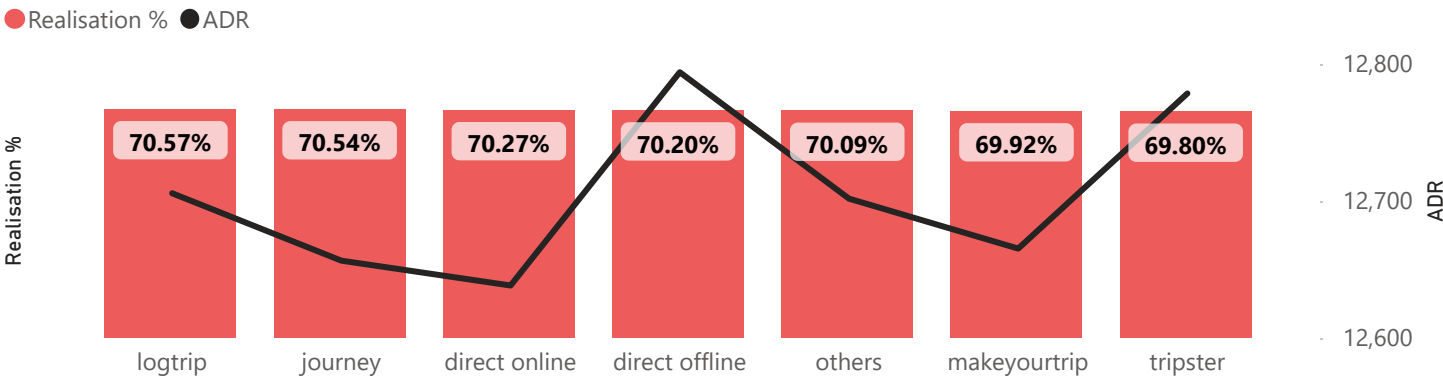
% Revenue by category



% Revenue by booking\_status



Realisation % and ADR by booking\_platform



propert y_id	property _name	city	Revenue	RevPar	Occupanc y %	ADR	DSRN	DBRN	Average Rating	Realisation %	DURN
16558	Atliq Grands	Delhi	36M	7,525	65.81%	11,436	52	34	4.25	70.01%	2,461
16559	Atliq Exotica	Mumbai	117M	10,629	65.85%	16,141	121	80	4.32	70.39%	5,000
16560	Atliq City	Delhi	54M	6,281	53.61%	11,714	95	51	3.01	71.20%	3,000
16561	Atliq Blu	Delhi	57M	8,612	65.66%	13,115	73	48	4.28	69.85%	3,000
16562	Atliq Bay	Delhi	56M	6,254	53.40%	11,712	98	52	3.07	69.34%	3,000
16563	Atliq Palace	Delhi	88M	8,269	66.25%	12,480	117	78	4.27	70.02%	5,000
17558	Atliq Grands	Mumbai	74M	7,953	53.60%	14,839	102	55	3.05	69.91%	3,000
17559	Atliq Exotica	Mumbai	93M	10,107	66.09%	15,293	101	67	4.32	70.81%	4,000
17560	Atliq City	Mumbai	87M	7,763	53.07%	14,629	123	65	3.04	69.51%	4,000
17561	Atliq Blu	Mumbai	73M	9,447	66.19%	14,271	85	56	4.30	70.14%	3,000
Total			1688M	7,337	57.79%	12,696	2,528	1,461	3.62	70.14%	1,025

RevPAR - Revenue per available room | DSRN - Daily sellable room nights | ADR - Average Daily Rate | DBRN - Daily Booked Room Nights | DURN - Daily