

BANK LOAN REPORT | SUMMARY

Total Loan Applications

MTD 4.3K MoM 6.9%

38.6K

Total Funded Amount

MTD \$54.0M MoM 13.0%

\$435.8M

Total Amount Received

MTD \$58.1M MoM 15.8%

\$473.1M

Avg Interest Rate

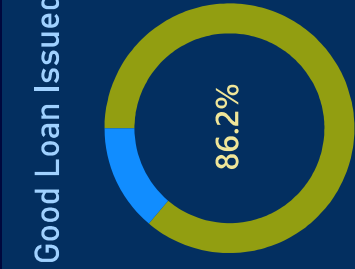
MTD 12.4% MoM 3.5%

12.0%

Avg DTI

MTD 13.7% MoM 2.7%

13.3%



Good Loan Application

33K

Good Loan Funded Amount

\$370.2M

Good Loan amount received

\$435.8M

Bad Loan Issued

Bad Loan Application

5K

Bad Loan Funded Amount

\$65.5M

Bad Loan amount received

\$37.3M

State

All

Grade

All

Purpose

All

Loan Status

loan_status	Total Loan Applications	Total Funded Amount	Total Amount Received	MTD Funded Amount	MTD Total Amount Received	Total Avg intrest	AVG dti rate
Fully Paid	32145	\$35,13,58,350	\$41,15,86,256	\$4,13,02,025	\$4,78,15,851	11.64%	13.17%
Current	1098	\$1,88,66,500	\$2,41,99,914	\$39,46,625	\$49,34,318	15.10%	14.72%
Charged Off	5333	\$6,55,32,225	\$3,72,84,763	\$87,32,775	\$53,24,211	13.88%	14.00%
Total	38576	\$43,57,57,075	\$47,30,70,933	\$5,39,81,425	\$5,80,74,380	12.05%	13.33%

BANK LOAN REPORT | OVERVIEW

Total Loan Applications

5333

MTD 0.6K
MoM 15.7%

Total Funded Amount

\$65.5M

MTD \$8.7M
MoM 16.3%

Total Amount Received

\$37.3M

MTD \$5.3M
MoM 33.3%

Avg Interest Rate

13.9%

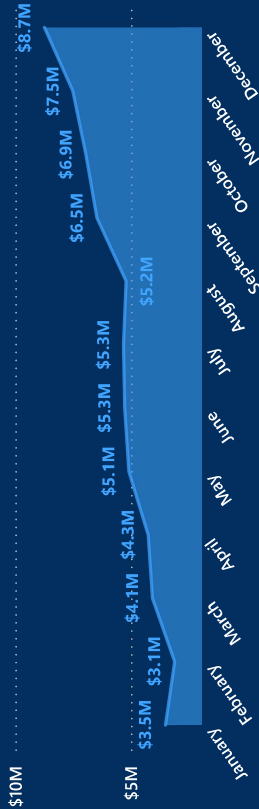
MTD 14.3%
MoM -0.4%

Avg DTI

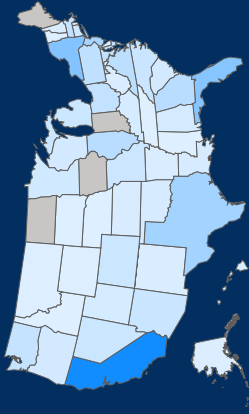
14.0%

MTD 14.7%
MoM 4.3%

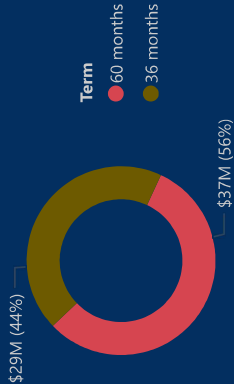
Total Funded Amount by Month



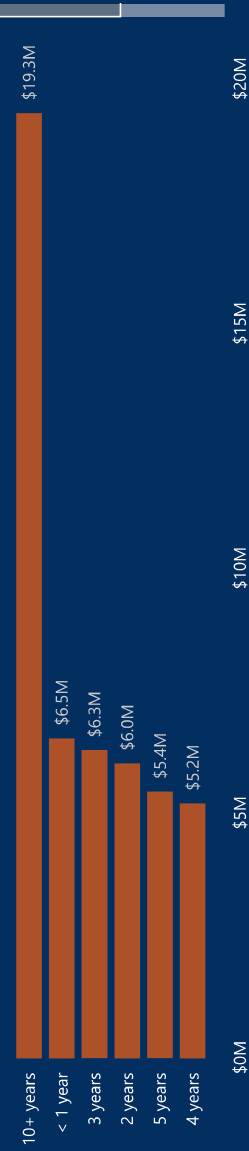
Total Funded Amount



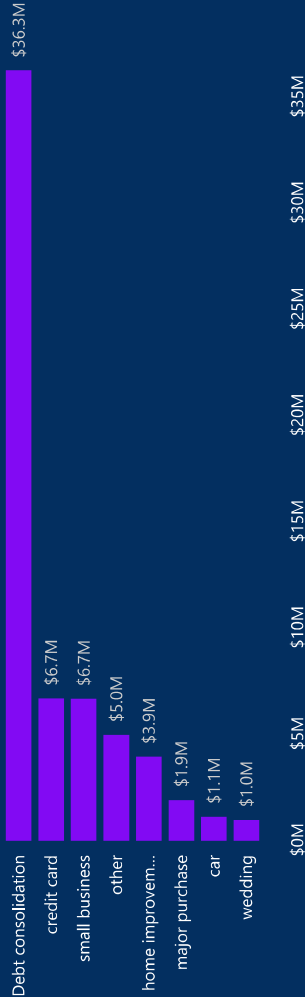
Total Funded Amount by Term




Total Funded Amount



Total Funded Amount by purpose



Total Funded Amount by home ownership



Select Measures

Total Funded Amount

State

All

Grade

All

Good vs Bad Loan

Bad Loan