

Credit Card Transaction Report

Revenue

56.5M

Total Interest

8.0M

Transaction
Amount

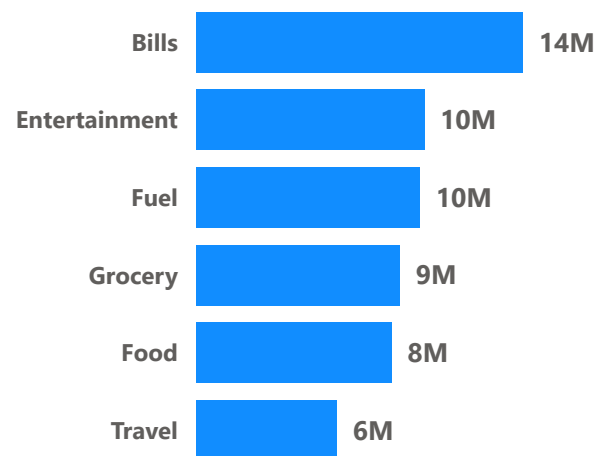
46M

Transaction
Count

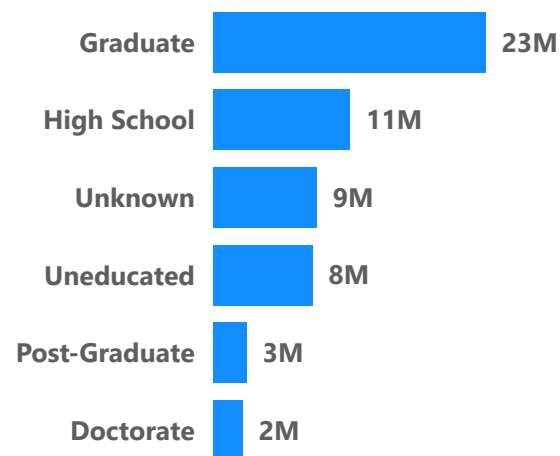
667K

Card_Category	Revenue	Sum of Interest_Earned	Sum of Annual_Fees
Blue	4,71,88,611.6	66,14,172.6	27,33,690
Gold	25,33,682.2	3,84,755.2	57,565
Platinum	11,35,608.1	1,61,629.1	20,665
Silver	56,59,109.0	8,21,923.0	1,89,590
Total	5,65,17,010.8	79,82,479.8	30,01,510

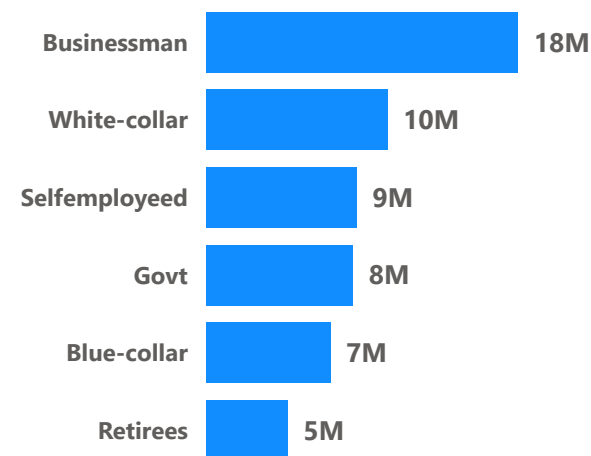
Revenue by Expenditure type



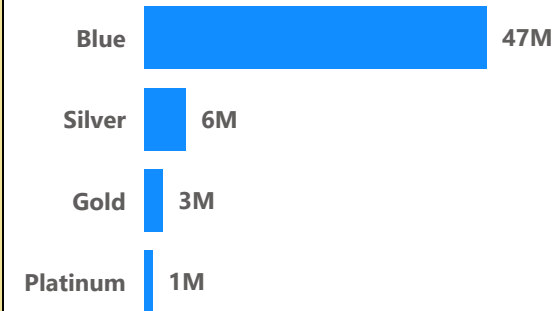
Revenue by Education



Revenue by Customer Job



Customer Acq Cost



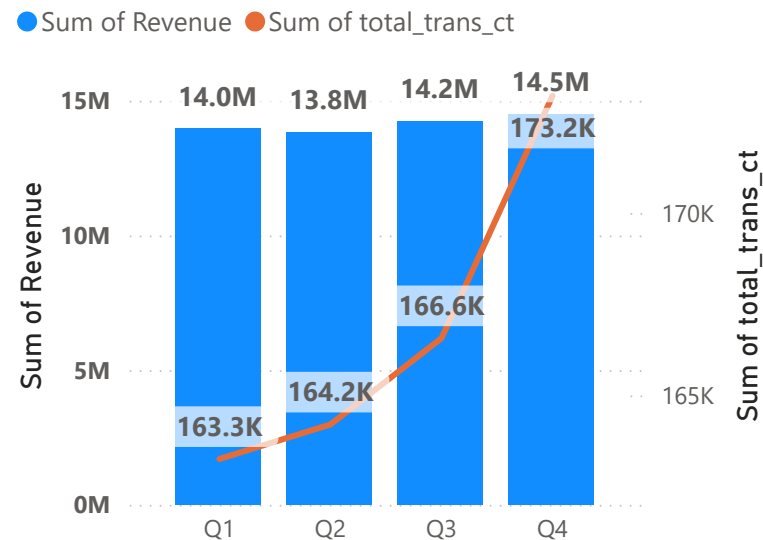
Q4

Q3

Q2

Q1

Quarterwise Revenue & Total Transaction Count



week_start_date

All

F

M

Low

Medium

High

Gold

Silver

Blue

Platin...

Revenue by Use Chip

