

Royal Store Sales Analysis

Central

East

South

West

4

Average Shippi...

22K

Sum of Quantity

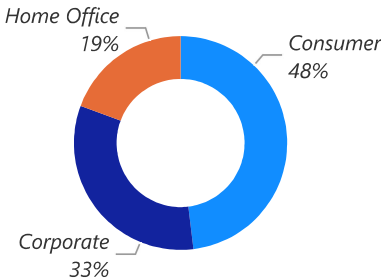
175K

Sum of Profit

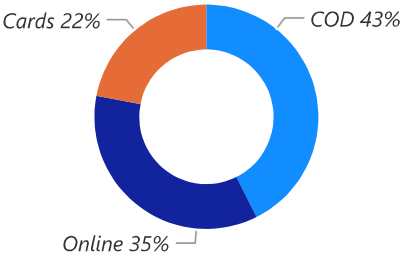
1.57M

Sum of Sales

Sum of Sales by Segment

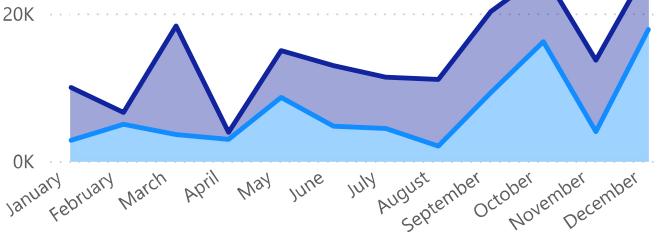


Sum of Sales by Payment Mode




Monthly Profit by YoY

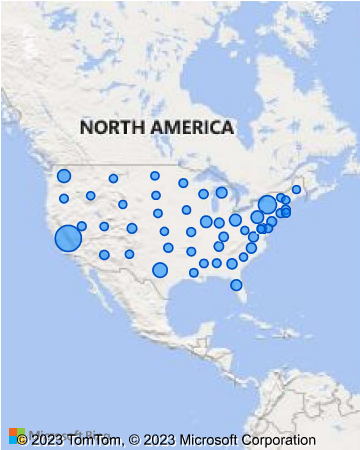
Year ● 2019 ● 2020



Sales by Category

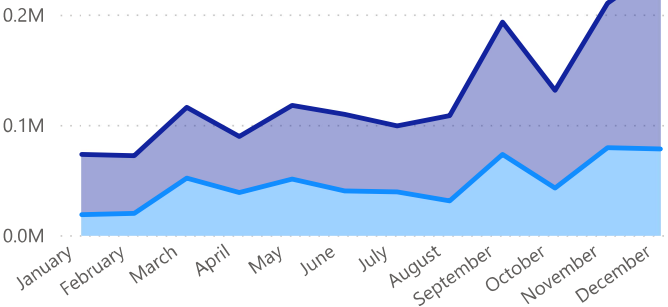


Sum of Sales and Sum of Profit by State

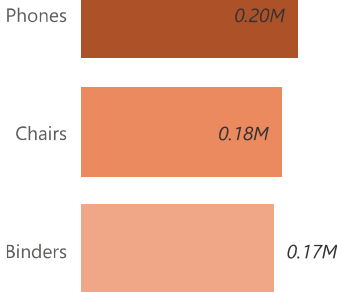


Monthly Sales by YoY

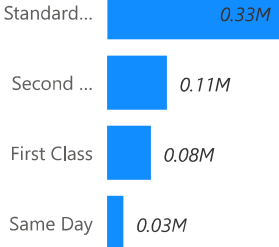
Year ● 2019 ● 2020



Sales by Sub-Category

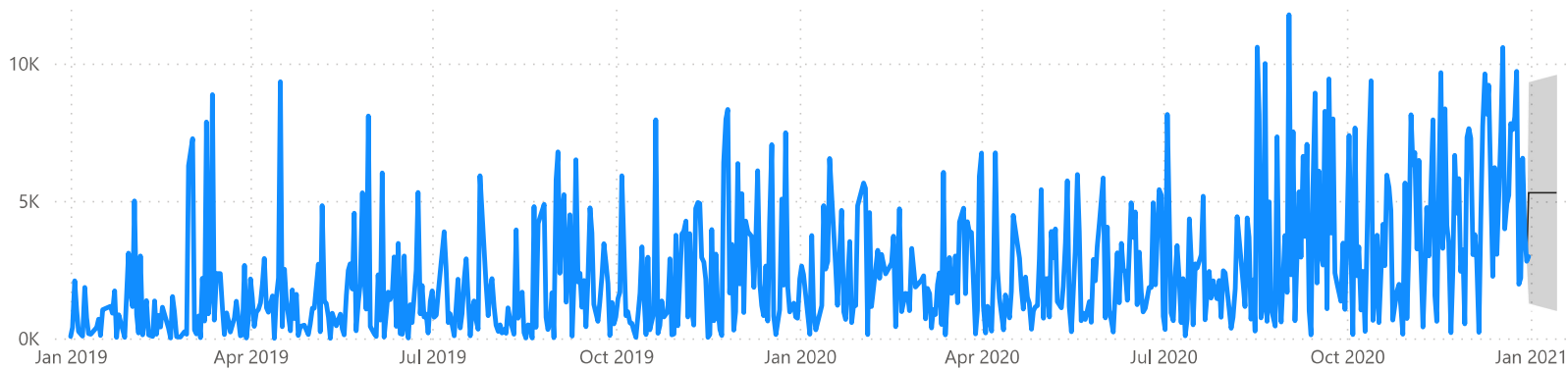


Sales by Ship Mode

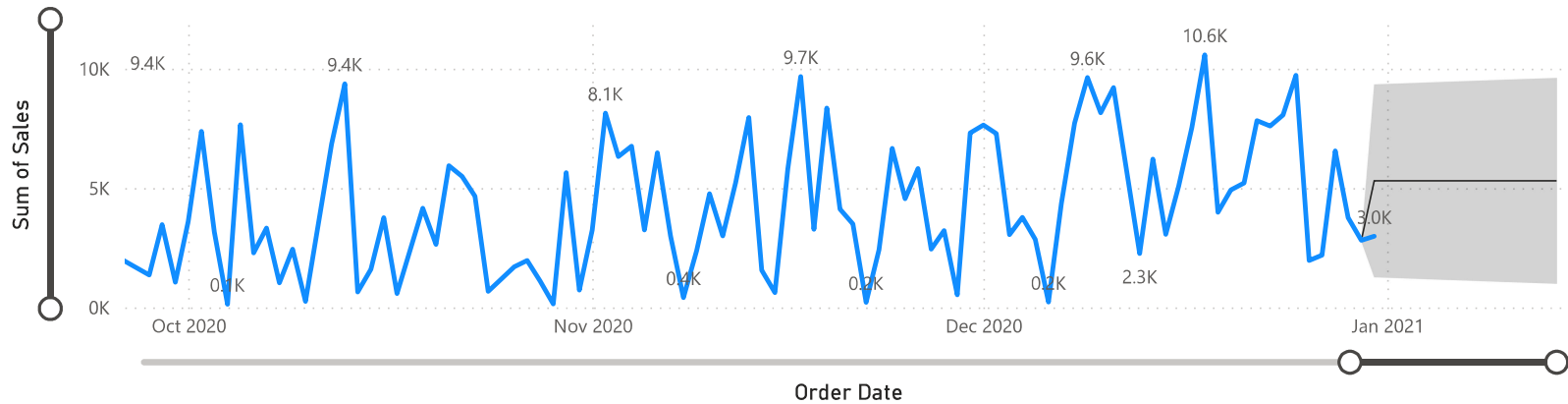


Royal Store Sales Forecasting for Next 15 Days

Sum of Sales by Order Date



Sum of Sales by Order Date



State

- ☐ Alabama
- ☐ Arizona
- ☐ Arkansas
- ☐ California
- ☐ Colorado
- ☐ Connecticut
- ☐ Delaware
- ☐ District of Columbia
- ☐ Florida
- ☐ Georgia
- ☐ Idaho
- ☐ Illinois
- ☐ Indiana
- ☐ Iowa
- ☐ Kansas
- ☐ Kentucky
- ☐ Louisiana
- ☐ Maine
- ☐ Maryland
- ☐ Massachusetts
- ☐ Michigan
- ☐ Minnesota
- ☐ Mississippi