



Summery

Overview

Details

State

All

Grade

All

Purpose

All

Total Loan Applications

38.6K

MTD MoM

4.3K 6.9%

Total Funded Amount

\$435.8M

MTD MoM

\$54.0M 13.0%

Total Amount Received

\$473.1M

MTD MoM

\$58.1M 15.8%

Average Interest Rate

12.0%

MTD MoM

12.4% 3.5%

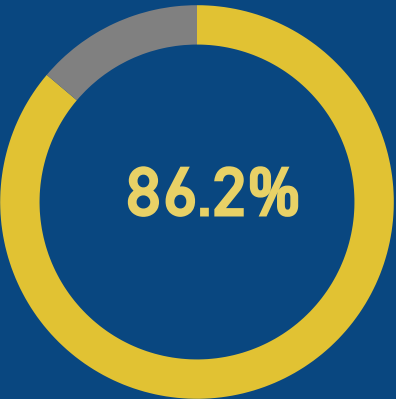
Average DTI

13.3%

MTD MoM

13.7% 2.7%

GOOD LOANS ISSUED



Good Loan Applications

33K

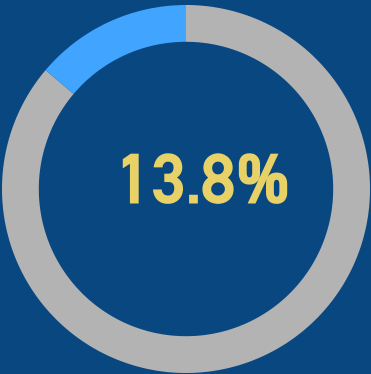
Good Loan Funded...

\$370.2M

Good Loan Received...

\$435.8M

BAD LOANS ISSUED



Bad Loan Applications

5K

Bad Loan Funded Amount

\$65.5M

Bad Loan Received...

\$37.3M

LOAN STATUS

Loan Status	Total Loan Applications	Total Funded Amount	Total Amount Received	MTD Funded Amount	MoM Total Amount Received	Average Interest Rate	Average Debt Income Ratio
Current	1098	\$1,88,66,500	\$2,41,99,914	\$39,46,625	32.73%	15.10%	14.7
Charged Off	5333	\$6,55,32,225	\$3,72,84,763	\$87,32,775	33.30%	13.88%	14.0
Fully Paid	32145	\$35,13,58,350	\$41,15,86,256	\$4,13,02,025	12.72%	11.64%	13.1
Grand Total	38576	\$43,57,57,075	\$47,30,70,933	\$5,39,81,425	15.84%	12.05%	13.3



Summery

Overview

Details

Select Measures

Total Loan Applica...

State

All

Grade

All

Goos Vs Bad Loan

All

Total Loan Applications

38.6K

MTD

MoM

4.3K

6.9%

Total Funded Amount

\$435.8M

MTD

MoM

\$54.0M

13.0%

Total Amount Received

\$473.1M

MTD

MoM

\$58.1M

15.8%

Average Interest Rate

12.0%

MTD

MoM

12.4%

3.5%

Average DTI

13.3%

MTD

MoM

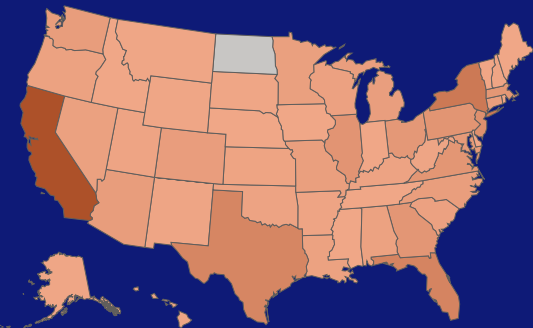
13.7%

2.7%

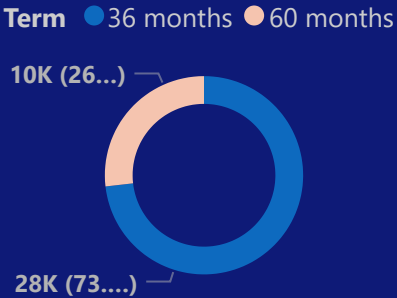
Total Loan Applications by Month



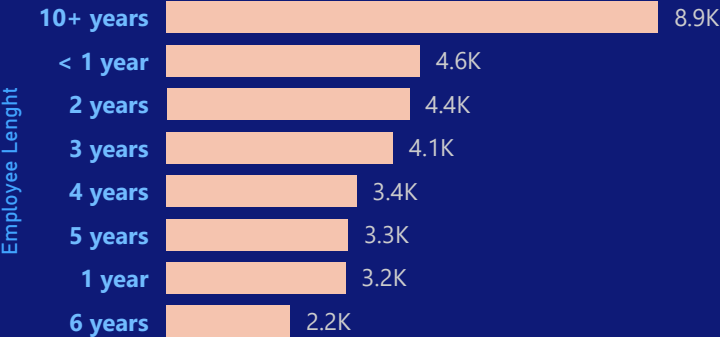
Total Loan Applications by State



Total Loan Applications by Term



Total Loan Applications by Employee Lenght



Total Loan Applications by Purpose



Total Loan Applications by Home Ownership





Summery

Overview

Details

State

All

Grade

All

Goos Vs Bad Loan

All

Total Loan Applications

38.6K

MTD

MoM

4.3K

6.9%

Total Funded Amount

\$435.8M

MTD

MoM

\$54.0M

13.0%

Total Amount Received

\$473.1M

MTD

MoM

\$58.1M

15.8%

Average Interest Rate

12.0%

MTD

MoM

12.4%

3.5%

Average DTI

13.3%

MTD

MoM

13.7%

2.7%

ID	Purpose	Home Ownership	Grade	Sub Grade	Issue Date	Funded Amount	Int Rate	Installment	Total Amount Received
65426	car	MORTGAGE	B	B1	09 August 2021	\$4,000	0.11	131.22	\$2,755
112245	car	RENT	A	A2	07 July 2021	\$5,000	0.07	155.38	\$5,594
120525	car	RENT	C	C3	07 August 2021	\$4,000	0.11	130.79	\$4,708
126392	car	MORTGAGE	A	A4	07 September 2021	\$10,000	0.08	313.67	\$10,435
196380	car	RENT	A	A4	08 January 2021	\$11,000	0.08	345.06	\$12,247
206181	car	RENT	A	A1	08 January 2021	\$3,500	0.07	108.27	\$3,863
207910	car	MORTGAGE	A	A2	08 January 2021	\$2,225	0.07	69.14	\$2,508
211723	car	OWN	C	C2	08 January 2021	\$8,000	0.11	262.26	\$2,135
219000	car	RENT	B	B1	08 January 2021	\$5,500	0.09	175.42	\$6,320
219070	car	RENT	B	B5	08 February 2021	\$6,000	0.10	194.91	\$6,982
226154	car	MORTGAGE	E	E1	08 January 2021	\$5,000	0.14	170.72	\$6,146
243406	car	MORTGAGE	B	B2	08 February 2021	\$6,000	0.10	192.93	\$6,945
253727	car	OWN	A	A5	08 February 2021	\$4,500	0.09	142.33	\$5,096
253987	car	RENT	C	C1	08 February 2021	\$3,000	0.11	98.26	\$3,498
266282	car	MORTGAGE	B	B2	08 February 2021	\$8,000	0.10	257.24	\$9,149
269289	car	MORTGAGE	A	A5	08 March 2021	\$10,000	0.09	316.28	\$11,340