

Credit Card Transaction Report

Total Revenue

55M

Total Interest

7.8M

Transaction Amount

45M

Transaction Count

656K

Card_Category Sum of Revenue Sum of Interest_Earned Sum of Annual_Fees

Blue	46139398	6495887.7	2685635
Silver	5586332	812081.3	187505
Gold	2454072	373784.2	56210
Platinum	1135608	161629.1	20665
Total	55315410	7843382.2	2950015

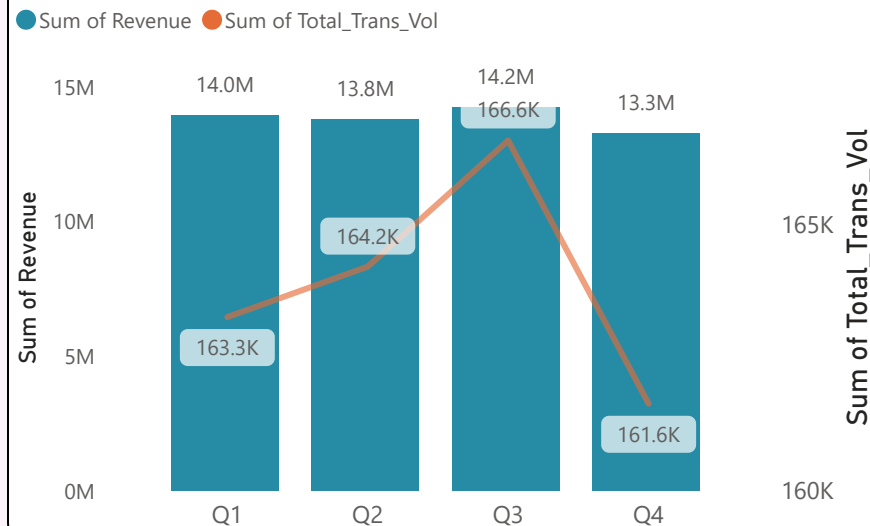
Q4

Q3

Q2

Q1

QTR Revenue and Total Trans count



Week_Start_Date

All

F

M

Low

Med

High

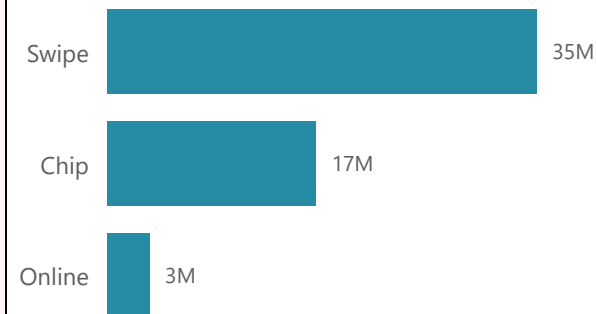
Silver

Blue

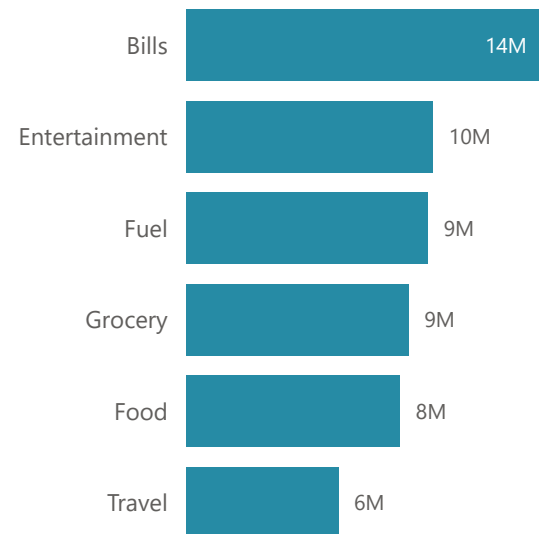
Gold

Platinum

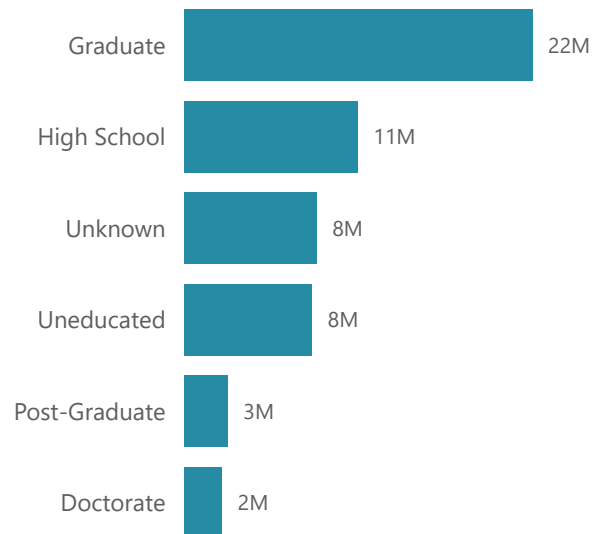
Revenue by Use Chip



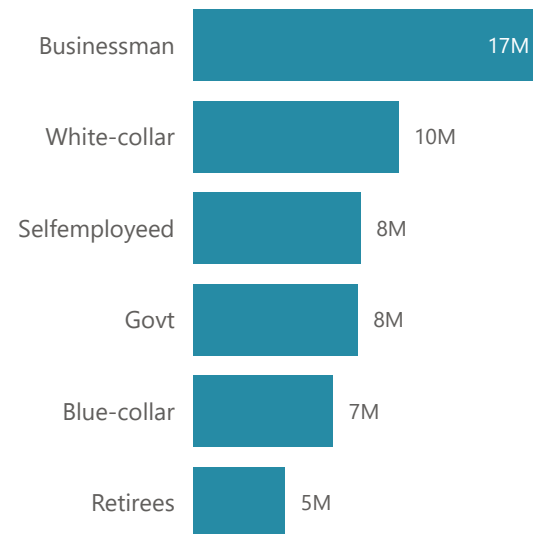
Revenue by Exp Type



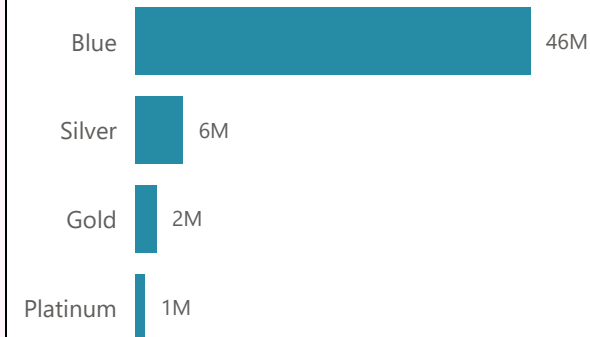
Revenue by Education



Revenue by Customer job



Revenue by Card Category



Credit Card Customer Report

Total Revenue

55M

Total Interest

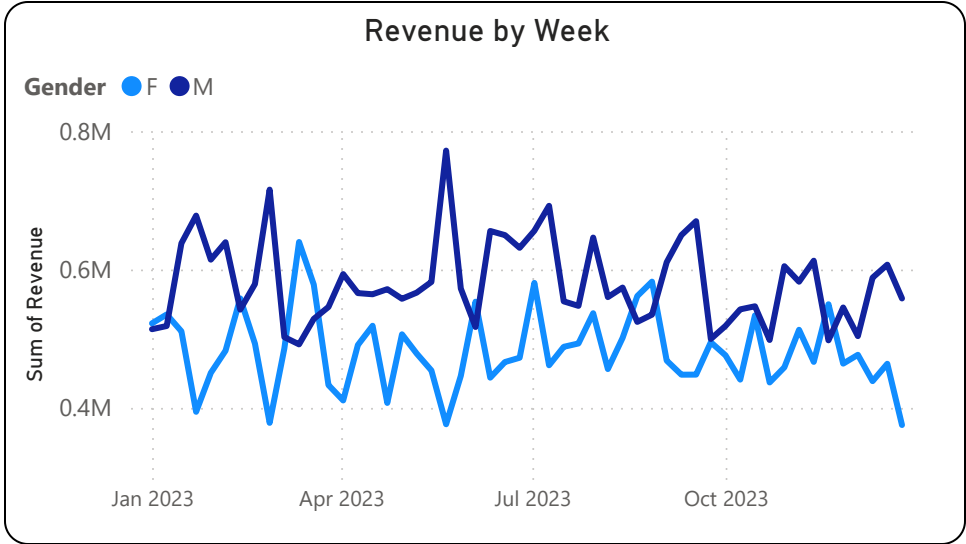
7.8M

Income

576M

CSS

3.19

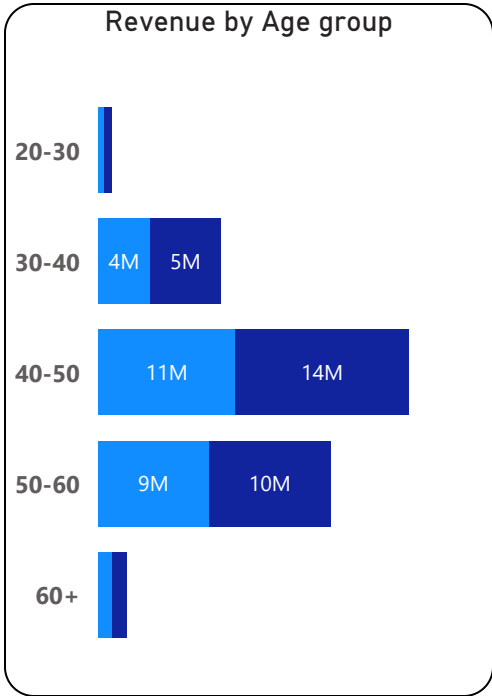


Q4

Q3

Q2

Q1



Week_Start_Date

All

Swipe

Chip

Silver

Blue

Gold

Platinum

F

739.07M

M

738.93M

Customer_Job	Sum of Revenue	Sum of Interest_Earned	Sum of Annual_Fees
Businessman	17387832	2539390.3	563030
White-collar	10114656	1441073.9	451840
Govt	8111701	1160016.4	443810
Selfemployeed	8261758	1119741.8	746990
Blue-collar	6904279	952800.6	462640
Retirees	4535184	630359.2	281705
Total	55315410	7843382.2	2950015

