


TWIN KING OF MATH

學生:梁嘉恬


指導老師: 許雅婷、錢達智 助教:黃宗民

HOW TO PLAY

鍵盤



滑鼠



GAME START

遊戲指引:

1. 此遊戲為個位數字1~9的算術遊戲
2. 左上方為玩家輸入數字之總和
3. 右上方為目前關卡以及答案
4. 只要與右方數字相同即可進入下一關

注意事項:

- 每個按鈕只能按一次
- 沒有先乘除後加減
- 無法連續按多個數字或符號

LEVEL:1

START

CLEAR

HINT

RULE

遊戲指引:

1. 此遊戲為個位數字1~9的算術遊戲
2. 左上方為玩家輸入數字之總和
3. 右上方為目前關卡以及答案
4. 只要與右方數字相同即可進入下一關

注意事項:

- 每個按鈕只能按一次
- 沒有先乘除後加減
- 無法連續按多個數字或符號

BUTTON

隨機產生
數字及符號

LEVEL:1

= 69

3

9

8

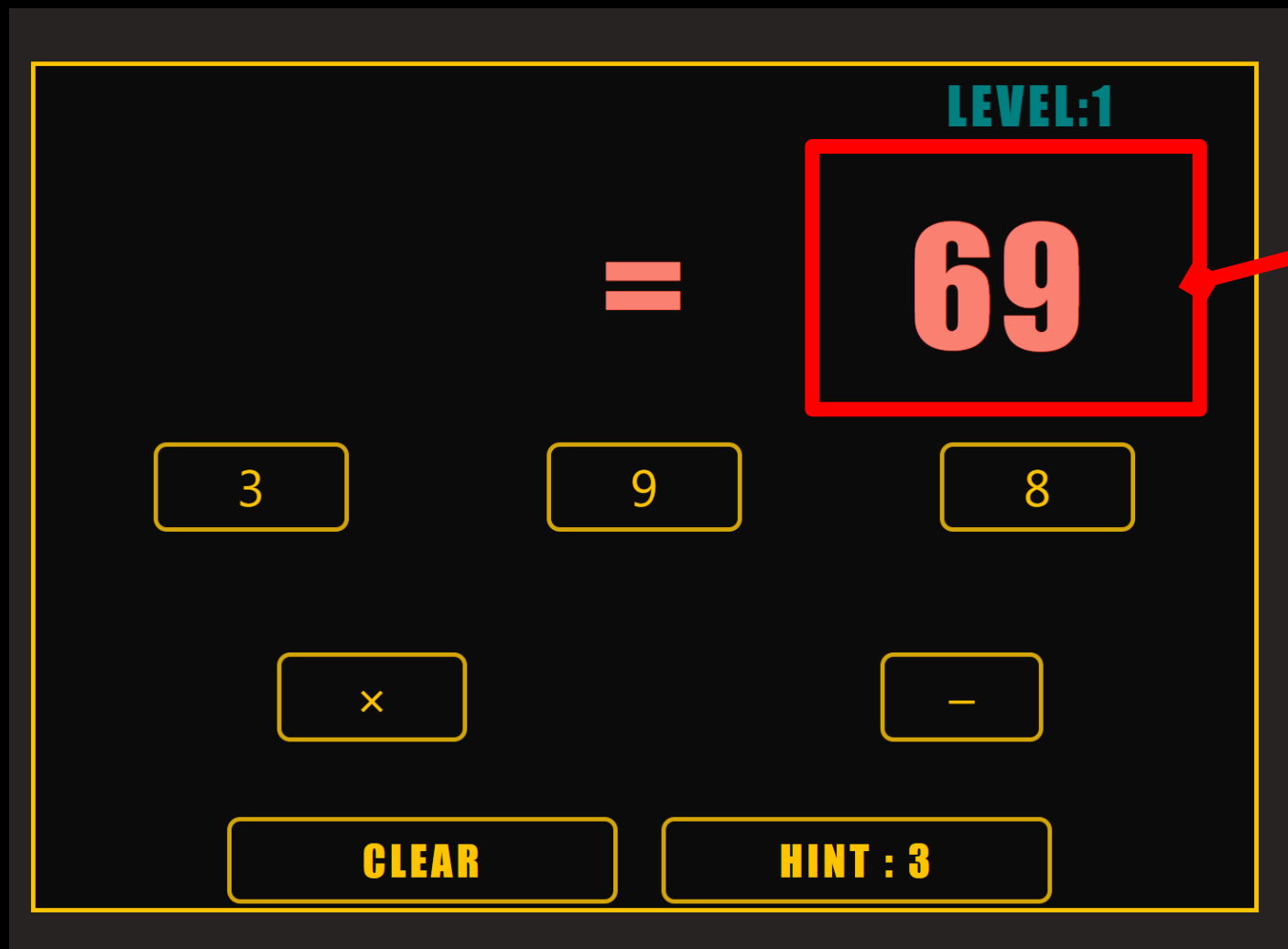
×

-

CLEAR

HINT : 3

SCREEN



由隨機產生的數字
及符號計算出的答案

SCREEN

玩家目前按的總和

The screenshot shows a game interface with a dark background and yellow borders. At the top right, it says "LEVEL:1" in teal. In the center, a large red "3" is displayed inside a red square, with a red arrow pointing to it from the left. To the right of the "3" is a red equals sign, and further right is a red "-1". Below the "3" is a grey button with the number "3". To the right of this button are two yellow buttons with the numbers "5" and "9". Below the "3" button is a yellow button with a plus sign "+". To the right of the plus button is a yellow button with a minus sign "-". At the bottom left is a yellow button labeled "CLEAR". At the bottom right is a yellow button labeled "HINT : 3".

LEVEL:1

3 = -1

3 5 9

+ -

CLEAR HINT : 3

SCREEN

無法按下後的數字
第二次

LEVEL:1

3 = -1

3 5 9

+ -

CLEAR HINT : 3



LEVEL

LEVEL:1

= 69

3

9

8

×

-

CLEAR

HINT : 3

隨著關卡越後面
難度越高

LEVEL:5

= 280

3

4

7

7

×

+

×

CLEAR

HINT : 3

LEVEL

LEVEL:10

=

-18

7

4

8

4

5

-

-

-

-

CLEAR

HINT : 3

HINT

LEVEL:1

= 69

3

9

8

×

-

CLEAR

HINT : 3

提示可使用次數為三次

HINT

LEVEL:1

= 24

8

2

5

—

×

CLEAR

HINT : 3

GAME START

THANK

YOU

FOR

LISTENING