



July 24, 2023

Sample Data Data Analysis

table of contents

Location Map



Location Map | Green = Active | Red = Inactive

Are any locations missing? Click the map above to review location addresses and ensure everything is where it should be.

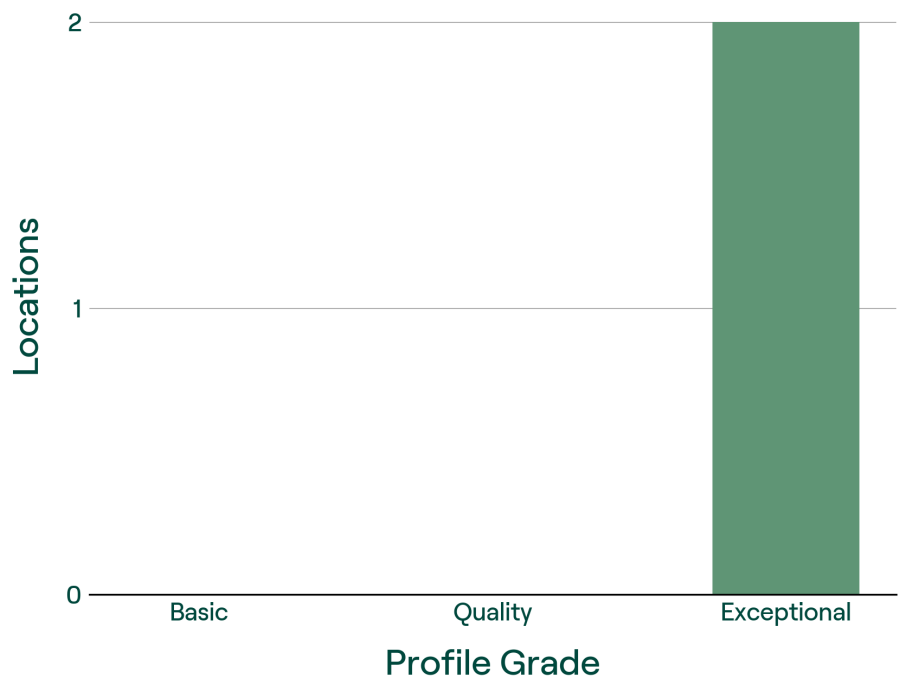
Network Overview

Level	Active	Inactive	Total
Organization	1	0	1
Location	2	0	2
Program	17	0	17

Setting the inactive or unapproved statuses means some locations or programs won't show up on the map, which means clients won't see them. Currently, all locations in this Network will be visible **to neighbors searching for food. Click here to review these!**

Profile Completeness

Vivory uses an internal scoring algorithm to grade a locations completeness, separating locations into three tiers (basic, quality, and exceptional). Increasing profile completeness **allows locations to access the full range of Vivory features** and assists neighbors in finding the resources they need.



Click the graph above to view the complete list of profile grades.

Highest and Lowest Graded Profiles

Highest Graded			Lowest Graded		
Location	Points	Tier	Location	Points	Tier
1993	69	Exceptiona...	1992	66	Exceptiona...
1992	66	Exceptiona...	1993	69	Exceptiona...

On the right are the **location profiles with the lowest completion grades**. Consider adding more information to these locations to increase their score.

Vivory Contact Information

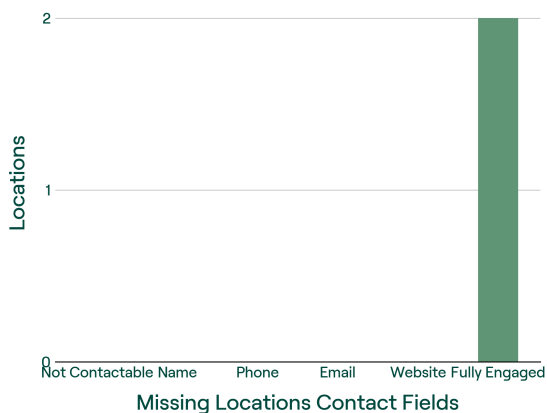
Vivory needs organization contact information to allow Organizations to claim their profiles. This isn't public information, but **pantry administrators won't be able to control their online presence** without it.



Public Contact Information

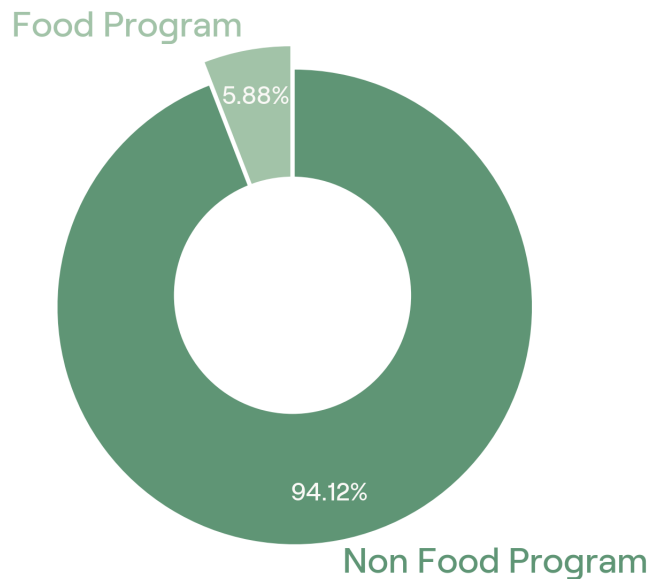
All locations and programs contain at least one piece of public contact information. Public contact information includes a name, phone number, email, and website.

Missing Location and Program Contact Information



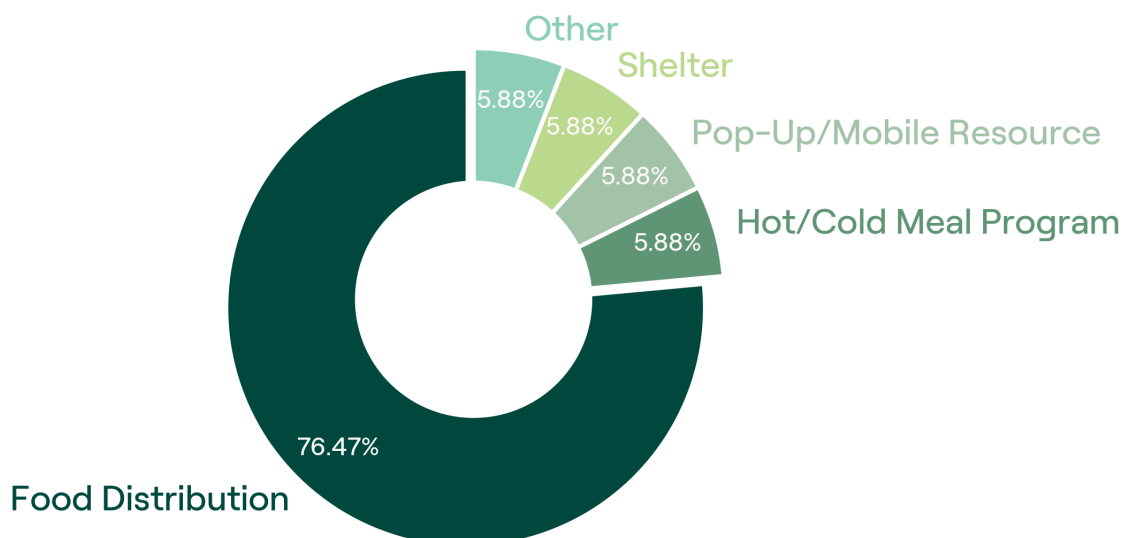
Program Types

Below is **your Network's split between Food Programs and Non-Food Programs**. Does this graph appear to be missing some programs? To review all Programs and their Program Types, click the graph below.



The Food Program slice can be broken down further into a few food program types. The graph below states that **76.5% of your Network's programs are in food distribution**. To review these Food Programs, click the chart below.

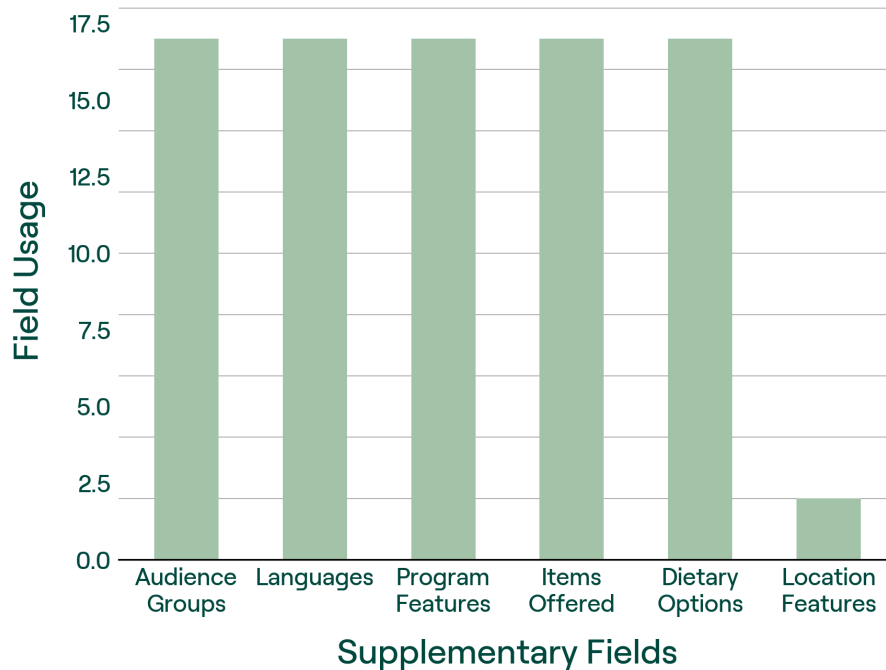
Food Program Breakdown In Network



Filter Fields

Many filters are available to help distinguish your Network's wide variety of programs. The graph below shows the usage for each program filter.

Consider increasing the use of Location Features and Audience Groups to help neighbors find programs that match their needs. Click the chart below to view all of the programs with filters.



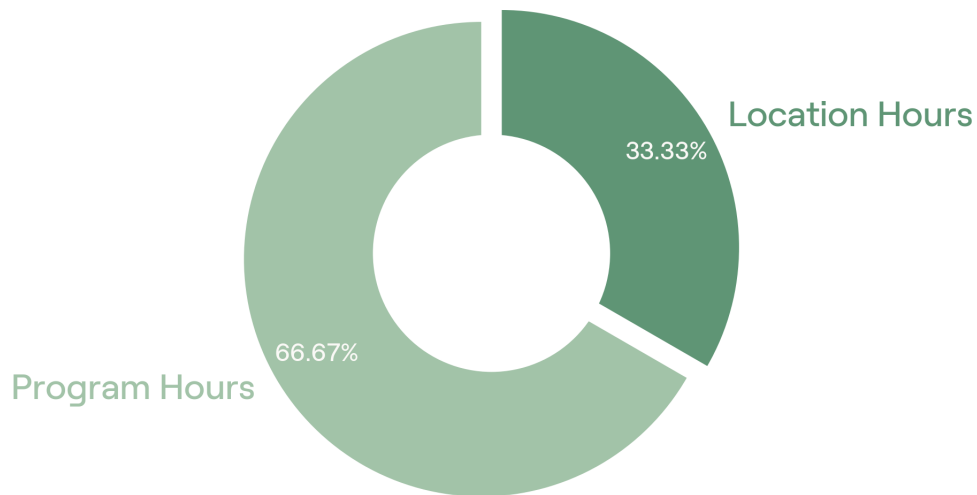
Recommended Filter Options

Below are some of the **most common Program Filters across the Vivory Network**. Consider adding these filters to your programs to increase their distinguishability. Click [here](#) to view the full range of filters.

Audience	L. Features	P. Features	Items	Dietary
Older Adults...	Seating in W...	Grocery/Clie...	Dairy	Gluten Free
Teenagers / ...	Wheelchair A...	Home Deliver...	Eggs	Vegan
Children / Y...	Restrooms Av...	Pre-Packed B...	Meat	Vegetarian
Veterans	Parking Avai...	Prepared Foo...	Fruits & Veg...	Other
LGBTQ+	Air Conditio...	Other	Shelf-Stable...	Halal

Network Hours Overview

The graph below shows the usage between location and program hours. Location hours describe the **hours open for the physical establishment**, while program hours represent the **hours the program is actively providing its service**.



Network Hour Type Usage

The wide variety in frequencies between hours can be challenging to store in a database. **Vivory uses Hour Types to distinguish the different ways to represent hours to remedy this.** Below are the usages of these hour types at the location and program levels.

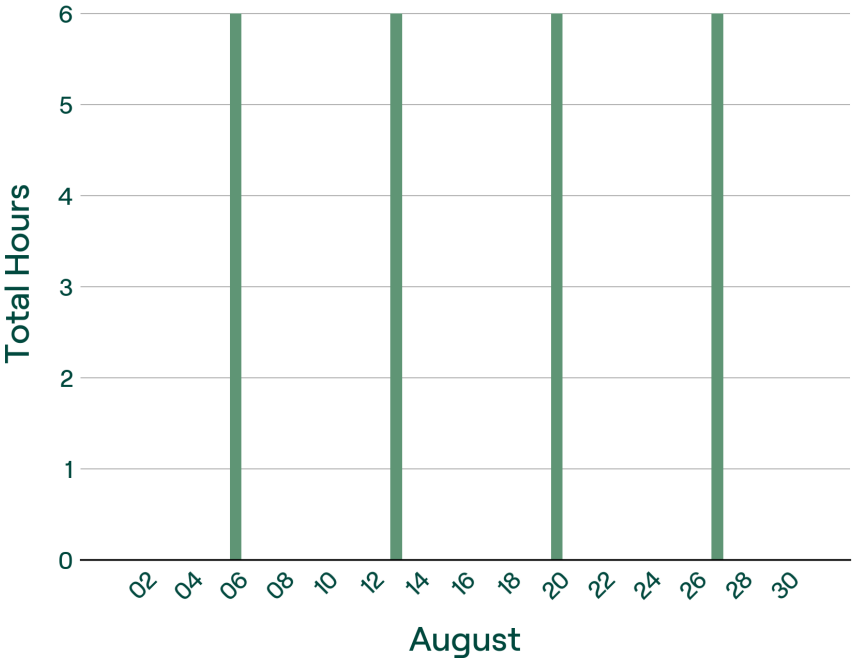
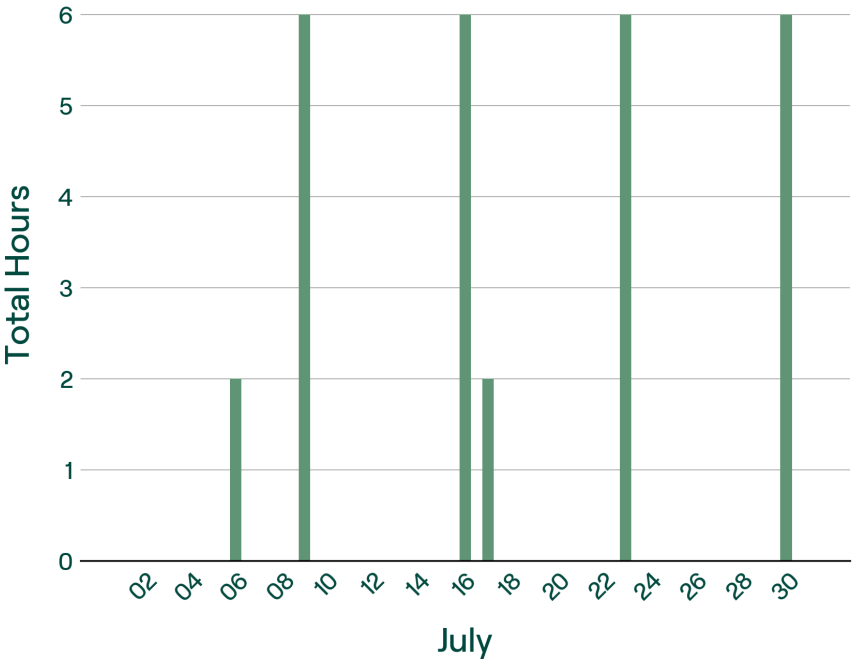
Hour Type	Location Usage	Program Usage
Weekly	1	0
Every Other Week	0	1
Week of Month	0	1
Day of Month	0	1

The following pages will dive deeper into the Network's location and program hours for the upcoming months.

Location Hours Preview

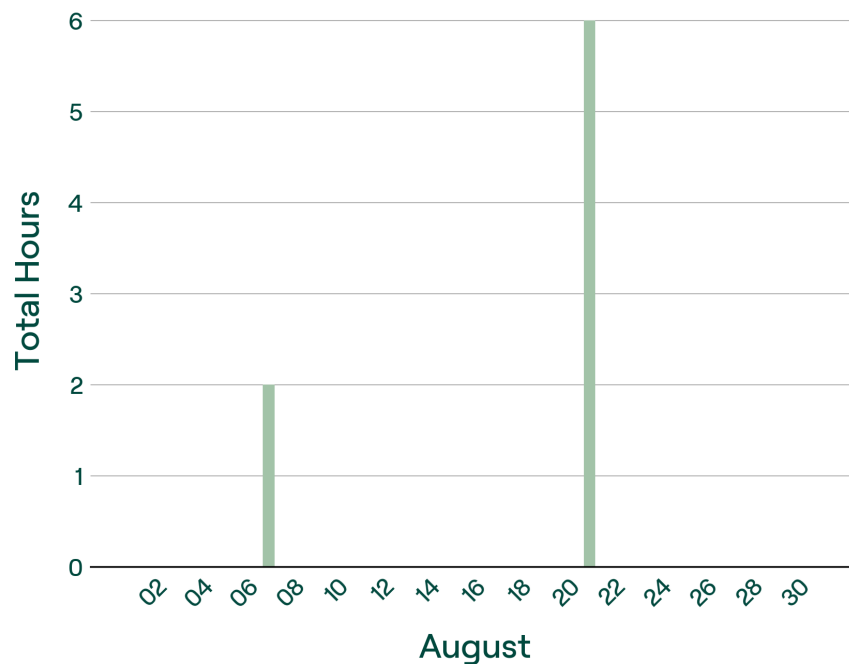
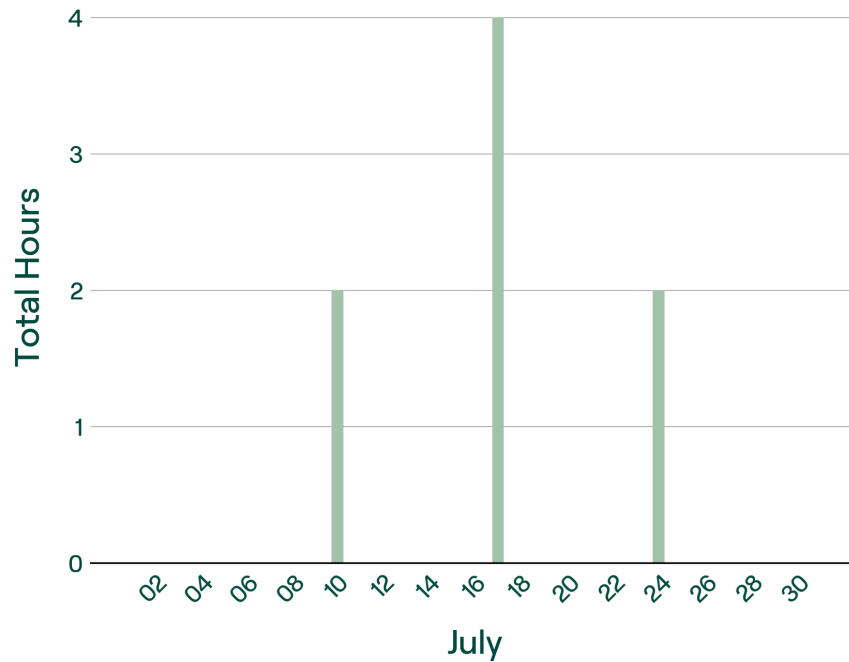
The charts below show the total hours open for all locations in **July and August**. See an anomaly in the data? To review all location hours in detail, click the graph below.

Sample Hour Totals Per Day



Program Hours Preview

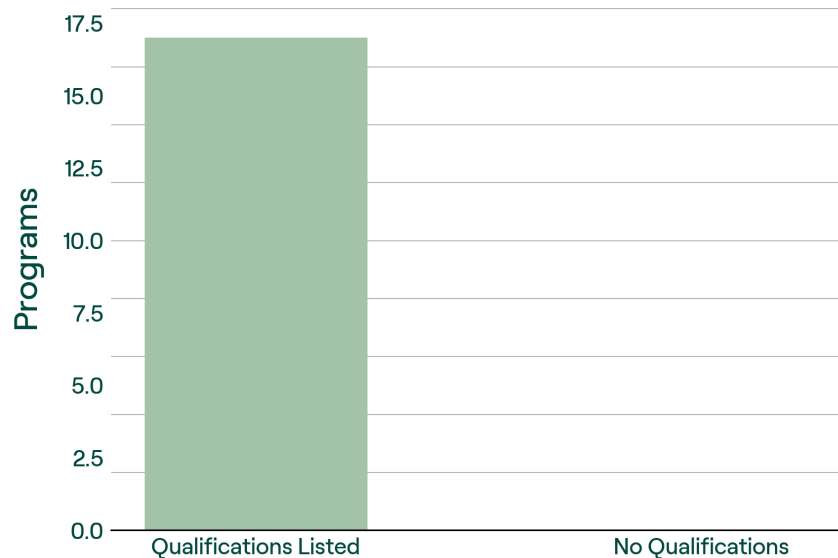
Sample Hour Totals Per Day



Above are the **total hours for all programs in the Network**. Please ensure that these hours accurately reflect the program's operational hours by clicking the image above.

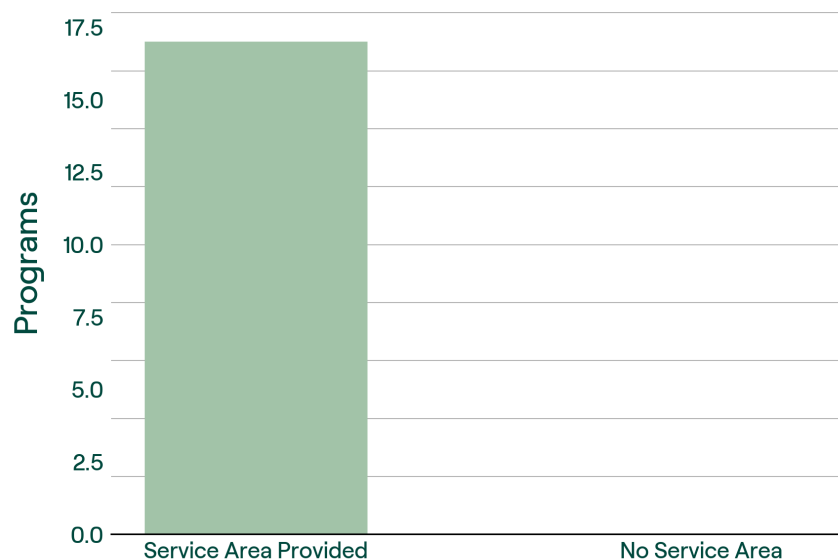
Missing Program Qualifications

The graph below shows the usage of Program Qualifications in this Network. Program Qualifications help neighbors determine if they qualify for this program's services. To review the programs without qualifications, click the graph below.



Missing Program Service Areas

Neighbors use Program Service Areas to determine if they are within range to qualify for the program's service. To review all program service areas, click the above image.



THIS PAGE INTENTIONALLY LEFT BLANK

Appendix A - Organization List

Organization ID	Name	Address	Status
915191	Greendale Community ...	392 Edgeworth St.	Active

Appendix B - Location List

Location ID	Name	Address	Status
1992	Greendale South Cafe...	391 Edgeworth St.	Active
1993	Greendale South Cafe...	391 Edgeworth St.	Active

Appendix C – Program List

Program ID	Name	Location ID	Status
PANTRY03	Sunday Dinner	1992	Active
PANTRY17	Monday Lunch	1993	Active
PANTRY16	Monday Lunch	1993	Active
PANTRY15	Monday Lunch	1993	Active
PANTRY14	Monday Lunch	1993	Active
PANTRY13	Monday Lunch	1993	Active
PANTRY12	Monday Lunch	1993	Active
PANTRY18	Monday Lunch	1993	Active
PANTRY11	Monday Lunch	1993	Active
PANTRY09	Monday Lunch	1993	Active
PANTRY08	Monday Lunch	1993	Active
PANTRY07	Monday Lunch	1993	Active
PANTRY06	Monday Lunch	1993	Active
PANTRY05	Monday Lunch	1993	Active
PANTRY04	Monday Lunch	1993	Active
PANTRY10	Monday Lunch	1993	Active
PANTRY19	Monday Lunch	1993	Active

Appendix D – Program Profile Completion List

Location	Points	Tier
1993	69	Exceptional
1992	66	Exceptional

Appendix E – Organization Contact Information

Organization ID	Name	Email	Phone
915191	Craig Pelton	pelton@deanmail.com	555-555-5555

Appendix F - Location Contact Information

Location ID	Name	Email	Phone	Website
1992	Craig Pelton	pelton@deanm...	555-555-5555	https://gree...
1993	Craig Pelton	pelton@deanm...	555-555-5555	https://gree...

Appendix G – Program Contact Information

Program ID	Name	Email	Phone
PANTRY03	Craig Pelton	pelton@deanmail.com	555-555-5555
PANTRY04	Hobert Rawthorne	greendalepantry@gree...	333-333-3333
PANTRY05	Hobert Rawthorne	greendalepantry@gree...	333-333-3333
PANTRY06	Hobert Rawthorne	greendalepantry@gree...	333-333-3333
PANTRY07	Hobert Rawthorne	greendalepantry@gree...	333-333-3333
PANTRY08	Hobert Rawthorne	greendalepantry@gree...	333-333-3333
PANTRY09	Hobert Rawthorne	greendalepantry@gree...	333-333-3333
PANTRY10	Hobert Rawthorne	greendalepantry@gree...	333-333-3333
PANTRY11	Hobert Rawthorne	greendalepantry@gree...	333-333-3333
PANTRY12	Hobert Rawthorne	greendalepantry@gree...	333-333-3333
PANTRY13	Hobert Rawthorne	greendalepantry@gree...	333-333-3333
PANTRY14	Hobert Rawthorne	greendalepantry@gree...	333-333-3333
PANTRY15	Hobert Rawthorne	greendalepantry@gree...	333-333-3333
PANTRY16	Hobert Rawthorne	greendalepantry@gree...	333-333-3333
PANTRY17	Hobert Rawthorne	greendalepantry@gree...	333-333-3333
PANTRY18	Hobert Rawthorne	greendalepantry@gree...	333-333-3333
PANTRY19	Hobert Rawthorne	greendalepantry@gree...	333-333-3333

Appendix H – Program Type

Program ID	Program Type	Type Specification
PANTRY03	Food Program	Food Distribution
PANTRY04	Case Management Services	Hot/Cold Meal Program
PANTRY05	Child Care Assistance	Pop-Up/Mobile Resource
PANTRY06	Domestic Violence Assistance	Other
PANTRY07	Drug & Alcohol Assistance	Shelter
PANTRY08	Educational Courses/Classes	Food Distribution
PANTRY09	Employment Services/Workforc...	Food Distribution
PANTRY10	Healthcare Screenings/Referr...	Food Distribution
PANTRY11	Housing Assistance	Food Distribution
PANTRY12	Legal Assistance	Food Distribution
PANTRY13	Mental Health Services	Food Distribution
PANTRY14	Nutrition Education/Services	Food Distribution
PANTRY15	Tax/Financial Support	Food Distribution
PANTRY16	Transportation Assistance	Food Distribution
PANTRY17	Public Benefits Assistance	Food Distribution
PANTRY18	Other	Food Distribution
PANTRY19	Distribution of Non-Food It...	Food Distribution

Appendix I – Program Audience

Program ID	Program Audience
PANTRY03	Teenagers / Young Adults;LGBTQ+
PANTRY04	LGBTQ+
PANTRY05	LGBTQ+
PANTRY06	LGBTQ+
PANTRY07	LGBTQ+
PANTRY08	LGBTQ+
PANTRY09	Older Adults / Seniors
PANTRY10	Teenagers / Young Adults
PANTRY11	Households with Children / Youth
PANTRY12	Veterans
PANTRY13	LGBTQ+
PANTRY14	Immigrants
PANTRY15	Unhoused
PANTRY16	Homebound
PANTRY17	Persons with Disabilities
PANTRY18	People Managing Chronic Health Conditions
PANTRY19	Immigrants

Appendix K – Program Languages Spoken

Program ID	Program Languages
PANTRY03	English;Spanish
PANTRY04	Arabic; Braille; Chinese (Mandarin, Cantonese); En...
PANTRY05	French
PANTRY06	French
PANTRY07	French
PANTRY08	French
PANTRY09	French
PANTRY10	French
PANTRY11	French
PANTRY12	French
PANTRY13	French
PANTRY14	French
PANTRY15	French
PANTRY16	French
PANTRY17	French
PANTRY18	French
PANTRY19	French

Appendix L – Program Features

Program ID	Program Features
PANTRY03	Grocery / Client Choice
PANTRY04	Home Delivery Service
PANTRY05	Pre-Packed Boxes / Bags
PANTRY06	Outdoor Seating
PANTRY07	Other
PANTRY08	Curbside Pickup / Drive Through
PANTRY09	Pet Food/Supplies
PANTRY10	Online Ordering
PANTRY11	Lifting / Carrying Assistance
PANTRY12	Reservations
PANTRY13	Transportation Assistance
PANTRY14	Indoor Service
PANTRY15	Outdoor Service
PANTRY16	Indoor Service
PANTRY17	Indoor Service
PANTRY18	Indoor Service
PANTRY19	Indoor Service

Appendix M – Program Items Offered

Program ID	Items Offered
PANTRY03	Dairy
PANTRY04	Eggs
PANTRY05	Meat
PANTRY06	Fruits & Vegetables
PANTRY07	Shelf-Stable / Non-Perishable Goods
PANTRY08	Other
PANTRY09	Prepared Food / Grab and Go
PANTRY10	Toiletries / Hygiene Products
PANTRY11	Pet Food / Supplies
PANTRY12	Diapers
PANTRY13	Household Products
PANTRY14	Sit Down Meals
PANTRY15	Dairy
PANTRY16	Dairy
PANTRY17	Dairy
PANTRY18	Dairy
PANTRY19	Dairy

Appendix N – Program Dietary Options

Program ID	Program Dietary Options
PANTRY03	Gluten Free
PANTRY04	Vegan
PANTRY05	Vegetarian
PANTRY06	Other
PANTRY07	Halal
PANTRY08	Kosher
PANTRY09	Ground or Pureed
PANTRY10	Gluten Free
PANTRY11	Gluten Free
PANTRY12	Gluten Free
PANTRY13	Gluten Free
PANTRY14	Gluten Free
PANTRY15	Gluten Free
PANTRY16	Gluten Free
PANTRY17	Gluten Free
PANTRY18	Gluten Free
PANTRY19	Gluten Free

Appendix O – Program Filters Available

Audience	L. Features	P. Features	Items	Dietary
Older Adults...	Seating in W...	Grocery/Clie...	Dairy	Gluten Free
Teenagers / ...	Wheelchair A...	Home Deliver...	Eggs	Vegan
Children / Y...	Restrooms Av...	Pre-Packed B...	Meat	Vegetarian
Veterans	Parking Avai...	Prepared Foo...	Fruits & Veg...	Other
LGBTQ+	Air Conditio...	Other	Shelf-Stable...	Halal
Immigrants	Near Public ...	Curbside Pic...	Other	Kosher
Unhoused	Wi-Fi Availa...	Pet Food/Sup...	Prepared Foo...	Ground or Pu...
Homebound	Safe Space	Online Order...	Toiletries /...	null
Persons with...	null	Lifting / Ca...	Pet Food / S...	null
People Manag...	null	Reservations	Diapers	null
Adults	null	Transportati...	Household Pr...	null
null	null	Indoor Servi...	Sit Down Mea...	null

Appendix P - Location Hours Information

Location ID	Hour Type	Opened	Closed	Day	Frequency
1992	Location	9:30	11:30	Sunday	Weekly
1992	Location	13:00	15:00	Sunday	Weekly
1992	Location	17:00	19:00	Sunday	Weekly
1993	Location	11:00	13:00	2023-05-13	Date Speci...

Appendix Q – Program Hours Information

Program ID	Hour Type	Opened	Closed	Day	Frequency
PANTRY04	Program	10:00	11:00	Monday	Day of Mon...
PANTRY04	Program	14:00	15:00	Monday	Day of Mon...
PANTRY06	Program	10:00	11:00	Monday	Week of Mo...
PANTRY06	Program	14:00	15:00	Monday	Week of Mo...
PANTRY07	Program	10:00	11:00	Monday	Every Othe...
PANTRY07	Program	14:00	15:00	Monday	Every Othe...
PANTRY08	Program	10:00	11:00	Monday	Call for H...
PANTRY08	Program	14:00	15:00	Monday	Call for H...

Appendix R – Program Qualifications

Program ID	Program Qualifications
PANTRY03	Only open to Greendale Community College students ...
PANTRY04	Only open to Greendale Community College students ...
PANTRY05	Only open to Greendale Community College students ...
PANTRY06	Only open to Greendale Community College students ...
PANTRY07	Only open to Greendale Community College students ...
PANTRY08	Only open to Greendale Community College students ...
PANTRY09	Only open to Greendale Community College students ...
PANTRY10	Only open to Greendale Community College students ...
PANTRY11	Only open to Greendale Community College students ...
PANTRY12	Only open to Greendale Community College students ...
PANTRY13	Only open to Greendale Community College students ...
PANTRY14	Only open to Greendale Community College students ...
PANTRY15	Only open to Greendale Community College students ...
PANTRY16	Only open to Greendale Community College students ...
PANTRY17	Only open to Greendale Community College students ...
PANTRY18	Only open to Greendale Community College students ...
PANTRY19	Only open to Greendale Community College students ...

Appendix S – Program Service Areas

Program ID	Program Service Area
PANTRY03	County: Greendale; Zip Code: 10023/40192
PANTRY04	County: Greendale; Zip Code: 10023/40192
PANTRY05	County: Greendale; Zip Code: 10023/40192
PANTRY06	County: Greendale; Zip Code: 10023/40192
PANTRY07	County: Greendale; Zip Code: 10023/40192
PANTRY08	County: Greendale; Zip Code: 10023/40192
PANTRY09	County: Greendale; Zip Code: 10023/40192
PANTRY10	County: Greendale; Zip Code: 10023/40192
PANTRY11	County: Greendale; Zip Code: 10023/40192
PANTRY12	County: Greendale; Zip Code: 10023/40192
PANTRY13	County: Greendale; Zip Code: 10023/40192
PANTRY14	County: Greendale; Zip Code: 10023/40192
PANTRY15	County: Greendale; Zip Code: 10023/40192
PANTRY16	County: Greendale; Zip Code: 10023/40192
PANTRY17	County: Greendale; Zip Code: 10023/40192
PANTRY18	County: Greendale; Zip Code: 10023/40192
PANTRY19	County: Greendale; Zip Code: 10023/40192

