



EXPLORE ME

57980

TOTAL CONTACTS MADE IN MARKET 1

5176

TOTAL CONTACTS MADE IN MARKET 2

22023

TOTAL CONTACTS MADE IN MARKET 3



NEXT PAGE



HOME PAGE

64939

TOTAL 1 CONTACTS

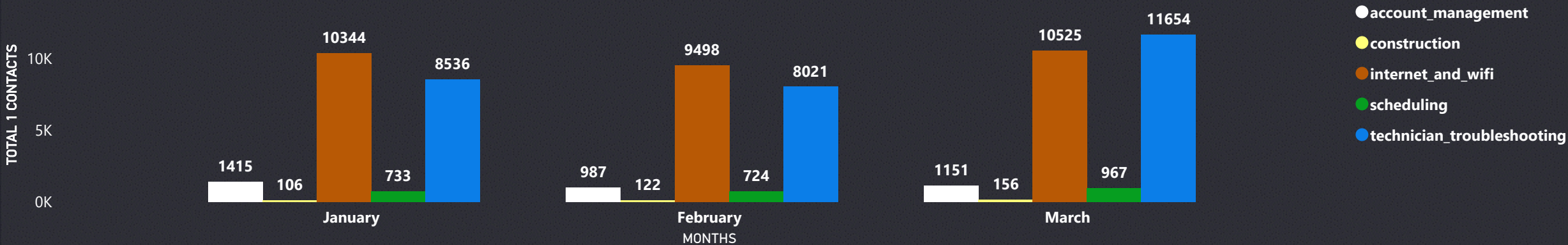
PROBLEM TYPE

All

DAY

All

FIRST CALL CONTACTS BY PROBLEM TYPE



CONTACTS BY THE DAYS AND MONTHS

Year	Month	Day	1_contacts	2_contacts	3_contacts	4_contacts	5_contacts	6_contacts	7_contacts	8_contacts
2022	January	1	386	28	25	14	16	7	7	8
2022	January	2	396	31	18	37	13	10	4	9
2022	January	3	983	62	62	39	34	23	17	28
2022	January	4	806	73	50	36	26	15	25	29
2022	January	5	844	74	38	15	21	32	15	17
2022	January	6	989	66	36	19	34	34	23	25



➔ NEXT PAGE

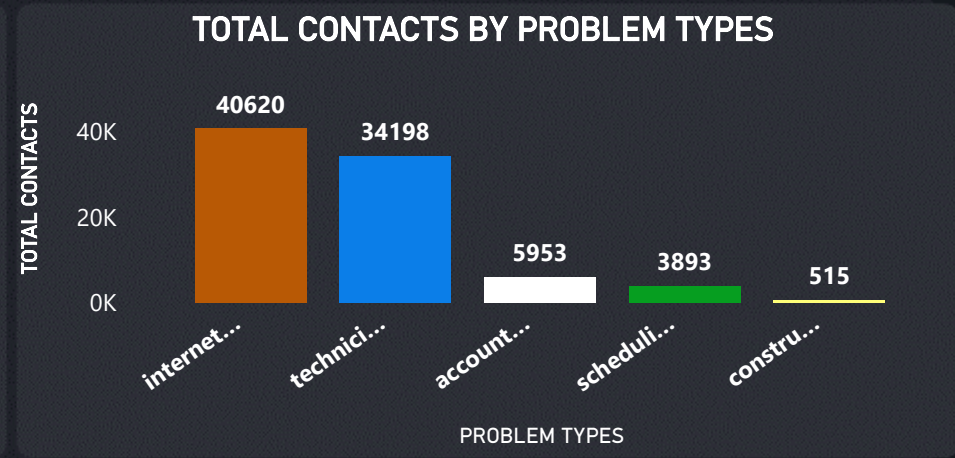
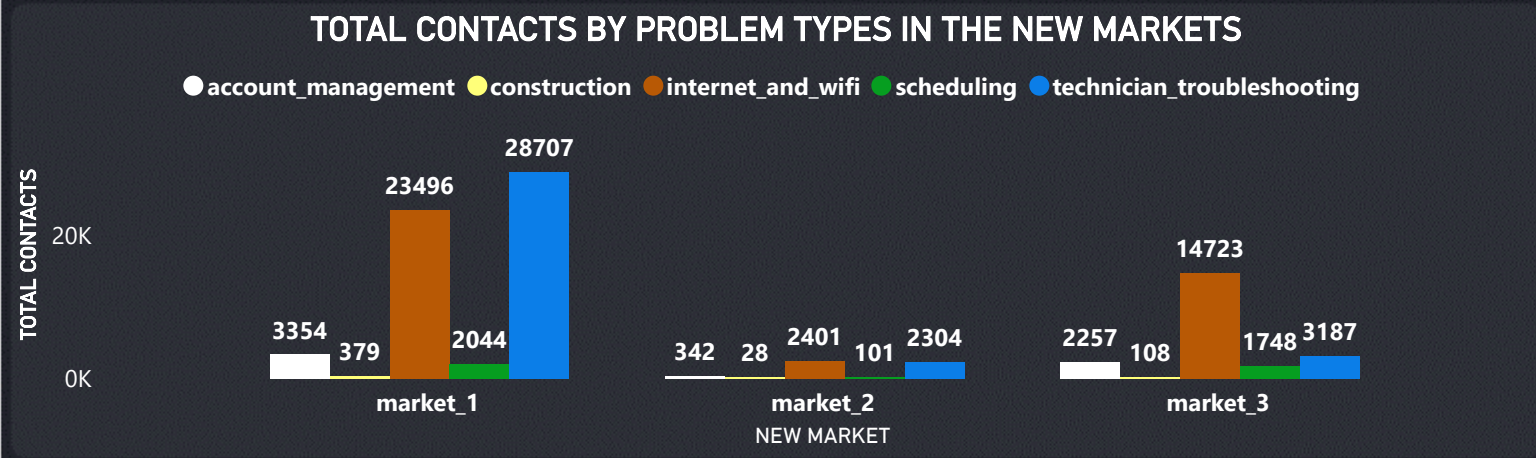
⬅ PREVIOUS PAGE

85179
TOTAL NO OF CONTACTS

MARKET 1 TOTAL CONTACTS
57980
MARKET 2 TOTAL CONTACTS
5176

MARKET 3 TOTAL CONTACTS
22023

NEW MARKET
All
PROBLEM TYPE
All



CONTACTS BY THE PROBLEM TYPES IN EACH MARKETS									
new_market	problem_type	1_contacts	2_contacts	3_contacts	4_contacts	5_contacts	6_contacts	7_contacts	8_contacts
market_1	account_management	2504	221	136	106	114	97	86	90
market_2	account_management	290	14	11	9	4	4	7	3
market_3	account_management	759	267	240	225	207	201	181	177
market_1	construction	284	23	15	16	14	9	10	8
market_2	construction	20	2	1	2	0	2	1	0
market_3	construction	80	8	5	4	2	2	3	4
market_1	internet_and_wifi	17527	1806	1043	788	645	640	524	523
market_2	internet_and_wifi	2005	141	77	45	37	39	27	30
market_3	internet_and_wifi	10825	1363	718	476	363	344	324	300

← PREVIOUS PAGE

HOME PAGE

TOTAL CONTACTS IN JANUARY

27331

TOTAL CONTACTS IN FEBRUARY

25789

TOTAL CONTACTS IN MARCH

32059

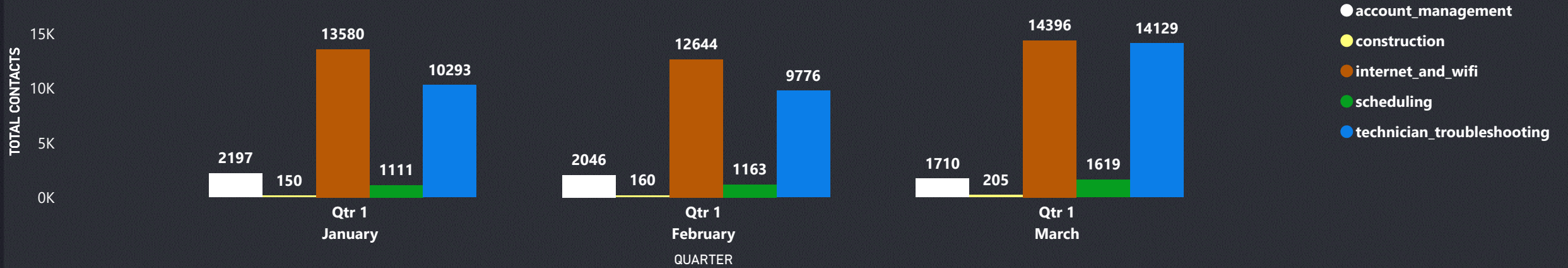
PROBLEM TYPE

All

NEW MARKET

All

TOTAL CONTACTS BY MONTHS IN QUARTER 1



TOTAL CONTACTS BY MONTHS IN QUATER 1 FOR THE NEW MARKETS

