

---

---

# Restaurant Management System

USING Django Framework

By Chinmay Jain

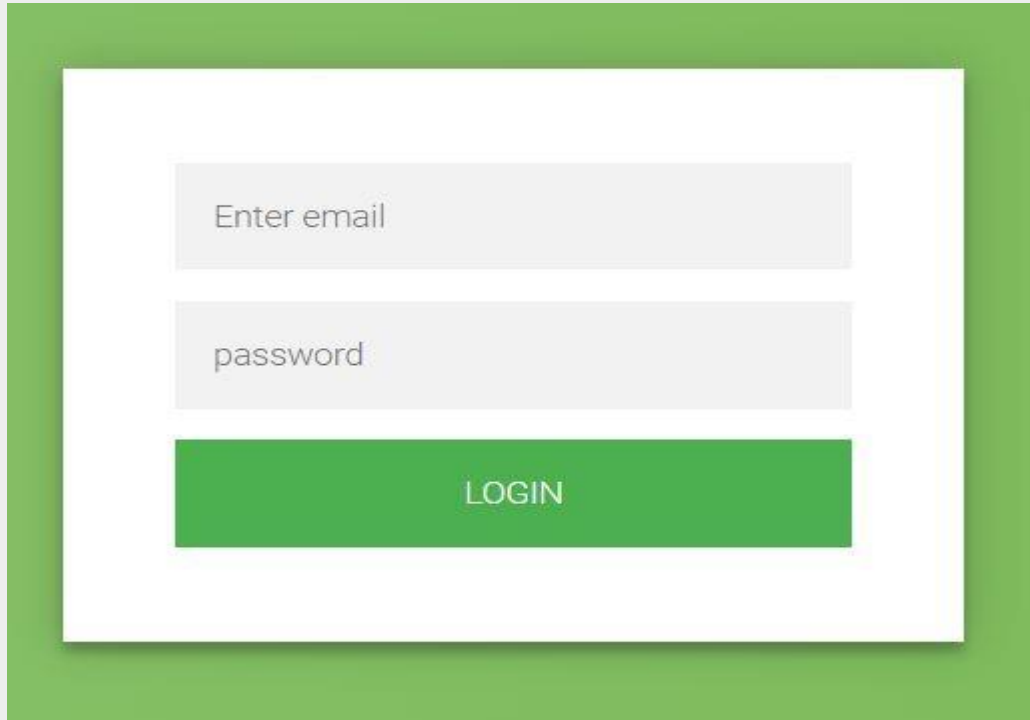
---

---

# Framework and Technology:

- Django
  - Django is easy to learn
  - Faster compared to other Frameworks
  - Django is the Python Framework which is an easy language to use
  -
- SQL
  - Easy to handle Databases and Fetch data
- Bootstrap
  - For the Designing of the Web Page of the system

## SIGNUP SCREEN :Superuser Signs up using credentials



The image shows a login form within a green rectangular frame. The form itself is a white rectangle with a subtle drop shadow. It contains three elements: a light gray input field with the placeholder text 'Enter email', a second light gray input field with the placeholder text 'password', and a solid green button with the text 'LOGIN' in white capital letters.

The Superuser who manages logins into the management system .

# Management Operations

## Restaurant Management System

Menu Actions

Customer Service

Restaurant Analysis

Profit Analysis

Staff Management

Sign Out

**In Menu Action sections, Items and their data is displayed.**

ID	ITEMNAME	PRICE
1	Wada Pav	12
2	Thali	120
3	Cake	80

Add

Delete

Update

GoBack


## Restaurant Management System

Enter item

Enter Price

Enter Raw material Cost

ADD ITEM



The Item and its data is added in this section.

This Added item is displayed in the list of menus.

In a similar way, update works .  
In Delete command we have to select the item from the list .

# Billing Page *Service customer page*

Enter:

Quantity:

Item_Id	Name	Rate	Quantity	Amount	Profit
3	Pasta	120	1	120	60
4	Pizza	180	2	360	120
5	Thali	120	1	120	50

Here the bill is created of the items ordered .

# Staff Management Section

ID	Name	Salary	Contact No
1	chinmay	100	1010203040
2	saharsh	200	9080706050
3	sujith	150	8888333374
4	mukesh	600	6764839234
5	bobby	200	9876345201
6	jango	400	9876543201
7	Peter	220	8594837352
8	jackson	100	9000010000

Update

Fire

Add

Goback

This Page Displays the list of staff Members



# Updating Staff Record

Here data of the staff member is updated and it is displayed in the section .

In similar way ,adding the staff Member is done .  
For Deleting a staff member ,select the member to delete .

# Profit Analysis

Net profit from sale:

Electricity Bill:

Salary of Staff:

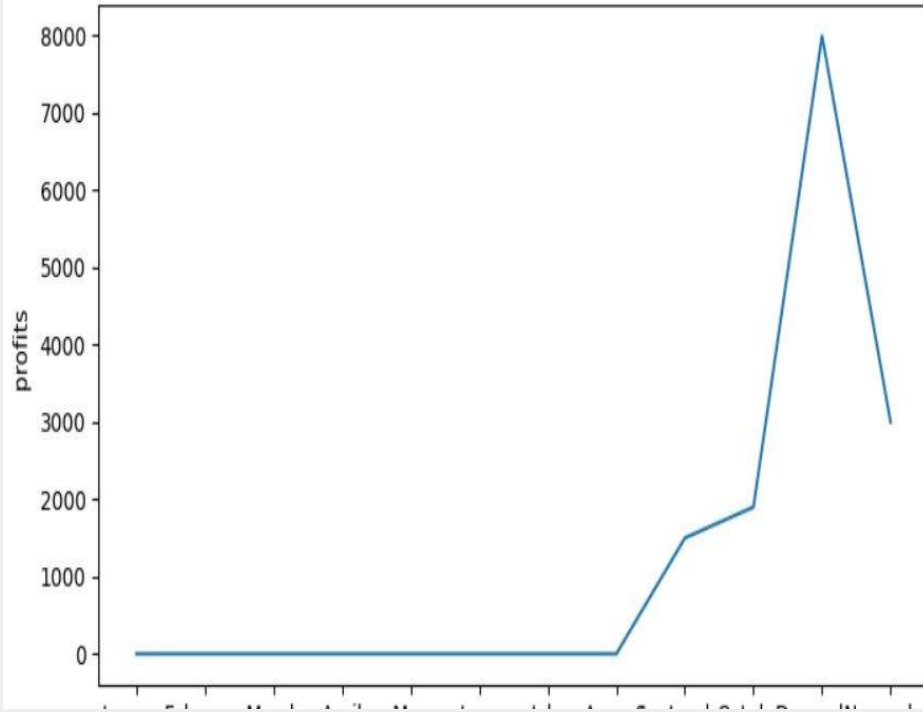
Calculate

Net Profit for the month :



*Profit Analysis page calculates the profit in the current month by deleting the expenses And displays it .*

## Restaurant Analysis



The Restaurant Analysis Page shows the visual representation of the monthly profit of the Restaurant

## ***Methodology:***

*There are in all 6 databases:*

- *Users*
- *Items*
- *Staff*
- *Monthlysale*
  - *For the sale in Each Month*
- *Mylist*
  - *For the billing purpose*
- *Mysale*
  - *For the sale of Each Item*

- The Django Framework is used along with the SQL Database.
- The Template Inheritance Property of the Django Framework is in use .
- The Whole Project is developed in Visual Studio Code as an IDE and the Editor .

The Database management is done in the views Section of the Django Framework.

## Conclusion and Future Plans:

- The restaurant Management system aims to bring ease in managing the works of the restaurant .
- We will try to include the Payment Gateway part in the customer service , and will inculcate some other features like specific orders and Table managing
- Also,we intend to learn ReactJS for better frontend part of the project and make it attractive .

Thank You