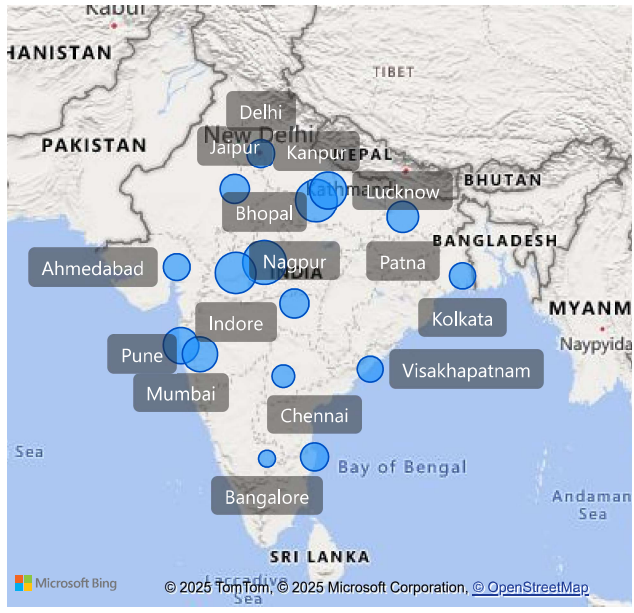


Sales Data Analysis

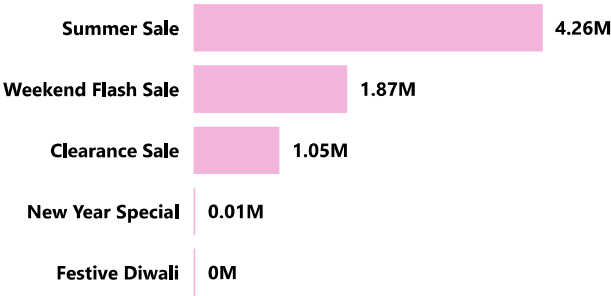
Sales by City



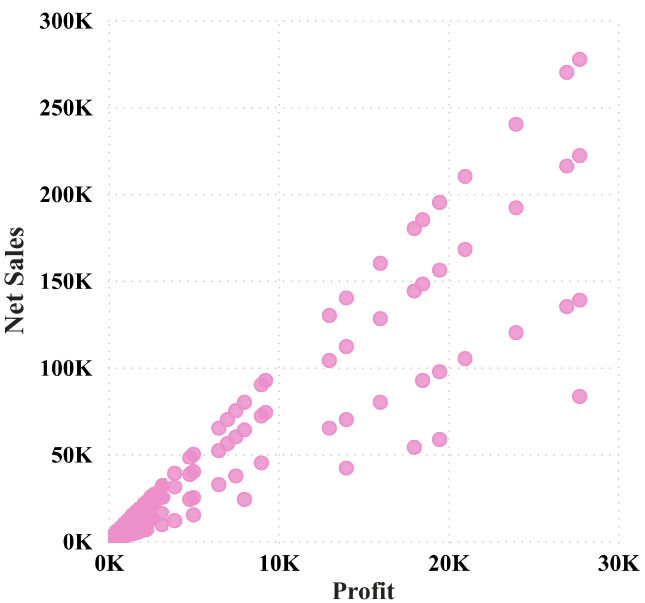
3510

Number Of Orders

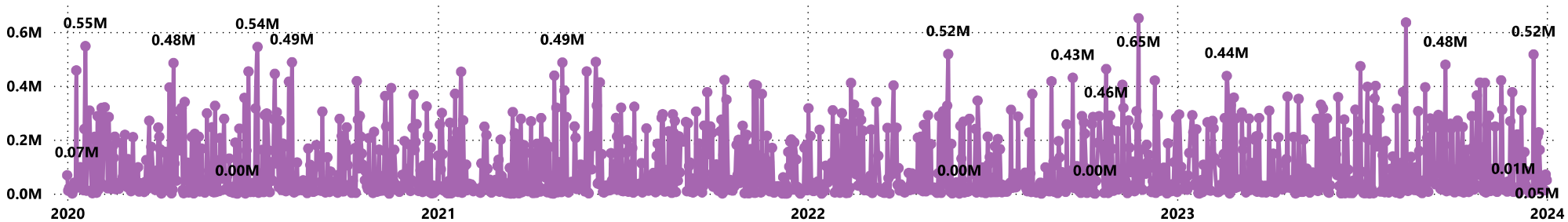
Average Discount By Promotion Category



Profit Vs Sales



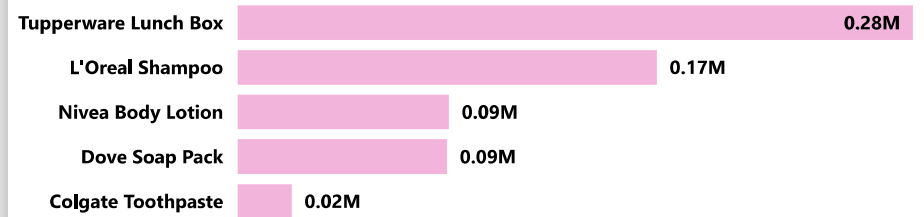
Sales Trend By Period



Top 5 Products By Sales



Bottom 5 Products By Sales



Top 5 Products By Quantity



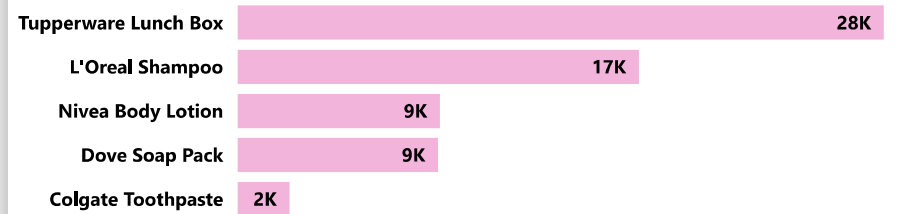
Bottom 5 Products By Quantity



Top 5 Products By Profit



Bottom 5 Products By Profit



Date (dd/mm/yyyy)



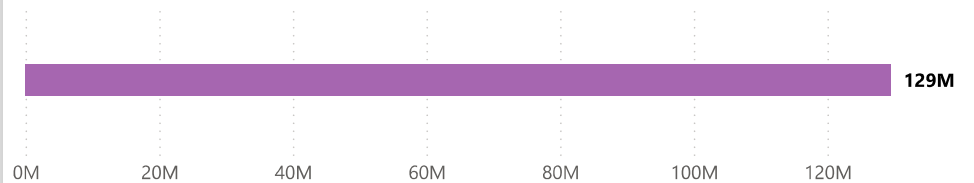
1/1/2020



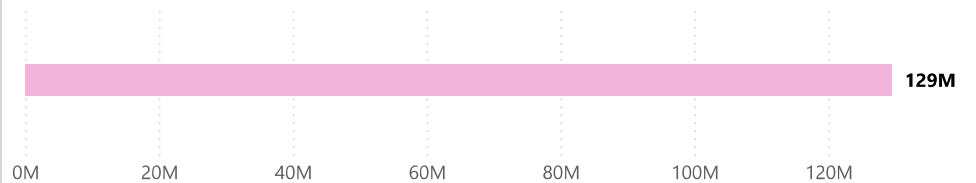
1/1/2024



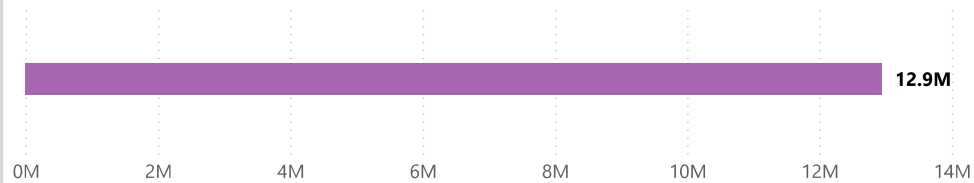
Total Sales



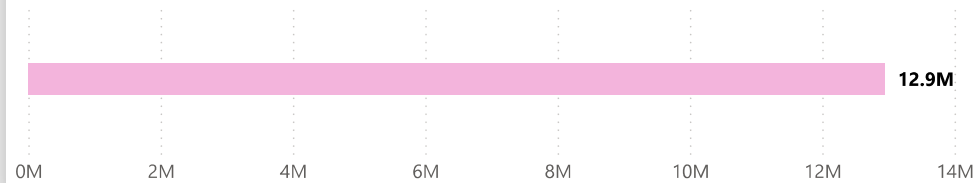
Sum of Total Sales



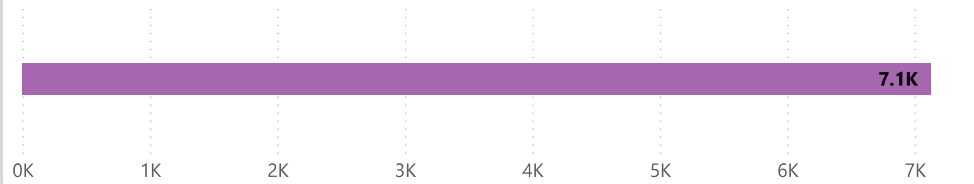
Sum of Profit



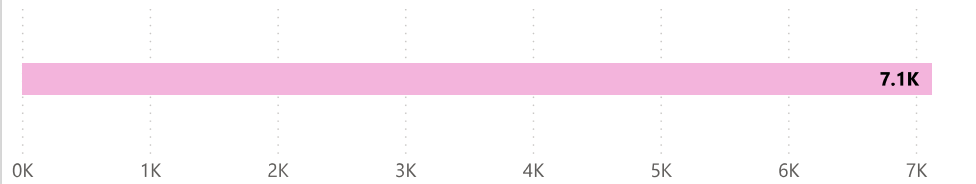
Sum of Profit



Sum of Units Sold



Sum of Units Sold



Date

All

Customer Name

All

Product Name

All

Promotion Name

All

CustomerID	OrderID	Product ID	PromotionID	Date (dd/mm/yyyy)	Discount Percentage	Discount Value	Net Sales	Price Per Unit (INR)	Profit	Total Sales	Units Sold
1	29	P018	0	Thursday, January 30, 2020	0	0.00	2,299.00	2299	229.90	2299	1
1	59	P011	0	Tuesday, February 11, 2020	0	0.00	4,497.00	1499	449.70	4497	3
1	87	P010	0	Friday, February 28, 2020	0	0.00	4,398.00	2199	439.80	4398	2
1	160	P017	0	Saturday, March 07, 2020	0	0.00	20,998.00	10499	2,099.80	20998	2
1	207	P012	0	Tuesday, March 17, 2020	0	0.00	5,998.00	2999	599.80	5998	2
1	222	P002	PR001	Monday, April 20, 2020	20	13,999.80	55,999.20	69999	6,999.90	69999	1
1	268	P010	PR001	Thursday, April 30, 2020	20	879.60	3,518.40	2199	439.80	4398	2
1	310	P020	PR001	Saturday, May 02, 2020	20	5,199.60	20,798.40	12999	2,599.80	25998	2
1	424	P020	PR001	Friday, May 22, 2020	20	2,599.80	10,399.20	12999	1,299.90	12999	1
1	435	P003	0	Monday, June 01, 2020	0	0.00	89,999.00	89999	8,999.90	89999	1
1	496	P013	0	Tuesday, June 02, 2020	0	0.00	47,997.00	15999	4,799.70	47997	3
1	506	P011	0	Monday, June 15, 2020	0	0.00	4,497.00	1499	449.70	4497	3
1	553	P011	0	Wednesday, June 24, 2020	0	0.00	4,497.00	1499	449.70	4497	3
1	561	P009	0	Sunday, June 28, 2020	0	0.00	10,497.00	3499	1,049.70	10497	3
1	752	P030	PR004	Saturday, July 18, 2020	50	199.50	199.50	399	39.90	399	1
1	788	P008	0	Thursday, July 30, 2020	0	0.00	10,998.00	5499	1,099.80	10998	2
1	811	P020	0	Tuesday, September 01, 2020	0	0.00	12,999.00	12999	1,299.90	12999	1
1	820	P001	0	Thursday, October 22, 2020	0	0.00	79,999.00	79999	7,999.90	79999	1
1	882	P016	0	Saturday, November 07, 2020	0	0.00	24,999.00	24999	2,499.90	24999	1