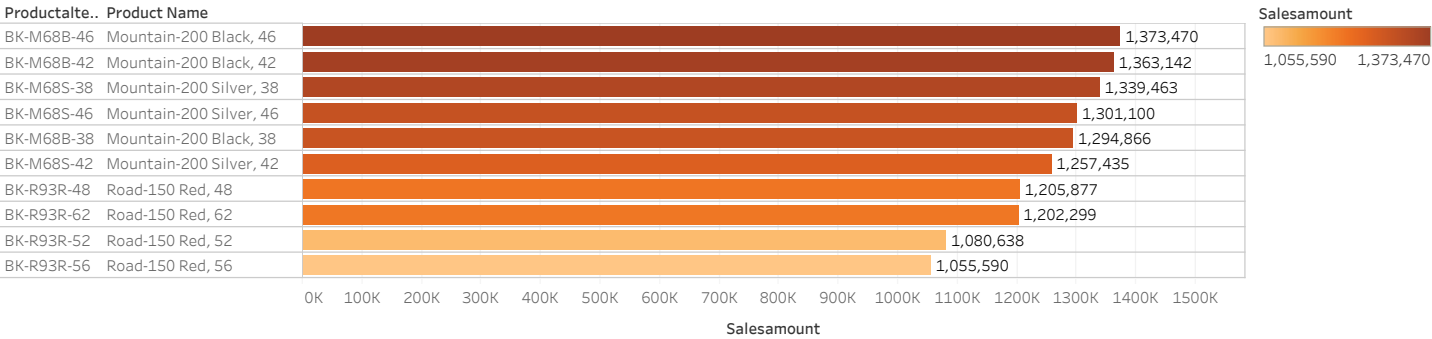
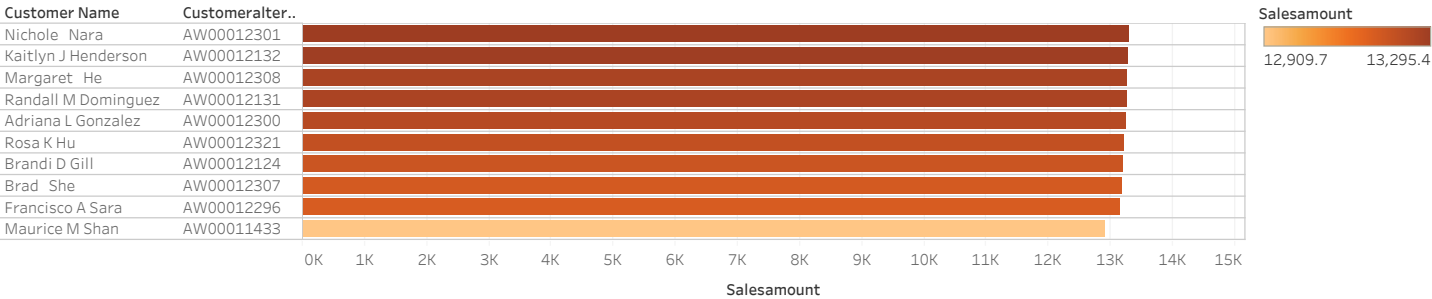


top 10 product



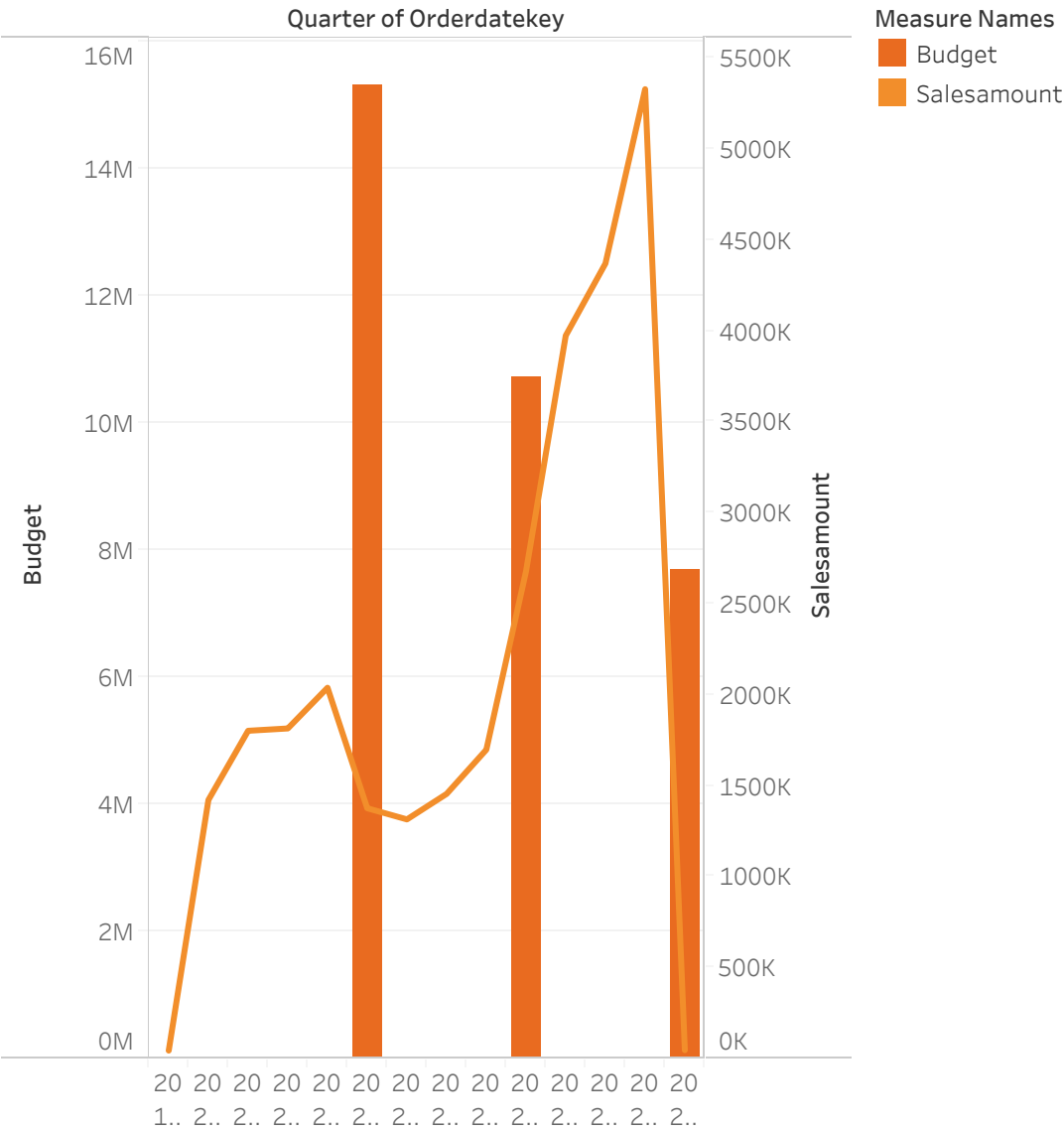
Sum of Salesamount for each Product Name broken down by Productalternamekey. Color shows sum of Salesamount. The marks are labeled by sum of Salesamount. The data is filtered on Orderdatekey Year, Country, Action (Category Name,Subcategory Name), Action (QUARTER(Orderdatekey)) and Action (Customer Name,Customeralternamekey). The Orderdatekey Year filter keeps 2019, 2020, 2021, 2022 and 2023. The Country filter keeps 6 of 6 members. The Action (Category Name,Subcategory Name) filter keeps 37 members. The Action (QUARTER(Orderdatekey)) filter keeps 14 members. The Action (Customer Name,Customeralternamekey) filter keeps 18,484 members. The view is filtered on Product Name, which has multiple members selected.

top 10 customer



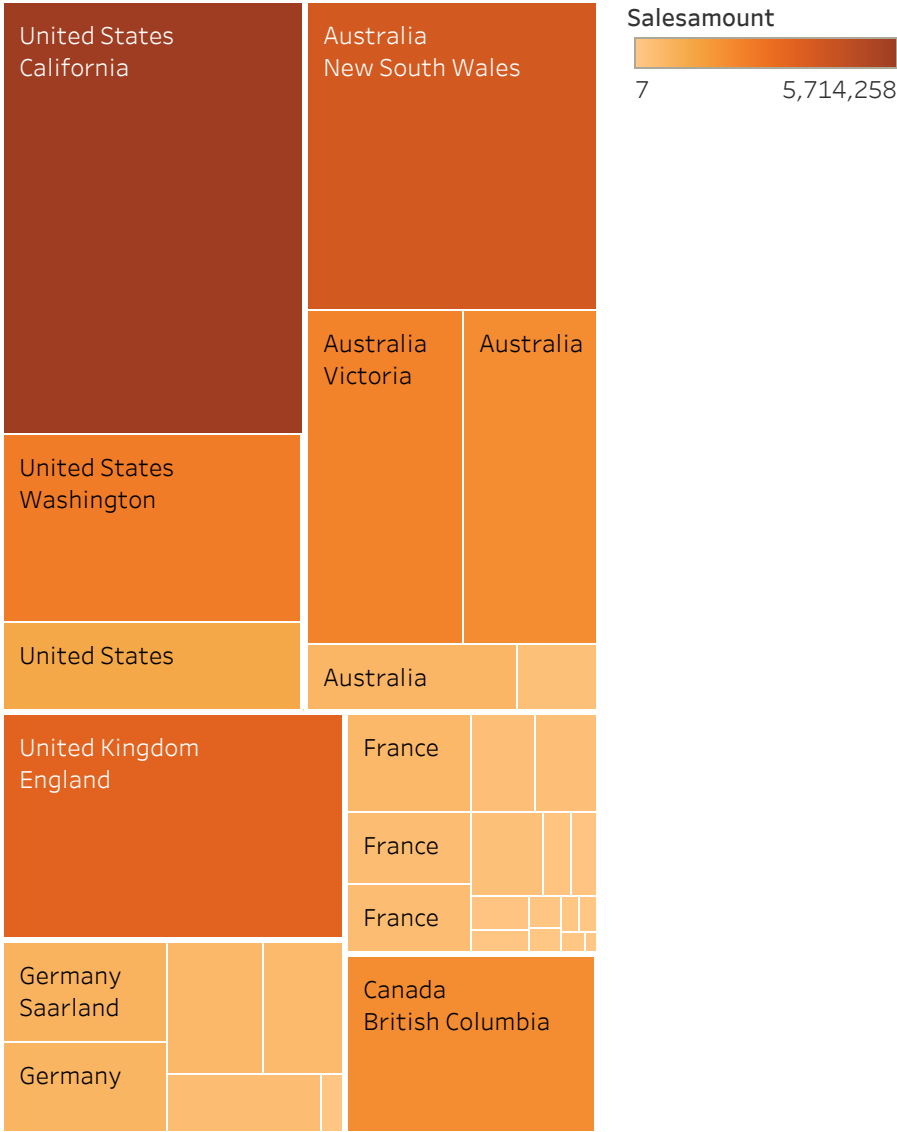
Sum of Salesamount for each Customeralternamekey broken down by Customer Name. Color shows sum of Salesamount. The marks are labeled by sum of Salesamount. The data is filtered on Orderdatekey Year, Action (Product Name,Productalternamekey), Action (Category Name,Subcategory Name) and Action (QUARTER(Orderdatekey)). The Orderdatekey Year filter keeps 2019, 2020, 2021, 2022 and 2023. The Action (Product Name,Productalternamekey) filter keeps 504 members. The Action (Category Name,Subcategory Name) filter keeps 37 members. The Action (QUARTER(Orderdatekey)) filter keeps 14 members. The view is filtered on Customer Name, which has multiple members selected.

# Sales figures vs. budget



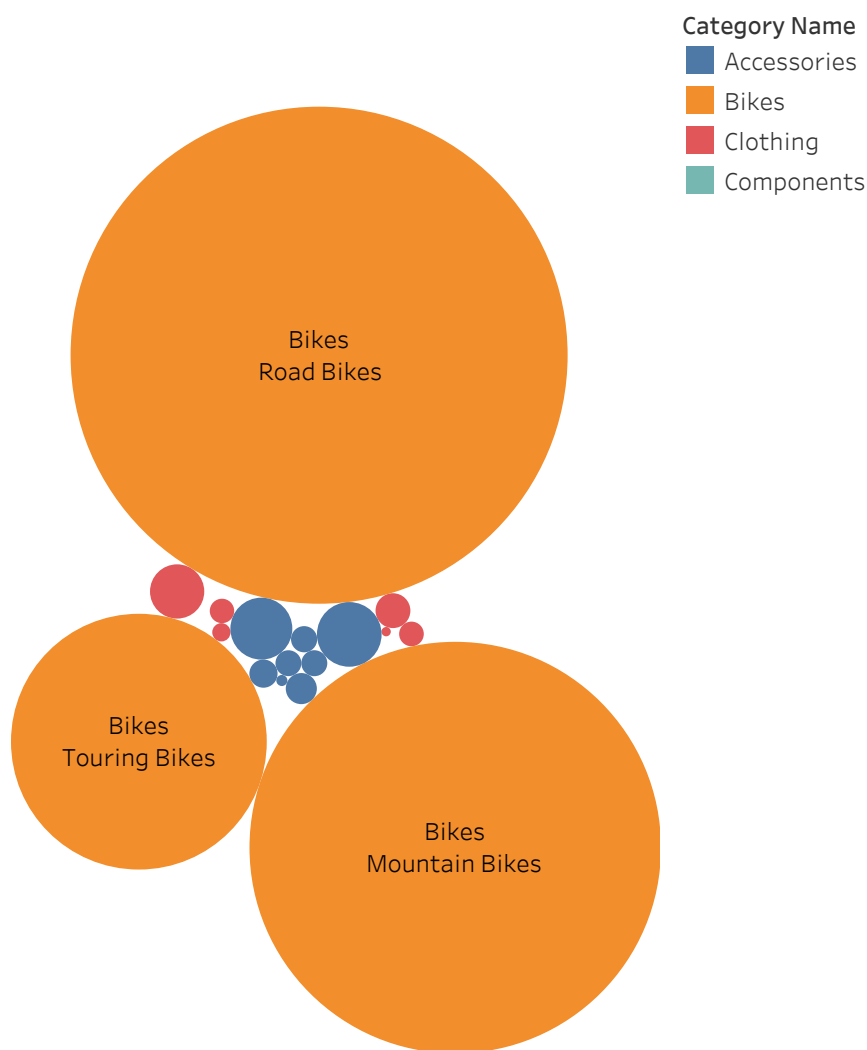
The trends of Budget and Salesamount for Orderdatekey Quarter. Color shows details about Budget and Salesamount. The data is filtered on Action (Product Name,Productalternatekey), Action (Category Name,Subcategory Name) and Action (Customer Name,Customeralternatekey). The Action (Product Name,Productalternatekey) filter keeps 504 members. The Action (Category Name,Subcategory Name) filter keeps 37 members. The Action (Customer Name,Customeralternatekey) filter keeps 18,484 members.

# Sales figures by region/city



Country and State. Color shows sum of Salesamount. Size shows sum of Salesamount. The marks are labeled by Country and State. The data is filtered on Action (Product Name,Productalternatekey), Action (Category Name,Subcategory Name), Action (QUARTER(Orderdatekey)) and Action (Customer Name,Customeralternatekey). The Action (Product Name,Productalternatekey) filter keeps 504 members. The Action (Category Name,Subcategory Name) filter keeps 37 members. The Action (QUARTER(Orderdatekey)) filter keeps 14 members. The Action (Customer Name,Customeralternatekey) filter keeps 18,484 members. The view is filtered on Country, which keeps 6 of 6 members.

# Product categories vs. sales amount

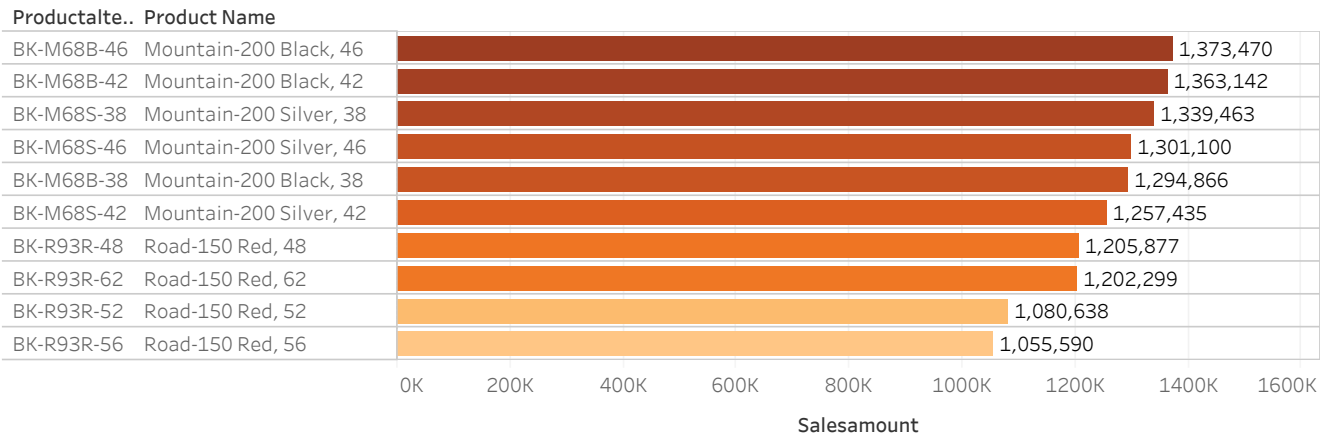


Category Name and Subcategory Name. Color shows details about Category Name. Size shows sum of Salesamount. The marks are labeled by Category Name and Subcategory Name. The data is filtered on Action (Product Name,Productalternatekey), Action (QUARTER(Orderdatekey)) and Action (Customer Name,Customeralternatekey). The Action (Product Name,Productalternatekey) filter keeps 504 members. The Action (QUARTER(Orderdatekey)) filter keeps 14 members. The Action (Customer Name,Customeralternatekey) filter keeps 18,484 members.

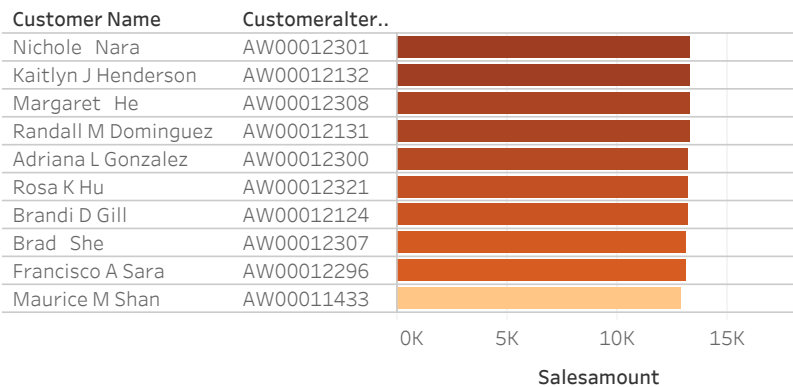


# The Bike Haven Sales Dashboard

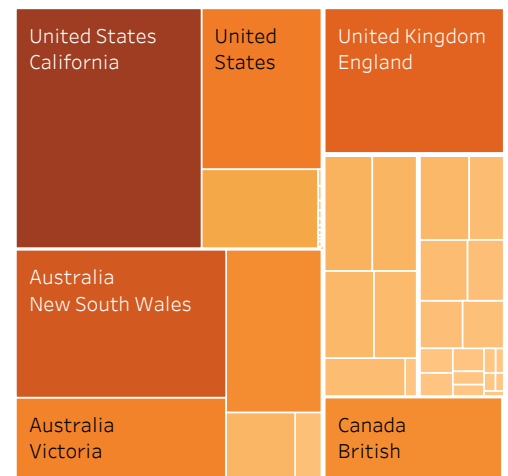
## top 10 product



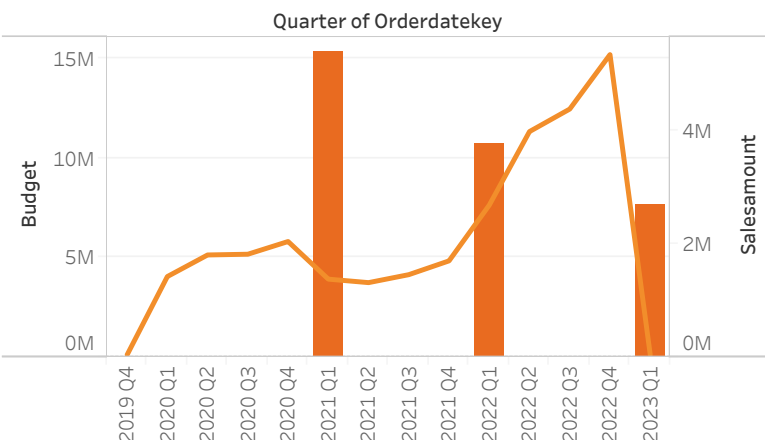
## top 10 customer




## Sales figures by region/city



## Sales figures vs. budget



## Product categories vs. sales amount



[Download PDF](#)