

BANK LOAN ANALYSIS

Dashboard

KPI 1 Detail Analysis

KPI 2 Detail Analysis

KPI 3 Detail Analysis

KPI 4 Detail Analysis

KPI 5 Detail Analysis

Total Customers

39717

Total Loan Amount

446M

Average Interest Rate

12.02%

Average DTI

13.32

Total Rec. Interest

90M

Total Payment

483M

LAST CREDIT PUL...

All

Lome Status

All

Address State

All

Home OwnerShip

All

last Pymt Date -Year

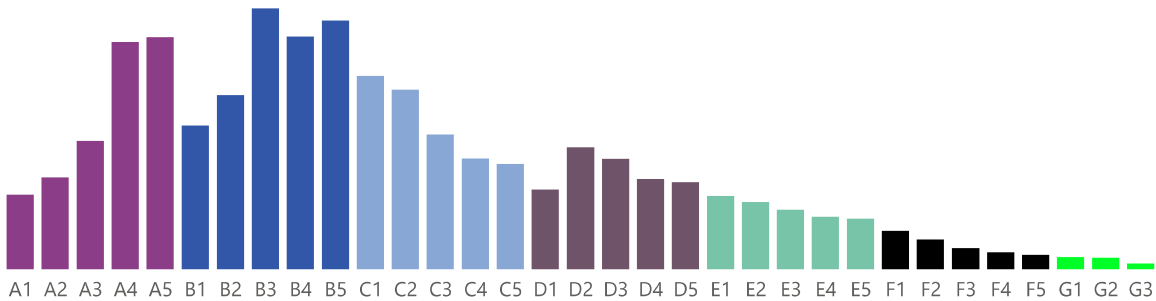
All

Purpose

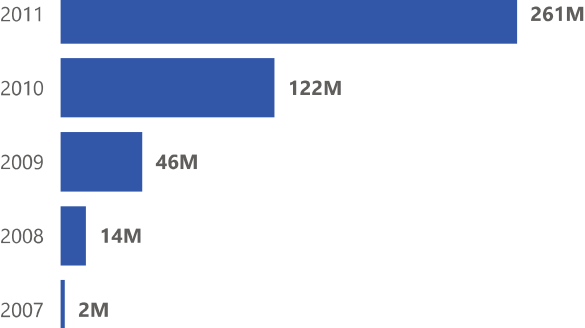
All

Grade & Sub-Grade Wise Revolving Balance

grade A B C D E F G



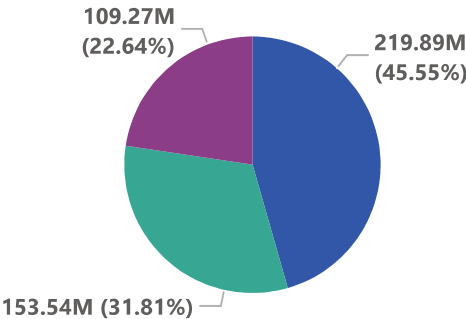
Loan Amount By Year



home_ownership	last_pymnt_d	Status
MORTGAGE	01 May 2016	705
OWN	01 May 2016	94
RENT	01 May 2016	457
MORTGAGE	01 April 2016	116
OWN	01 April 2016	15
RENT	01 April 2016	89
MORTGAGE	01 March 2016	113
OWN	01 March 2016	17
Total		39717

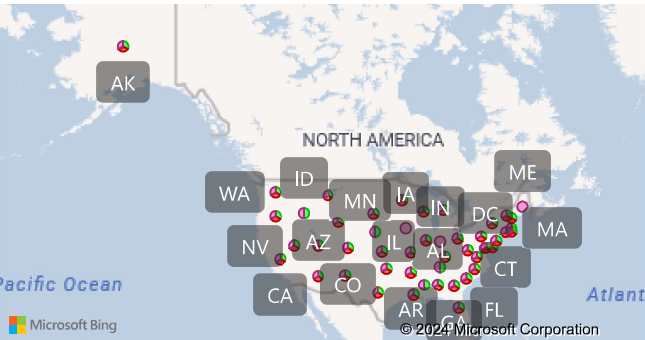
Total Payment by Verification Status

verificati... Verified Not Verified Source Ve...



State Wise Loan Status

loan\_status Charged Off Current Fully Paid



Year

- ☐ 2007
- ☐ 2008
- ☐ 2009
- ☐ 2010
- ☐ 2011

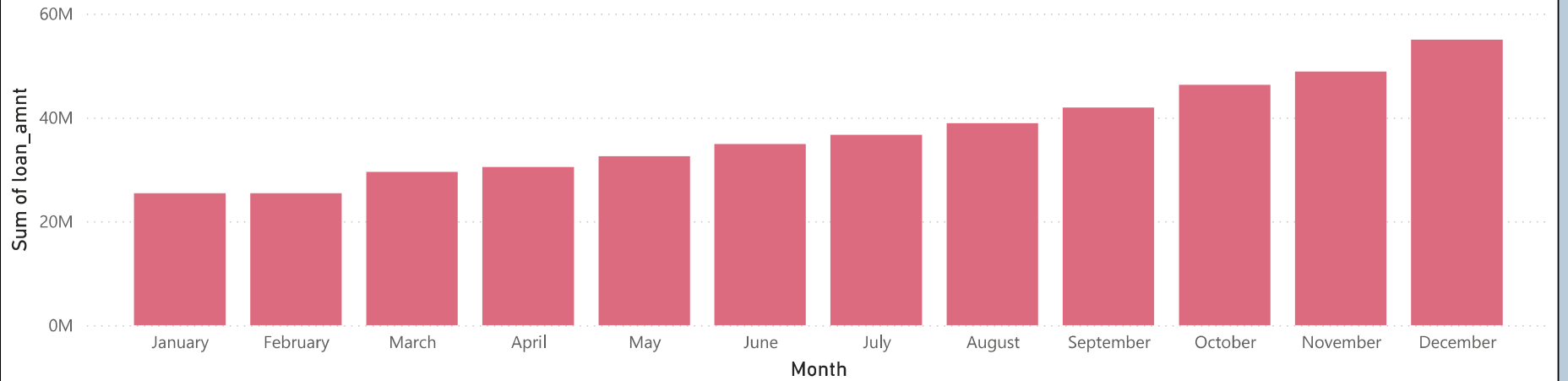
Quarter

- ☐ Qtr 1
- ☐ Qtr 2
- ☐ Qtr 3
- ☐ Qtr 4

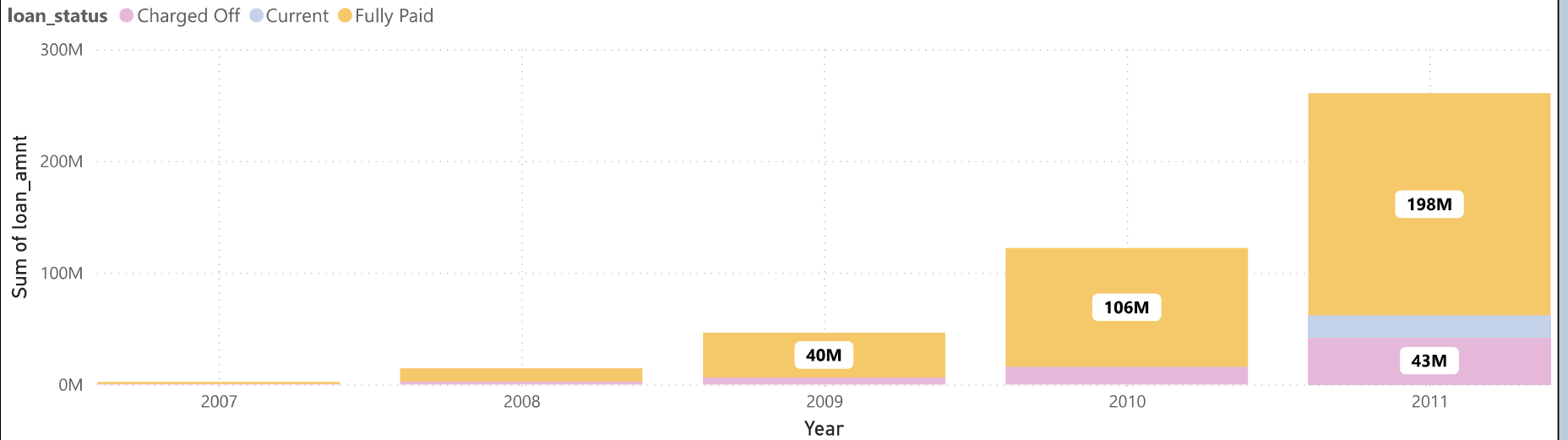
loan\_status

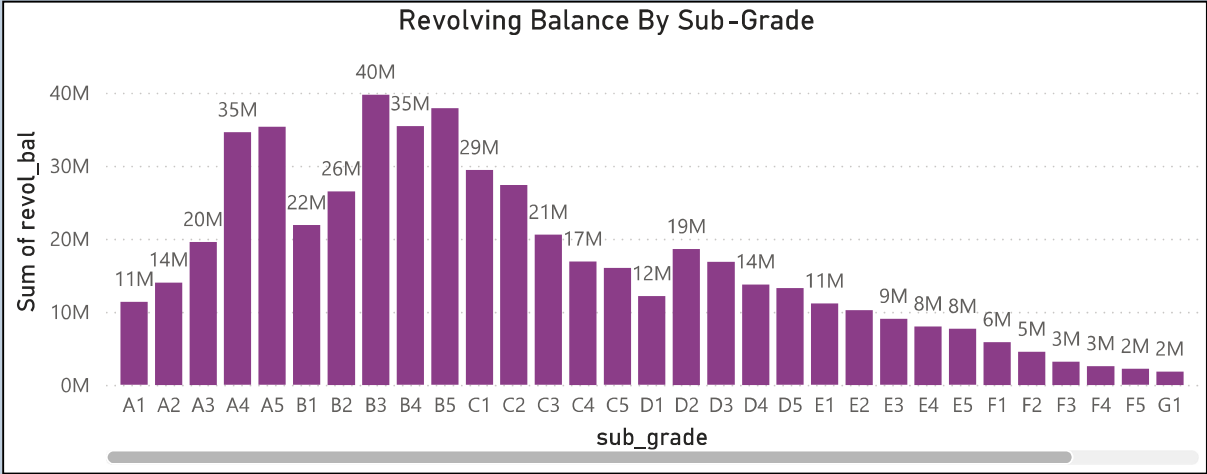
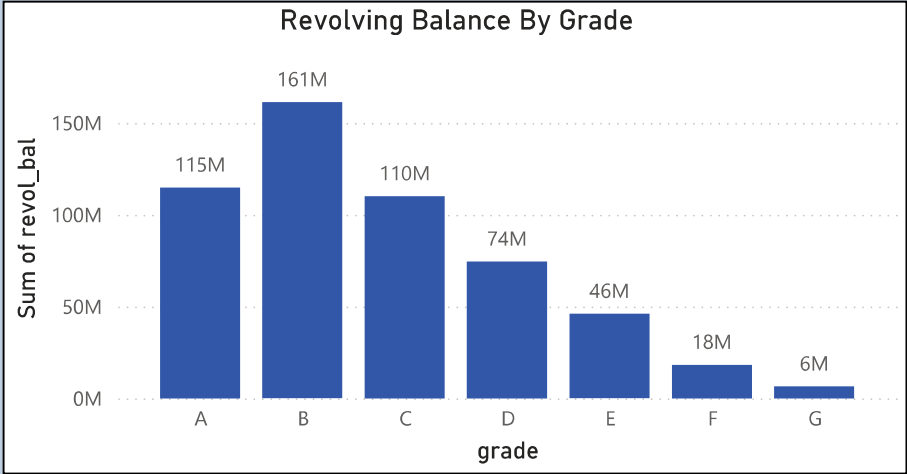
- ☐ Charged Off
- ☐ Current
- ☐ Fully Paid

Loan Amount By Quarter

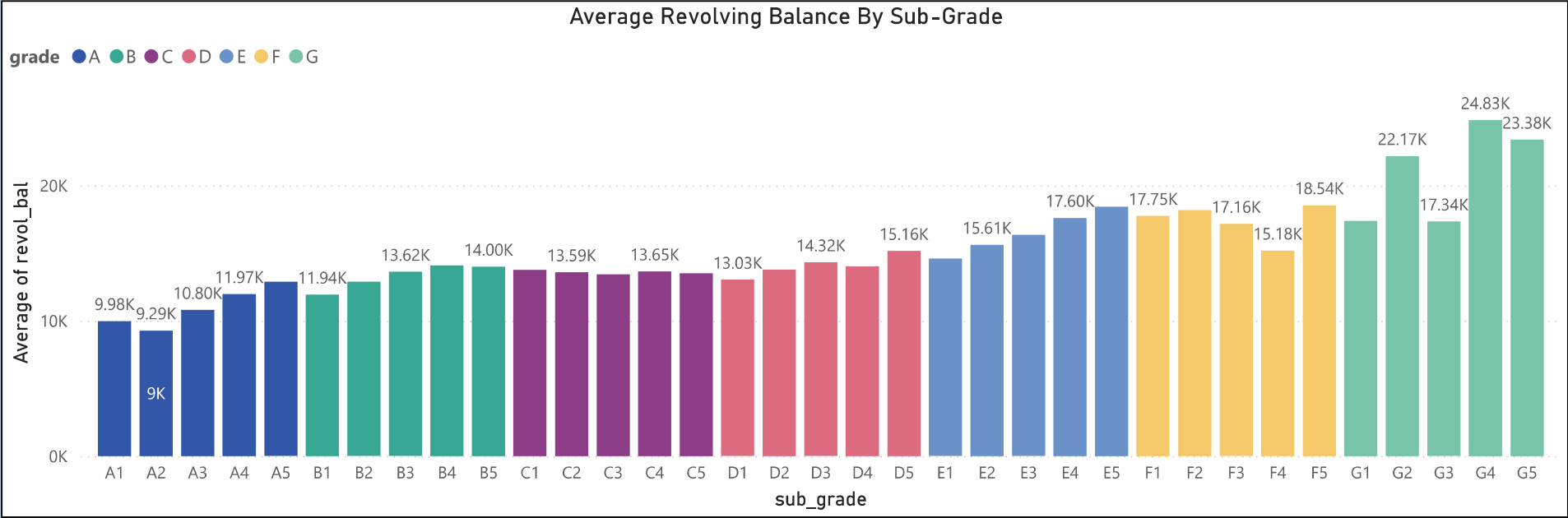


Loan Amount By Year

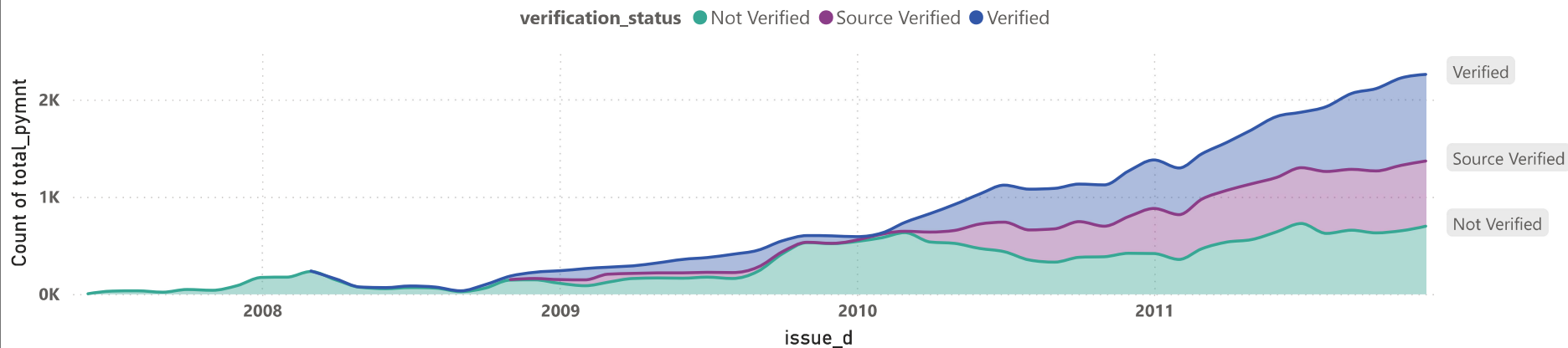




- grade
- ☐ A
  - ☐ B
  - ☐ C
  - ☐ D
  - ☐ E
  - ☐ F
  - ☐ G



### Total Payment Count By Issue Date And Verification Status



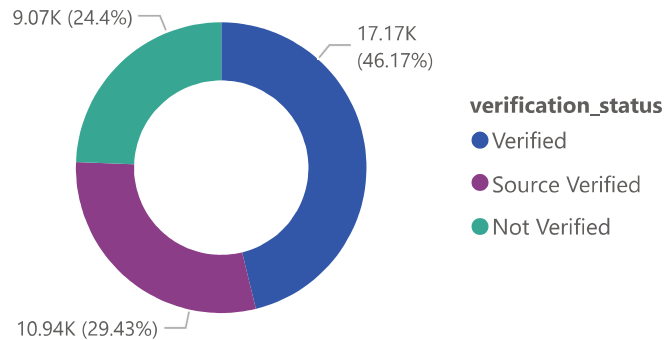
verification\_status ▼

- ☐ Not Verified
- ☐ Source Verified
- ☐ Verified

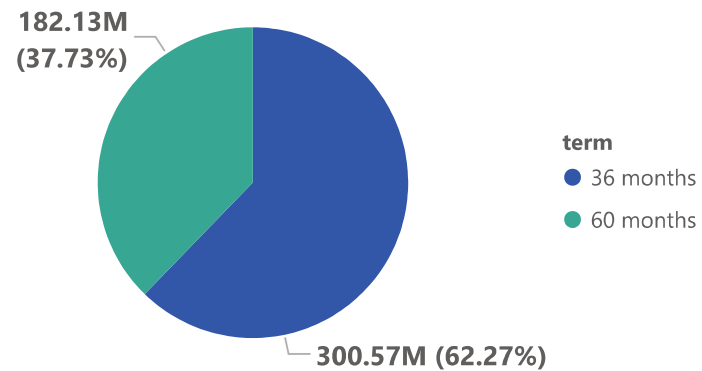
Year ▼

- ☐ 2007
- ☐ 2008
- ☐ 2009
- ☐ 2010
- ☐ 2011

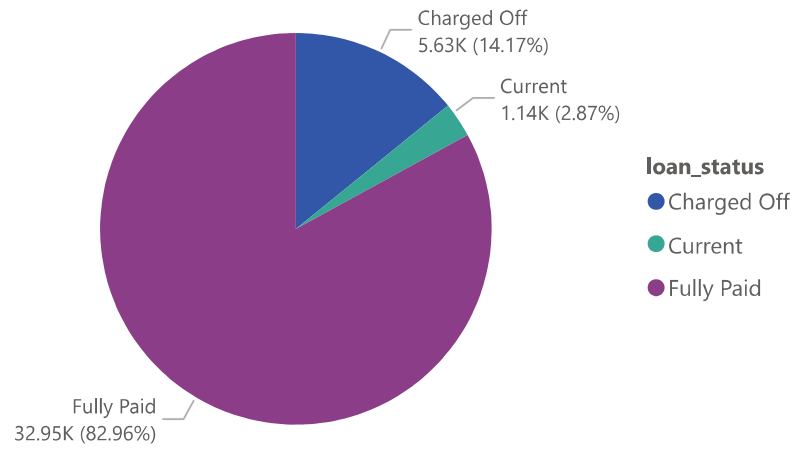
### Average Of Total Payment By Verification Status



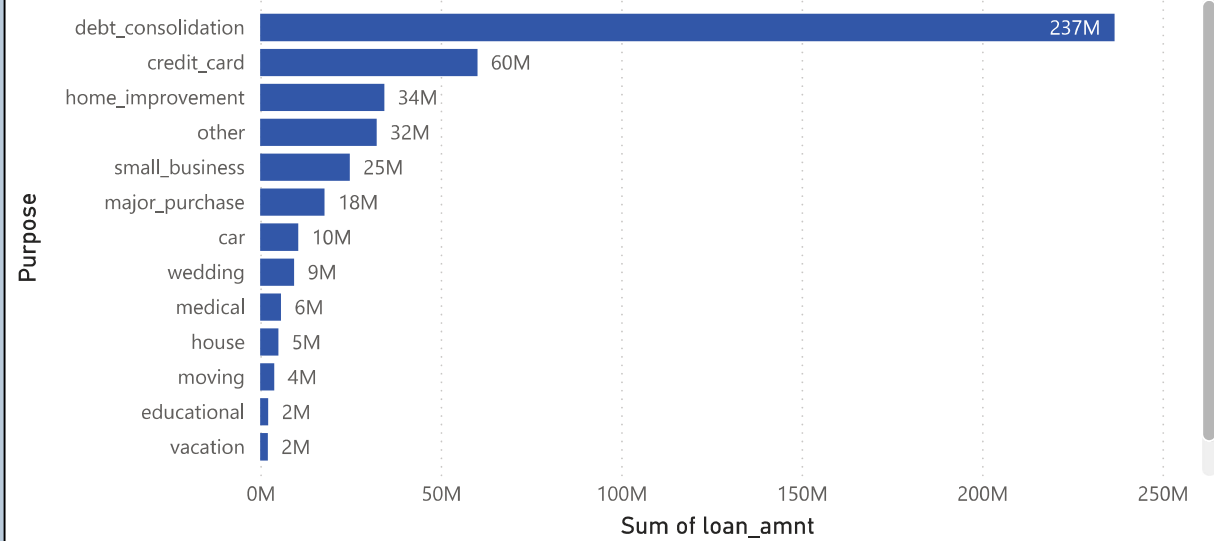
### Total Payment By Term



### Total State by Loan Status



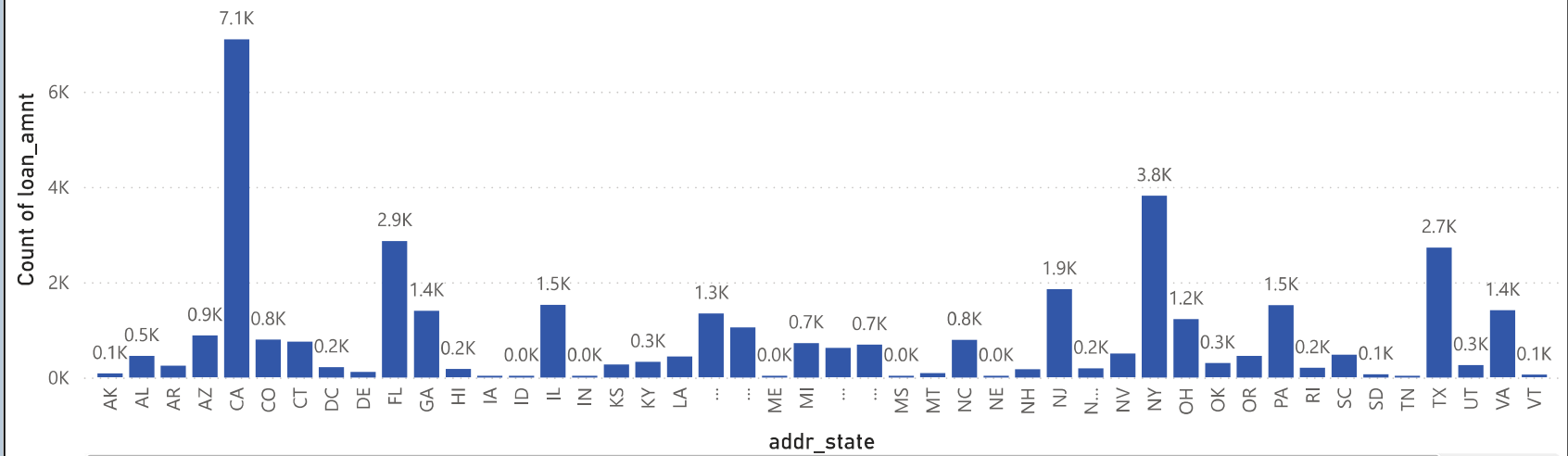
### Loan Amount By Purpose



### addr\_state

- ☐ AK
- ☐ AL
- ☐ AR
- ☐ AZ
- ☐ CA
- ☐ CO
- ☐ CT
- ☐ DC
- ☐ DE
- ☐ FL
- ☐ GA
- ☐ HI
- ☐ IA
- ☐ ID
- ☐ IL
- ☐ IN
- ☐ KS
- ☐ KY
- ☐ LA
- ☐ ME
- ☐ MI
- ☐ MN
- ☐ MO
- ☐ MS
- ☐ MT
- ☐ NC
- ☐ NE
- ☐ NH
- ☐ NJ
- ☐ NM
- ☐ NV
- ☐ NY
- ☐ OH
- ☐ OK
- ☐ OR
- ☐ PA
- ☐ RI
- ☐ SC
- ☐ SD
- ☐ TN
- ☐ TX
- ☐ UT
- ☐ VA
- ☐ VT

### Count of Loan Amount By State



Year

- ☐ 2007
- ☐ 2008
- ☐ 2009
- ☐ 2010
- ☐ 2011
- ☐ 2012
- ☐ 2013
- ☐ 2014
- ☐ 2015
- ☐ 2016

Quarter

- ☐ Qtr 1
- ☐ Qtr 2
- ☐ Qtr 3
- ☐ Qtr 4

