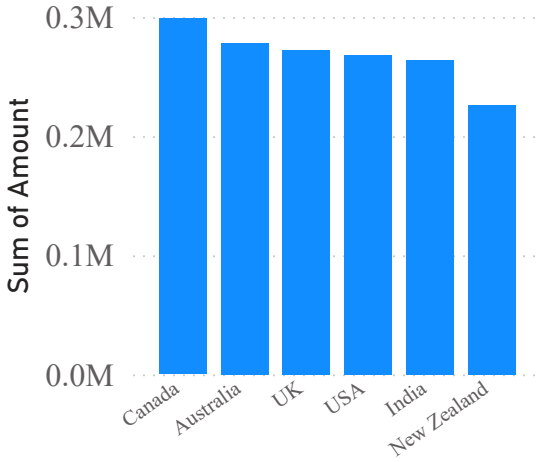
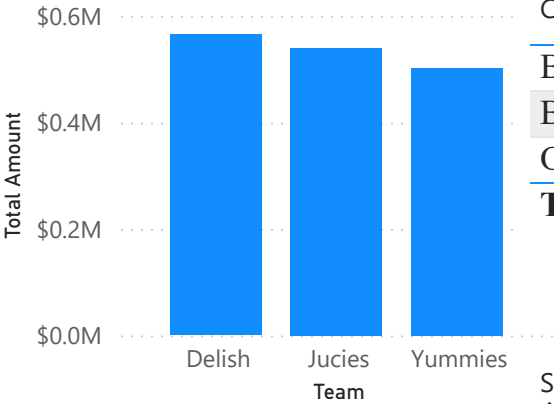








Sum of Amount by Geo



Total Amount by Team



Category	Total Amount	Total Cost	Total Profit	Profit%	Profit Target Me?
Bars	\$812,952	\$323,427	\$489,525	60.22%	👍
Bites	\$531,867	\$191,428	\$340,439	64.01%	👍
Other	\$262,388	\$132,294	\$130,094	49.58%	👎
Total	\$1,607,207	\$647,149	\$960,058	59.73%	👍

Sales person	Picture	Total Profit	Profit%	Profit Target Met?
Andria Kimpton		\$50,576	56.73%	👍
Barr Faughny		\$45,275	58.17%	👍
Beverie Moffet		\$46,151	58.94%	👍
Brien Boise		\$25,811	48.17%	👎
Ches Bonnell		\$58,943	72.46%	👍
Curtice Advani		\$65,364	68.24%	👍
Total		\$960,058	59.73%	👍

Team

☐ Delish

☐ Jucies

☐ Yummies

\$2M

Total Amount

\$960K

Total Profit

\$647K

Total Cost



Profit Target Me?

59.73%

Profit%

Category

☐ Bars

☐ Bites

☐ Other

Total Amount by Day



Total Cost by Day



Total Profit by Day



60K

Sum of Custo...







Date

1/1/2021



5/31/2021



Sales person	Picture	Total Profit	Profit%	Profit Target Met?
Andria Kimpton		\$247,723	53.90%	👍
Barr Faughny		\$164,420	47.43%	👎
Beverie Moffet		\$194,546	49.95%	👎
Brien Boise		\$231,335	57.32%	👍
Ches Bonnell		\$221,846	51.41%	👍
Curtice Advani		\$230,662	62.36%	👍
<b>Total</b>		<b>\$4,241,808</b>	<b>52.91%</b>	👍