

Total Revenue
1,688M

Occpancy%
57.79

RevPAR
7,337

DBRN
1,461

DSRN
2,528

DURN
1,025

All

Filter By Property Name

All

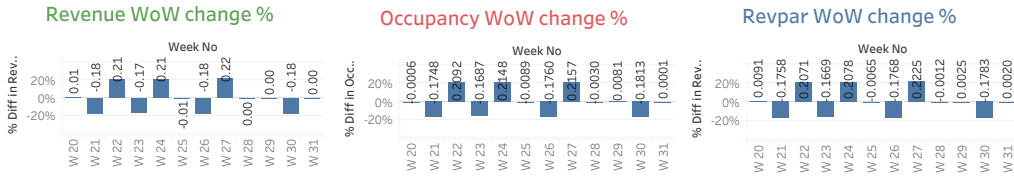
Filter By Property Id

Filter By Week NO

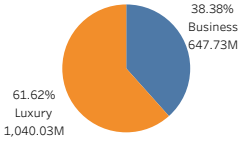
All

Filter By City

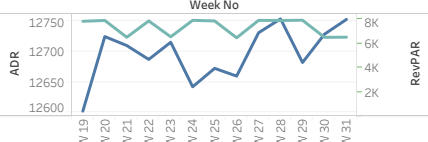
All



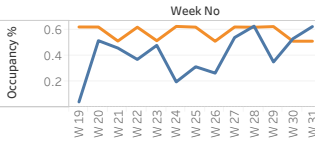
Revenue Per Category



ADR VS RevPer



ADR VS Occupancy%



Day_type	ADR	Occupancy %	Realisation %	RevPAR
Weekend	12,725	0.63	0.71	7,972
Weekday	12,682	0.56	0.70	7,083
Grand Total	12,696	0.58	0.70	7,337

Property Id ...	Property Name	City	Revenue Realized	Average Rating	Cancellation %	DBRN	DURN	Realisation %
16558	Atliq Grands	Delhi	36M	4.25	0.25	34	24	0.70
16559	Atliq Exotica	Mumbai	117M	4.32	0.25	80	56	0.70
16560	Atliq City	Delhi	54M	3.01	0.24	51	36	0.71
16561	Atliq Blu	Delhi	57M	4.28	0.26	48	33	0.70
16562	Atliq Bay	Delhi	56M	3.07	0.25	52	36	0.69
16563	Atliq Palace	Delhi	88M	4.27	0.25	78	54	0.70

Realisation % and ADR per platform

