

Total Revenue  
984.87M

Total Profit  
24.66M

Profit Percentage  
2.50%

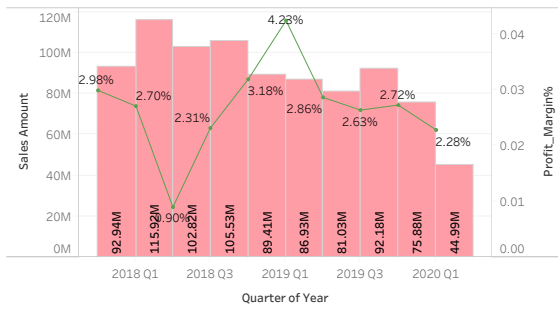
Filter By Markets  
All

Filter By Customer  
All

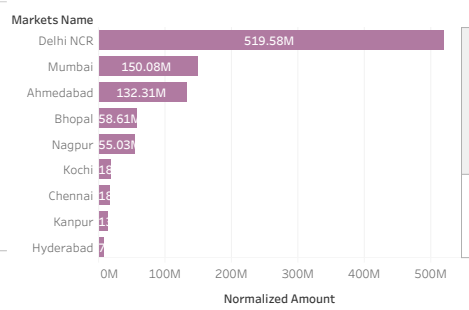
Filter By Month  
All

Filter By Year  
All

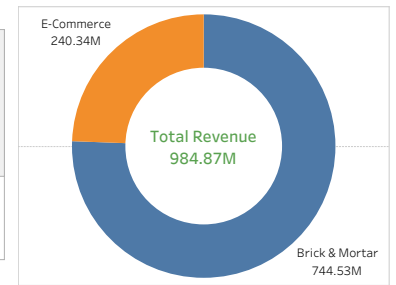
Sales vs Profit Margine



Revenue By Market

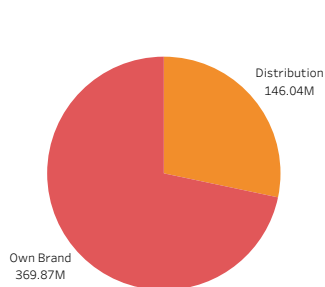


Revenue by Customer Type



	Normalized..	Profit Marg..	Profit_Mar..
Acclaimed Stores	21,196,727	321,095	1.51%
All-Out	6,068,432	154,730	2.55%
Atlas Stores	16,666,713	295,896	1.78%
Control	31,771,997	825,928	2.60%
Electricalsara Stores	413,333,588	9,307,899	2.25%
Electricalsbea Stores	336,367	2,748	0.82%
Electricalsance Stores	1,868,461	-37,487	-2.01%
Electricalslytical	49,644,189	1,688,260	3.40%
Electricalsociety	17,489,935	724,632	4.14%
Electricalsopedia Stores	10,281,203	329,932	3.21%
Electricalsquipo Stores	1,330,361	87,623	6.59%
Elite	4,837,239	212,317	4.39%
Epic Stores	18,750,440	329,118	1.76%
Excel Stores	49,115,620	679,991	1.38%
Expression	430,368	15,086	3.51%
Flawless Stores	9,156,412	314,033	3.43%
Forward Stores	21,026,079	560,789	2.67%
Info Stores	35,100,033	314,451	0.90%

Revenue By Product Type



Profit Margine By Market

