

Credit Card Customer Report

Q4

Q3

Q2

Q1

week_start_date

All

Low

Med

High

Total Revenue

56.5M

Total Interest

8.0M

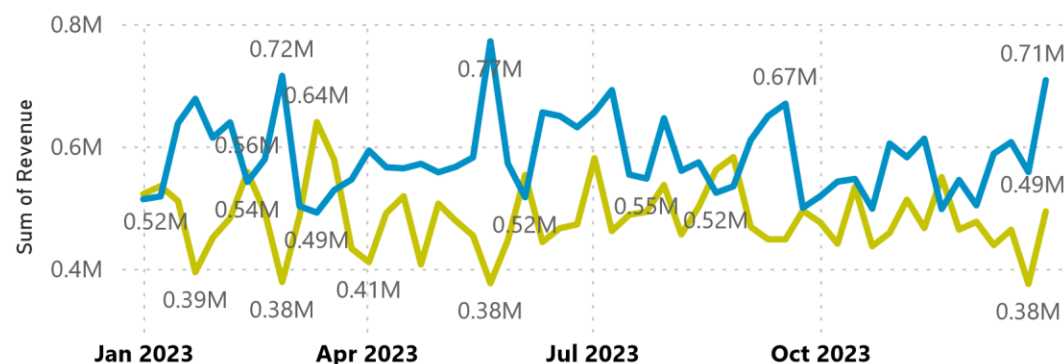
Total Income

588M

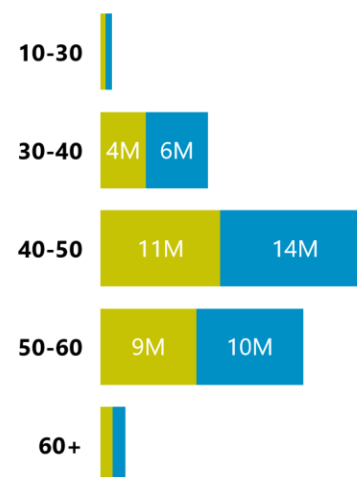
CSS

3.19

Revenue vs Gender



Age Group



M

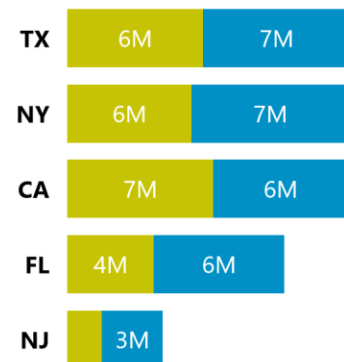
31M

F

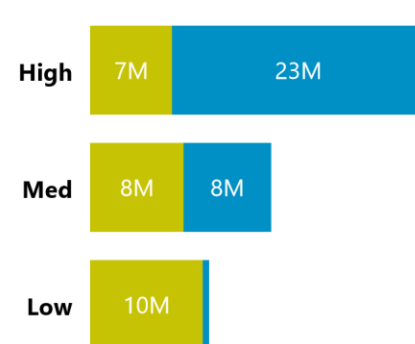
26M

customer_job	Revenue	Sum of total_trans_amt	Sum o
Blue-collar	7040606	5602930	7
Businessman	17697472	14538883	19
Govt	8335534	6701573	9
Retirees	4617448	3689646	4
Total	56517011	45533021	58

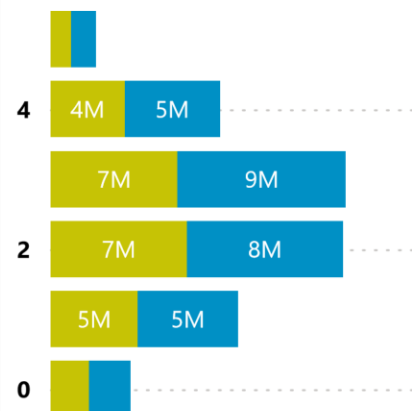
Top 5 States



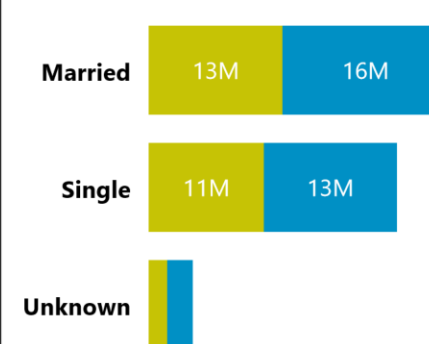
Salary Group



Dependent Count



Marital Status



Education Level

