



Introduction of Haldirams

Haldiram's, a renowned Indian sweets and snacks manufacturer, embodies a rich cultural heritage and traditional values. The brand name, derived from Sanskrit words "Hal" (plow) and "Diram" (abode), reflects its agricultural roots and family-owned legacy. Haldiram's brand identity is marked by a distinctive logo, vibrant color scheme, and custom typography, exuding warmth, authenticity, and tradition. The brand prioritizes quality, innovation, and customer satisfaction, catering to Indian families and individuals seeking authentic, high-quality sweets and snacks that evoke nostalgia and cultural heritage.

Brand study copetitor analysis

Here's a comprehensive brand study, competitor analysis, buyer's audience persona, and more for Haldiram's:

Brand Study

Brand Positioning

Haldiram's is a leading Indian sweets and snacks manufacturer, offering a wide range of traditional and innovative products.

Brand Essence

- Traditional: Haldiram's is deeply rooted in Indian tradition and culture.
- Authentic: The brand emphasizes its commitment to using high-quality, natural ingredients and traditional recipes.
- Warm: Haldiram's is often associated with warmth, hospitality, and sharing.

Brand Personality


- Friendly: Haldiram's is approachable and welcoming.
- Trustworthy: The brand is reliable and consistent in quality.
- Innovative: Haldiram's continuously innovates and expands its product range.

Competitor Analysis

Direct Competitors

1. Bikanervala: A well-known Indian sweets and snacks manufacturer.



- 
2. Kwality: A popular Indian sweets and snacks brand.
 3. Anand Sweets: A renowned Indian sweets manufacturer.

Indirect Competitors

1. International snack brands: Brands like Lays, Kurkure, and Pringles.
2. Local snack vendors: Small-scale snack manufacturers and vendors.

Buyer's Audience Persona

Demographics

- Age: 25-50 years old
- Income: Middle to upper-middle-class families
- Occupation: Working professionals, homemakers, and entrepreneurs

Psychographics

- Values tradition: Appreciates traditional Indian sweets and snacks.
- Quality-conscious: Prioritizes quality and natural ingredients.
- Health-aware: Seeks healthier snack options.
- Foodie: Enjoys trying new foods and flavors.

Pain Points

- Difficulty finding authentic traditional sweets: Struggles to find genuine traditional Indian sweets and snacks.
- Concerns about quality and ingredients: Worries about the quality and ingredients used in snacks.
- Limited healthier snack options: Finds it challenging to discover healthier snack alternatives.

Goals

- Discover authentic traditional sweets: Finds reliable sources for traditional Indian sweets and snacks.
- Enjoy quality snacks with natural ingredients: Prioritizes snacks made with natural ingredients and high-quality standards.
- Explore healthier snack options: Seeks out healthier snack alternatives that cater to dietary needs.

Marketing Strategies

Digital Marketing

1. Social Media: Leverage platforms like Instagram, Facebook, and Twitter to share engaging content, promotions, and product launches.
2. Influencer Marketing: Partner with food influencers and bloggers to showcase



Haldiram's products.

3. Email Marketing: Send regular newsletters with exclusive offers, new product releases, and company updates.

Offline Marketing

1. In-Store Promotions: Offer in-store tastings, demos, and promotions to engage customers.

2. Event Marketing: Participate in food festivals, events, and trade shows to showcase Haldiram's products.

3. Partnerships: Collaborate with restaurants, cafes, and food delivery services to offer Haldiram's products.

Performance Metrics

Sales Growth

1. Revenue increase: Monitor the percentage increase in revenue.

2. Unit sales growth: Track the growth in unit sales.

Brand Awareness

1. Social media engagement: Measure engagement metrics like likes, shares, and comments.

2. Website traffic: Monitor website traffic and online visit

Research brand identity

Brand identity refers to the visual, emotional, and cultural elements that define a brand and distinguish it from others. Here's a comprehensive overview of brand identity:

Elements of Brand Identity

1. Logo: A unique symbol, word, or combination of both that represents the brand.

2. Color Palette: A selection of colors that reflect the brand's personality and values.

3. Typography: The font styles, sizes, and arrangements used to communicate the brand's message.

4. Imagery: The style, tone, and subject matter of images used to represent the brand.

5. Tone of Voice: The language, tone, and personality used in brand communications.

6. Messaging: The core messages, taglines, and elevator pitches that convey the brand's purpose and value.

7. Personality: The human-like traits and characteristics that define the brand's behavior and interactions.



Types of Brand Identity

1. Corporate Brand Identity: Refers to the overall brand identity of a company.
2. Product Brand Identity: Refers to the brand identity of a specific product or service.
3. Personal Brand Identity: Refers to the brand identity of an individual, such as a thought leader or influencer.

Importance of Brand Identity

1. Differentiation: A strong brand identity helps differentiate a brand from competitors.
2. Recognition: Consistent visual elements aid in brand recognition and recall.
3. Emotional Connection: A well-crafted brand identity can create an emotional connection with the target audience.
4. Trust and Credibility: A professional and cohesive brand identity can establish trust and credibility with customers.

Brand Identity Models

1. Aaker's Brand Identity Model: A framework that consists of four dimensions: brand as product, brand as organization, brand as person, and brand as symbol.
2. Kapferer's Brand Identity Prism: A model that consists of six facets: physique, personality, culture, relationship, reflection, and self-image.

Best Practices for Creating a Strong Brand Identity

1. Conduct thorough research: Understand your target audience, industry, and competitors.
2. Define your brand purpose: Clearly articulate your brand's mission, vision, and values.
3. Develop a unique value proposition: Differentiate your brand from competitors.
4. Create a consistent visual identity: Establish a cohesive visual language.
5. Evolve and refine your brand identity: Continuously assess and refine your brand identity to ensure it remains relevant and effective.

Tools for Creating a Brand Identity

1. Brand style guides : Document your brand's visual identity and tone of voice.
2. Mood boards: Visualize your brand's personality and aesthetic.
3. Color palette generators: Create a harmonious color scheme.
4. Typography tools: Explore and select fonts that reflect your brand's personality.
5. Imagery and icon libraries: Access high-quality images and icons that align with your brand's visual identity.

Competitor analysis

Competitor analysis is a crucial step in understanding the market landscape and



identifying opportunities for growth. Here's a comprehensive competitor analysis:

Competitor Identification

1. Direct Competitors: Businesses that offer similar products or services.
2. Indirect Competitors: Businesses that offer substitute products or services.

Competitor Analysis Framework

1. Market Share: Estimate each competitor's market share.
2. Product/Service Offerings: Analyze each competitor's products or services.
3. Pricing Strategy: Examine each competitor's pricing strategy.
4. Marketing Strategy: Evaluate each competitor's marketing strategy.
5. Strengths and Weaknesses: Identify each competitor's strengths and weaknesses.
6. Competitor Goals: Determine each competitor's goals and objectives.

Competitor Analysis Tools

1. SWOT Analysis: Identify each competitor's strengths, weaknesses, opportunities, and threats.
2. Competitor Profiling: Create detailed profiles of each competitor.
3. Market Research Reports: Utilize market research reports to gather data on competitors.
4. Social Media Monitoring: Monitor competitors' social media activity.

Benefits of Competitor Analysis

1. Informed Decision-Making: Make informed decisions based on competitor data.
2. Market Insight: Gain insight into market trends and competitor strategies.
3. Competitive Advantage: Identify opportunities to gain a competitive advantage.
4. Improved Marketing Strategy: Develop a more effective marketing strategy.

Common Competitor Analysis Mistakes

1. Insufficient Data: Relying on incomplete or inaccurate data.
2. Failure to Monitor Competitors: Not regularly monitoring competitors' activity.
3. Overemphasis on Direct Competitors: Focusing too much on direct competitors and neglecting indirect competitors.
4. Lack of Objectivity: Allowing personal biases to influence competitor analysis.

Best Practices for Competitor Analysis

1. Conduct Regular Analysis: Regularly monitor competitors and update analysis.
2. Use Multiple Data Sources: Gather data from various sources, including market research reports and social media.
3. Focus on Key Competitors: Prioritize analysis on key competitors.
4. *Maintain Objectivity: Ensure analysis is objective and unbiased.

A buyer's audience persona is a semi-fictional representation of your ideal customer, based on market research and data analysis. Here's a comprehensive guide to creating a



buyer's audience persona:

Elements of a Buyer's Audience Persona

1. Demographics: Age, sex, income, occupation, education, etc.
2. Psychographics: Values, interests, lifestyle, personality, etc.
3. Goals and Challenges: What are their goals, aspirations, and pain points?
4. Behavior Patterns: How do they behave, interact, and make purchasing decisions?
5. Preferred Communication Channels: How do they prefer to receive information and communicate with brands?

Benefits of Creating a Buyer's Audience Persona

1. Improved Marketing Efforts: Targeted marketing efforts that resonate with your audience.
2. Enhanced Customer Experience: Personalized experiences that cater to their needs and preferences.
3. Increased Conversion Rates: Relevant messaging and offers that drive conversions.
4. Better Product Development: Products and services that meet their needs and expectations.

Steps to Create a Buyer's Audience Persona

1. Conduct Market Research: Gather data through surveys, interviews, and online analytics.
2. Analyze Customer Feedback: Review customer reviews, complaints, and suggestions.
3. Identify Patterns and Trends: Look for common characteristics, behaviors, and pain points.
4. Create a Semi-Fictional Representation*: Develop a persona that embodies the characteristics, goals, and challenges of your ideal customer.

Example of a Buyer's Audience Persona

Demographics: 28-40 years old, middle-class Indian family man

Psychographics: Values tradition, quality, and convenience

Goals and Challenges: Seeks authentic, high-quality Indian sweets and snacks for family and friends; struggles to find reliable sources

Behavior Patterns: Regularly shops online and offline; seeks recommendations from



Edit with WPS Office

friends and family

Preferred Communication Channels: Social media, email, and in-store promotions

By creating a buyer's audience persona, you can develop targeted marketing strategies, improve customer experiences, and drive business growth. SEO keyword research is the process of identifying and selecting relevant keywords and phrases that your target audience uses to search for products, services, or information. Here's a comprehensive guide to SEO keyword research:

Importance of Keyword Research

1. Improved Search Engine Rankings: Targeting the right keywords can help you rank higher in search engine results pages (SERPs).
2. Increased Website Traffic: By targeting relevant keywords, you can attract more qualified leads and drive traffic to your website.
3. Better Content Creation: Keyword research helps you create content that resonates with your target audience and addresses their needs.

Seo keyword research

Steps for Conducting Keyword Research

1. Brainstorming: Start by brainstorming a list of keywords related to your business, product, or service.
2. Keyword Research Tools: Utilize keyword research tools like Google Keyword Planner, Ahrefs, SEMrush, or Moz Keyword Explorer to identify relevant keywords.
3. Analyze Competitors: Analyze your competitors' websites and identify gaps in their keyword strategy.
4. Refine and Prioritize: Refine your keyword list by prioritizing high-traffic, low-competition keywords.

Types of Keywords


1. Short-Tail Keywords: Generic, high-traffic keywords (e.g., "Indian sweets").
2. Long-Tail Keywords: Specific, low-competition keywords (e.g., "traditional Indian sweets online").
3. Keyword Phrases: Phrases that include multiple keywords (e.g., "buy traditional Indian sweets online").
4. Lateral Keywords: Related keywords that can help you rank for multiple searches (e.g., "Indian snacks" and "Indian desserts").

Keyword Research Tools

1. Google Keyword Planner A free tool that provides keyword suggestions and traffic estimates.



Edit with WPS Office

- 
2. Ahrefs: A comprehensive tool that offers keyword research, backlink analysis, and content analysis.
 3. SEMrush: A tool that provides keyword research, competitor analysis, and technical SEO audits.
 4. Moz Keyword Explorer: A tool that offers keyword research, competitor analysis, and SERP analysis.

Best Practices for Keyword Research

1. Conduct Thorough Research: Take the time to conduct comprehensive keyword research.
2. Use Relevant Keywords: Use keywords that are relevant to your business and target audience.
3. Prioritize Long-Tail Keywords: Focus on long-tail keywords to reduce competition and increase conversion rates.
4. Monitor and Adjust: Continuously monitor your keyword performance and adjust your strategy as needed.

By following these steps and best practices, you can conduct effective keyword research and improve your website's visibility, traffic, and conversion rate



Here's a summary:

Keyword research

Keyword research is crucial for improving search engine rankings, increasing website traffic, and creating effective content. To conduct keyword research:

1. Identify importance and types of keywords (short-tail, long-tail, keyword phrases, lateral keywords).
2. Utilize keyword research tools (Google Keyword Planner, Ahrefs, SEMrush, Moz Keyword Explorer).
3. Follow steps: brainstorming, keyword research tools, competitor analysis, refine and prioritize.
4. Best practices: conduct thorough research, use relevant keywords, prioritize long-tail keywords, monitor and adjust.
5. Track keyword research metrics: search volume, competition, cost-per-click (CPC), keyword difficulty.

By following these guidelines, you can conduct effective keyword research and improve your website's visibility, traffic, and conver

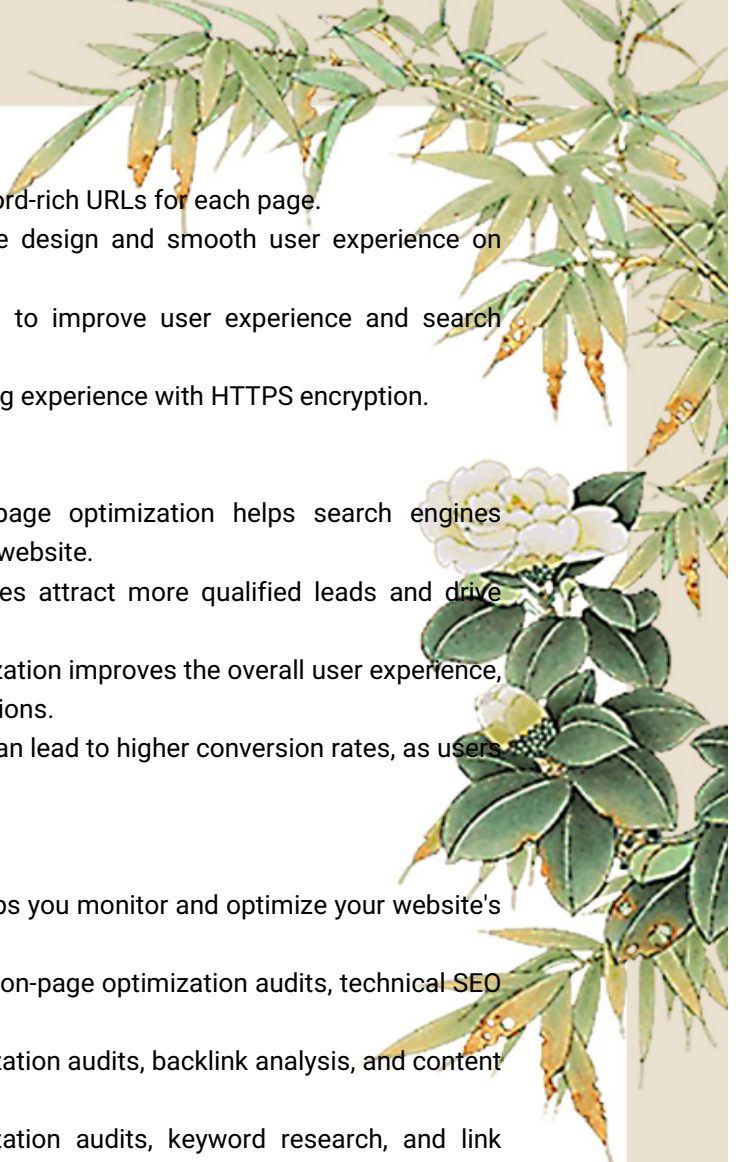
On page optimization

On-page optimization refers to the process of optimizing individual web pages to rank higher in search engines and improve user experience. Here's a comprehensive guide to on-page optimization:

Elements of On-Page Optimization

1. Title Tags: Unique, descriptive, and keyword-rich title tags for each page.
2. Meta Descriptions: Compelling, informative, and keyword-inclusive meta descriptions for each page.
3. Header Tags: Organized header tags (H1-H6) to structure content and highlight key points.
4. Content Optimization: High-quality, engaging, and keyword-rich content that provides value to users.
5. Image Optimization: Optimized images with descriptive alt tags, file names, and compression.
6. Internal Linking: Strategic internal linking to help users and search engines navigate the website.



- 
7. URL Structure: Clean, descriptive, and keyword-rich URLs for each page.
 8. Mobile-Friendliness: Ensuring a responsive design and smooth user experience on mobile devices.
 9. Page Speed: Optimizing page load times to improve user experience and search engine rankings.
 10. SSL Encryption: Ensuring a secure browsing experience with HTTPS encryption.

Benefits of On-Page Optimization

1. Improved Search Engine Rankings: On-page optimization helps search engines understand the content and relevance of your website.
2. Increased Website Traffic: Optimized pages attract more qualified leads and drive traffic to your website.
3. Enhanced User Experience: On-page optimization improves the overall user experience, leading to increased engagement and conversions.
4. Better Conversion Rates: Optimized pages can lead to higher conversion rates, as users are more likely to take desired actions.

Tools for On-Page Optimization

1. Google Search Console: A free tool that helps you monitor and optimize your website's search engine presence.
2. SEMrush: A comprehensive tool that offers on-page optimization audits, technical SEO audits, and competitor analysis.
3. Ahrefs: A tool that provides on-page optimization audits, backlink analysis, and content analysis.
4. Moz: A tool that offers on-page optimization audits, keyword research, and link building tools.

Best Practices for On-Page Optimization

1. Conduct Regular Audits: Regularly audit your website to identify areas for improvement.
2. Use Keyword Research: Use keyword research to inform your on-page optimization strategy.
3. Optimize for User Experience: Prioritize user experience and ensure that your website is easy to navigate and use.
4. Monitor and Adjust: Continuously monitor your website's performance and adjust your on-page optimization strategy as needed.

Content ideas and marketing



This comprehensive marketing plan for Haldiram's covers various strategies to increase brand awareness, engage with customers, and drive sales. Here's a summarized version:

Content Ideas

- Recipe videos
- Behind-the-scenes content
- Customer testimonials
- Indian festival content
- Product reviews
- Health and wellness content
- User-generated content
- Infographics

Marketing Strategies

- Social media marketing
- Influencer marketing
- Email marketing
- Content marketing
- Paid advertising
- Event marketing
- Referral marketing
- Loyalty program

Digital Marketing Strategy

- Search Engine Optimization (SEO)
- Pay-Per-Click (PPC) advertising
- Social media advertising
- Email marketing automation
- Content marketing automation

Measurement and Evaluation

- Track website analytics
- Monitor social media metrics
- Measure email marketing metrics
- Collect customer feedback

This plan aims to leverage multiple channels to reach and engage with Haldiram's target



audience, ultimately driving sales and revenue growth.

Content ideas generating strategy s

Here's a shorter version:

Content Idea Generation Strategies*

1. Brainstorming: Mind mapping, free writing, SCAMPER
2. Research Keyword research, trend analysis, competitor analysis
3. Audience-Centric: Customer feedback, surveys, social media listening
4. Tools: HubSpot, Portent, Content Forest
5. Other: Reverse engineer, analogies, content calendar

These strategies help generate new and engaging content ideas that resonate with your audience.

Marketing strategy s

Here's a concise version:

Marketing Strategies

1. Digital SEO, PPC, social media, content, email marketing
2. Traditional: Print ads, events, PR, referrals, direct mail
3. Influencer/Partnership: Influencer marketing, affiliate marketing, partnerships, sponsorships
4. Data-Driven: Data analytics, personalization, account-based marketing
5. Other: Content calendar, marketing automation, customer experience marketing

These strategies can help businesses reach and engage with their target audience, drive conversions, and build brand awareness.

Content creat and creation

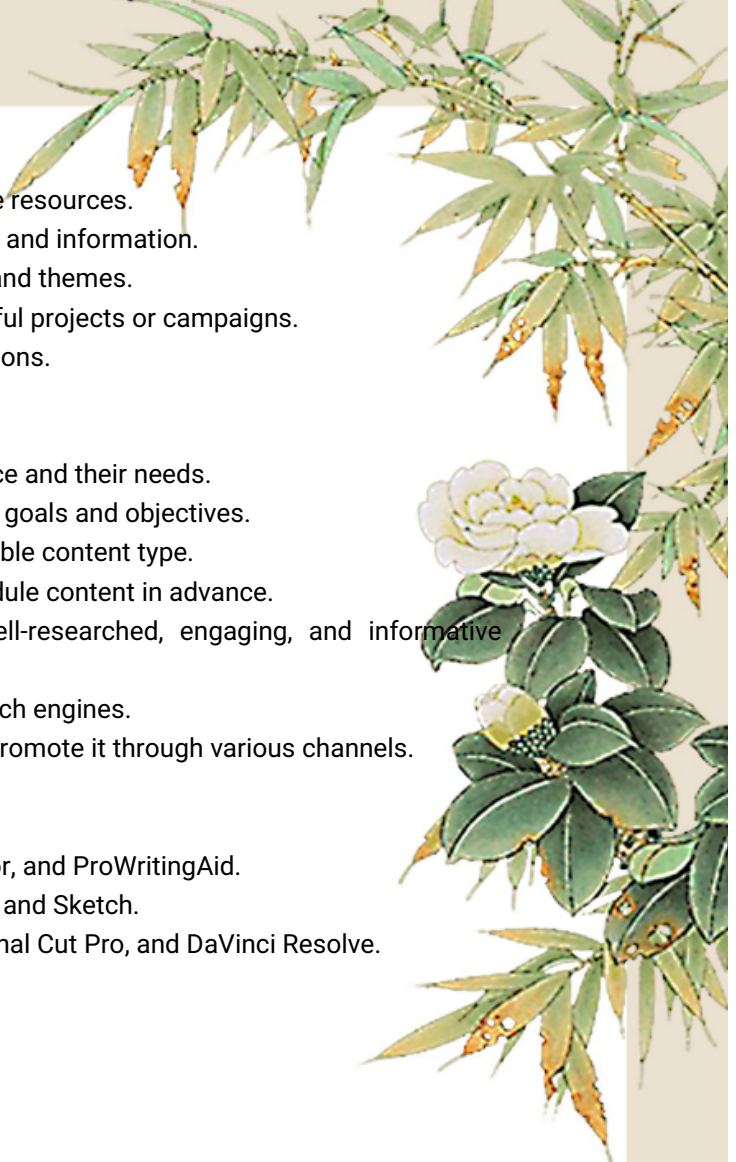
Here's a comprehensive guide to content creation:

Types of Content

1. Blog Posts: Informative articles on a company blog.
2. Videos: Explainer videos, product demos, and live streams.
3. Social Media Posts: Short-form content for social media platforms.



Edit with WPS Office

- 
4. E-books and Guides: In-depth, downloadable resources.
 5. Infographics: Visual representations of data and information.
 6. Podcasts: Audio content on various topics and themes.
 7. Case Studies: Detailed analyses of successful projects or campaigns.
 8. Webinars: Live or recorded online presentations.

Content Creation Process

1. Define Target Audience: Identify the audience and their needs.
2. Determine Content Goals: Establish content goals and objectives.
3. Choose Content Type: Select the most suitable content type.
4. Develop a Content Calendar: Plan and schedule content in advance.
5. Create High-Quality Content: Develop well-researched, engaging, and informative content.
6. Optimize for SEO: Optimize content for search engines.
7. Publish and Promote: Publish content and promote it through various channels.

Content Creation Tools

1. Writing Tools: Grammarly, Hemingway Editor, and ProWritingAid.
2. Design Tools: Canva, Adobe Creative Cloud, and Sketch.
3. Video Editing Tools: Adobe Premiere Pro, Final Cut Pro, and DaVinci Resolve.

Post creations

Here's a concise version:

Post Creation Guide


1. Types of Posts: Blog posts, social media posts, video posts, podcast posts, infographic posts.
2. Post Creation Process: Define target audience, determine post goals, choose post type, develop content calendar, create high-quality content, optimize for SEO, publish and promote.
3. Post Creation Tools: Writing tools, design tools, video editing tools, project management tools.
4. Best Practices: Focus on quality, be consistent, repurpose content, measure and analyze, stay up-to-date.
5. Post Creation Challenges: Producing high-quality content, consistency, measuring ROI,



Edit with WPS Office

staying up-to-date.

6. Overcoming Challenges: Develop a content strategy, invest in quality tools, collaborate with experts, continuously measure and analyze.





Design s vedios editing

Here's a concise summary:

Design and Video Editing Concepts

Design Concepts

1. Color Theory
2. Typography
3. Composition
4. Branding
5. UX Design

Video Editing Concepts

1. Storytelling
2. Pacing
3. Transitions
4. Color Grading
5. Sound Design

Social media and campaign s

Here's a concise version:

Social Media and Campaigns

Platforms


1. Facebook
2. Instagram
3. Twitter
4. LinkedIn
5. YouTube

Campaign Types

1. Awareness
2. Engagement



Edit with WPS Office

- 
3. Conversion
 4. Influencer
 5. User-Generated Content (UGC)

Strategies

1. Content Marketing
2. Paid Advertising
3. Influencer Marketing
4. Social Media Listening
5. Social Media Analytics

Tools

1. Hootsuite
2. Buffer
3. Sprout Social
4. Canva

Best Practices

1. Define Clear Objectives
2. Create Engaging Content
3. Use Paid Advertising
4. Monitor and Measure Performance
5. Engage with Audiences

Conclusion.

Here's a conclusion:

In conclusion, effective content creation, social media management, and campaign execution are crucial for businesses to succeed in today's digital landscape. By understanding the various types of content, social media platforms, and campaign strategies, businesses can create engaging content, build strong online presence, and drive meaningful results. Remember to stay focused on quality, consistency, and audience engagement to maximize your online impact.

