
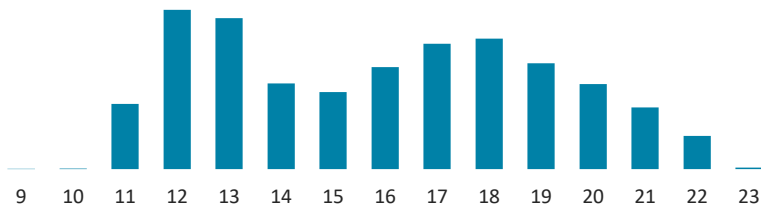




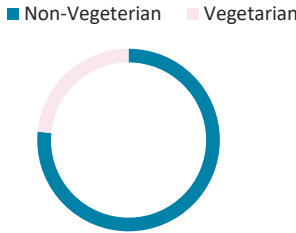
Pizza Sales Performance Dashboard




BY ORDER TIME



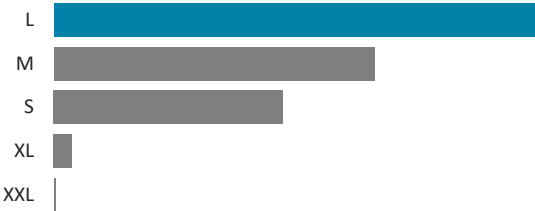
VEG. Vs NON-VEG ORDERS



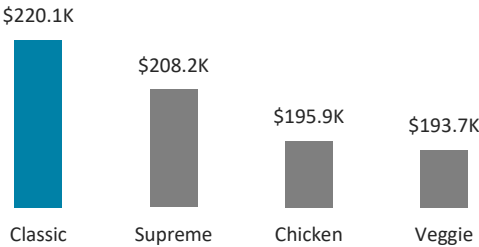
REVENUE BY DAY



REVENUE BY PIZZA SIZE



REVENUE BY PIZZA CATEGORY



TOP EARNING PIZZA FLAVOURS

pizza_name	Revenue	No. of Orders
The Barbecue Chicken Pizza	\$42.8K	\$2.4K
The California Chicken Pizza	\$41.4K	\$2.3K
The Classic Deluxe Pizza	\$38.2K	\$2.4K
The Spicy Italian Pizza	\$34.8K	\$1.9K
The Thai Chicken Pizza	\$43.4K	\$2.3K
The Southwest Chicken Pizza	\$34.7K	\$1.9K
The Italian Supreme Pizza	\$33.5K	\$1.8K