

BANK LOAN REPORT | SUMMARY



Summary

Overview

Details

State

All

Grade

All

Purpose

All

Total Loan Applications

38.6K

MTD

4.3K

MoM

6.91%

Total Funded Amount

\$435.8M

MTD

\$54.0M

MoM

13.04%

Total Amount Received

\$473.1M

MTD

\$58.1M

MoM

15.84%

Average Interest Rate

12.0%

MTD

12.36%

MoM

3.47%

Average DTI Ratio

13.33%

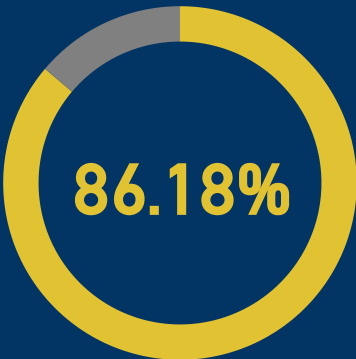
MTD

13.67%

MoM

2.73%

GOOD LOAN ISSUED



Good Loan Applications

33.2K

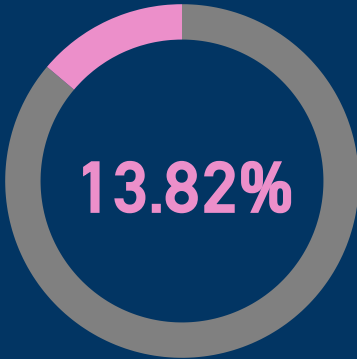
Good Loan Funded Amount

\$370.2M

Good Loan Recieved Amount

\$435.8M

BAD LOAN ISSUED



Bad Loan Applications

5.3K

Bad Loan Funded Amount

\$65.5M

Bad Loan Recieved Amount

\$37.3M

LOAN STATUS

Loan Status	Total Loan Applications	Total Funded Amount	Total Amount Recieved	MTD Funded Amount	MTD Amount Recieved	Average Interest Rate	Average DTI Ratio
Current	1098	\$18,866,500	\$24,199,914	\$3,946,625	\$4,934,318	15.10%	14.72%
Charged Off	5333	\$65,532,225	\$37,284,763	\$8,732,775	\$5,324,211	13.88%	14.00%
Fully Paid	32145	\$351,358,350	\$411,586,256	\$41,302,025	\$47,815,851	11.64%	13.17%
Grand Total	38576	\$435,757,075	\$473,070,933	\$53,981,425	\$58,074,380	12.05%	13.33%

BANK LOAN REPORT | OVERVIEW



Summary

Overview

Details

Select Measure

Total Loan Appl... ▾

State

All ▾

Grade

All ▾

Good v Bad Loan

All ▾

Total Loan Applications

38.6K

MTD

4.3K

MoM

6.91%

Total Funded Amount

\$435.8M

MTD

\$54.0M

MoM

13.04%

Total Amount Received

\$473.1M

MTD

\$58.1M

MoM

15.84%

Average Interest Rate

12.0%

MTD

12.36%

MoM

3.47%

Average DTI Ratio

13.33%

MTD

13.67%

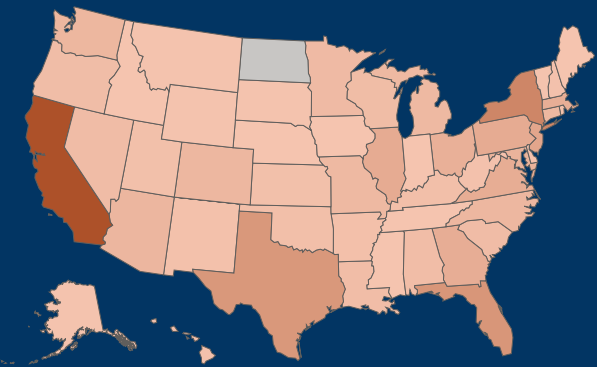
MoM

2.73%

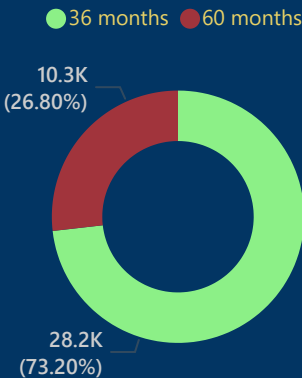
Total Loan Applications by Month



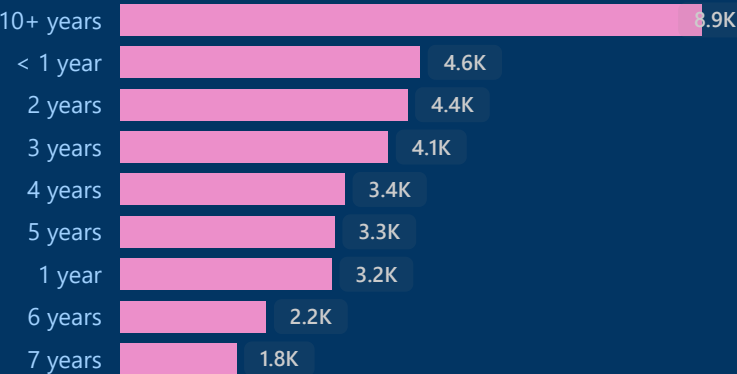
Total Loan Applications by State



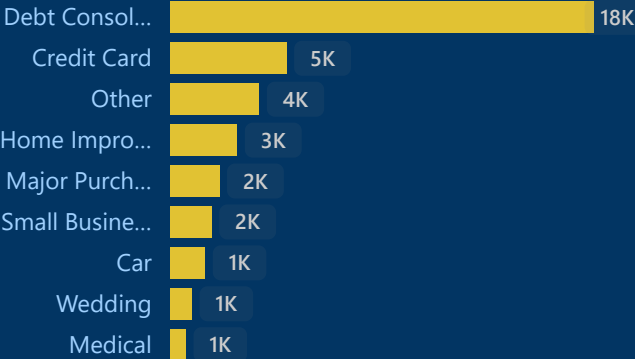
Total Loan Applications by Term




Total Loan Applications by Employee Duration



Total Loan Applications by Loan Purpose



Total Loan Applications by Home Ownership



BANK LOAN REPORT | DETAILS



Total Loan Applications

38.6K

MTD

4.3K

MoM

6.91%

Total Funded Amount

\$435.8M

MTD

\$54.0M

MoM

13.04%

Total Amount Received

\$473.1M

MTD

\$58.1M

MoM

15.84%

Average Interest Rate

12.0%

MTD

12.36%

MoM

3.47%

Average DTI Ratio

13.33%

MTD

13.67%

MoM

2.73%

Summary

Overview

Details

State

All

Grade

All

Good v Bad Loan

All

ID	Purpose	Home Ownership	Grade	Sub-Grade	Issue Date	Total Funded Amount	Interest Rate	Installment	Total Amount Recieved
65426	Car	MORTGAGE	B	B1	Monday, August 09, 2021	\$4,000	11.14%	131.22	\$2,755
112245	Car	RENT	A	A2	Wednesday, July 07, 2021	\$5,000	7.43%	155.38	\$5,594
120525	Car	RENT	C	C3	Saturday, August 07, 2021	\$4,000	10.91%	130.79	\$4,708
126392	Car	MORTGAGE	A	A4	Tuesday, September 07, 2021	\$10,000	8.07%	313.67	\$10,435
196380	Car	RENT	A	A4	Friday, January 08, 2021	\$11,000	8.07%	345.06	\$12,247
206181	Car	RENT	A	A1	Friday, January 08, 2021	\$3,500	7.12%	108.27	\$3,863
207910	Car	MORTGAGE	A	A2	Friday, January 08, 2021	\$2,225	7.43%	69.14	\$2,508
211723	Car	OWN	C	C2	Friday, January 08, 2021	\$8,000	11.09%	262.26	\$2,135
219000	Car	RENT	B	B1	Friday, January 08, 2021	\$5,500	9.20%	175.42	\$6,320
219070	Car	RENT	B	B5	Monday, February 08, 2021	\$6,000	10.46%	194.91	\$6,982
226154	Car	MORTGAGE	E	E1	Friday, January 08, 2021	\$5,000	13.93%	170.72	\$6,146
243406	Car	MORTGAGE	B	B2	Monday, February 08, 2021	\$6,000	9.76%	192.93	\$6,945