

# Report on Indian Startup Funding Dataset on Kaggle


## Amount spent by Investors

| Investors Name  | Amount in USD      |
|---|--------------------|
| Westbridge Capital  | 3952000000         |
| Softbank  | 2500000000         |
| SoftBank Group  | 1467000000         |
| Microsoft, eBay, Tencent Holdings   | 1400000000         |
| Vijay Shekhar Sharma  | 1000150000         |
| Steadview Capital and existing investors  | 700000000          |
| Alibaba Group, Ant Financial  | 680000000          |
| SoftBank Vision Fund  | 601000000          |
| Altimeter Capital, DST Global   | 585000000          |
| Alibaba, Foxconn, Softbank  | 500000000          |
| Baillie Gifford, Falcon Edge Capital, Tiger Global, SoftBank Group, DST Global, Didi Kuaidi | 500000000          |
| <b>Total</b>  | <b>13885150000</b> |

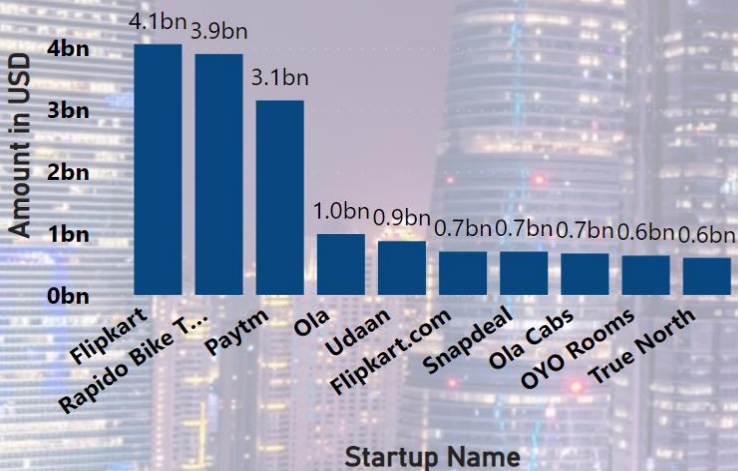
## Amount Spent in startups by City

| City Location    | Amount in USD      |
|------------------|--------------------|
| <b>Bangalore</b> | <b>18474508863</b> |
| Mumbai           | 4921185015         |
| New Delhi        | 3017816875         |
| Gurgaon          | 3005296135         |
| Noida            | 1262864000         |
| Gurugram         | 865932523          |
| Chennai          | 718767000          |
| Pune             | 633082000          |
| Menlo Park       | 450000000          |
| Hyderabad        | 401076230          |
| <b>Total</b>     | <b>33750528641</b> |

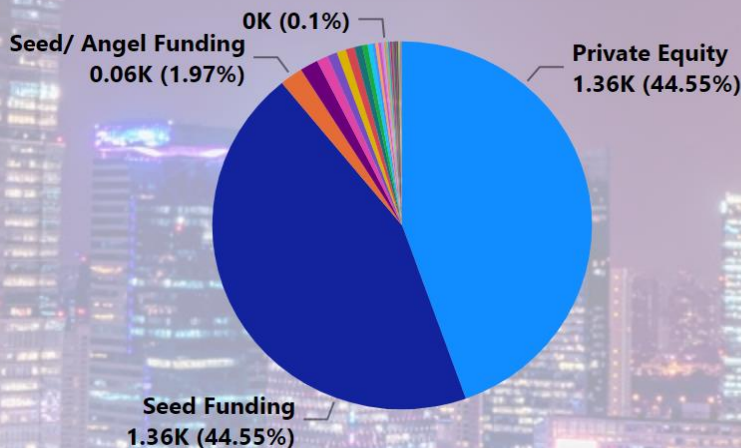
## Most fundings by a startup and their type of funding



## Most fundings taken by a startup



## Investment types



## Amount invested in different industries

