

Credit Card Transaction Report

Client number by QTR

Q2

Q3

Q1

Q4

Weeks

All

Total Revenue

46M

Total Transaction
Credit

581K

Total Transaction
Amount

37M

Total Interest

6.50M

Gender

F

5.39K

M

3.83K

Card Category

Blue

Platinum

Gold

Silver

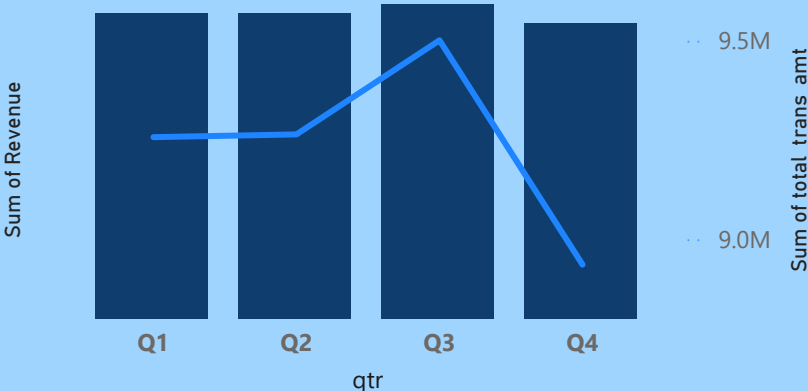
card_category	Sum of Revenue	Sum of total_trans_amt	Sum of interest_earned
---------------	----------------	------------------------	------------------------

Blue	46139398	36957875	6,495,887.74
------	----------	----------	--------------

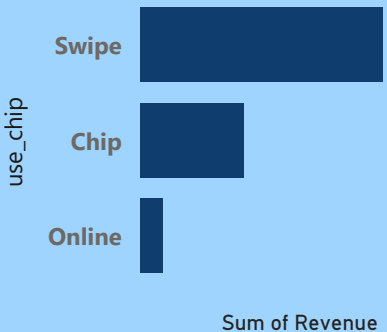
Total	46139398	36957875	6,495,887.74
-------	----------	----------	--------------

QTR Revenue and total transaction count

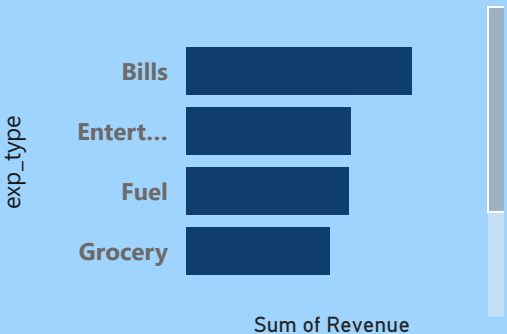
Sum of Revenue Sum of total_trans_amt



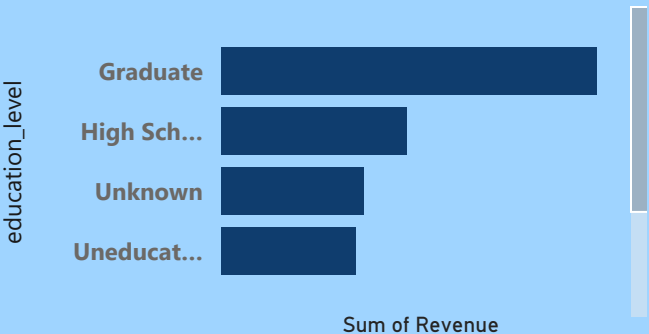
Revenue by card category



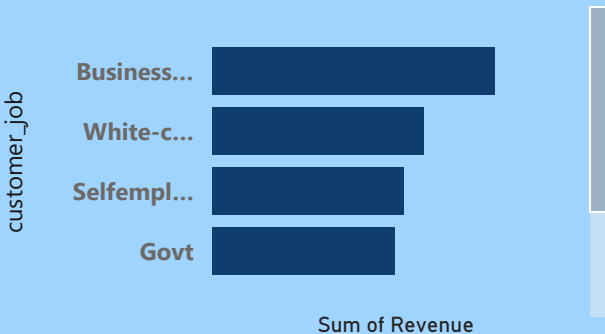
Revenue by expenditure type



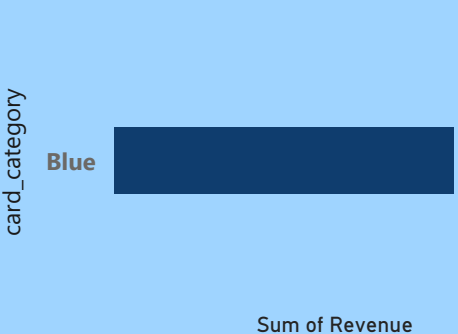
Revenue by education level



Revenue by customer jobs



Revenue by card category



Credit Card Customer Report

Client number by QTR

Q2

Q3

Q1

Q4

Weeks

All

Total Revenue

46M

Total Transaction Credit

581K

Total Income

479M

Customer Satisfaction Avg Score

3.19

Gender

M

26M

F

20M

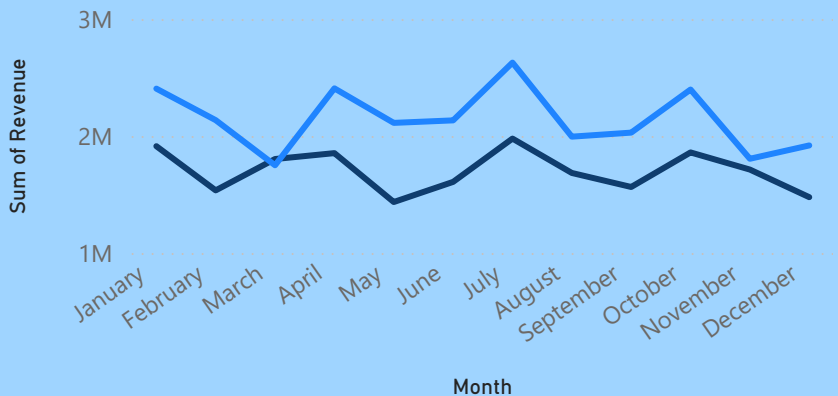
Card Category

Blue

Gold

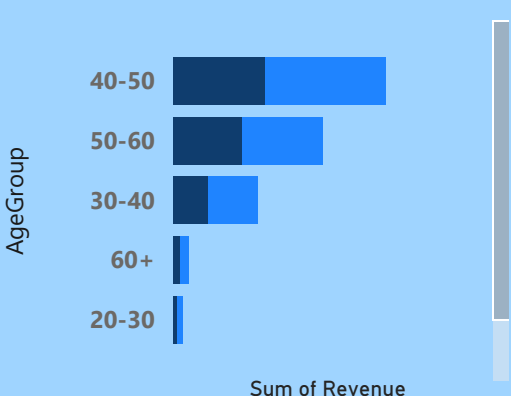
Revenue by Month

Gender ● F ● M



Revenue by Age Group

gender ● F ● M

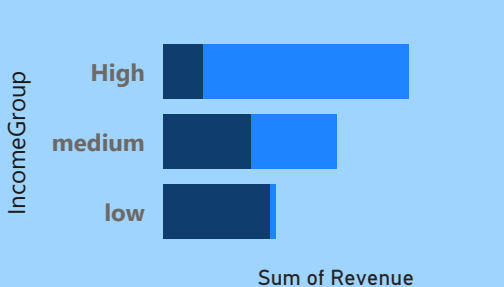


customer_job Sum of income Sum of Revenue Sum of interest_earned

Retirees	46571534	4342360	605,200.55
Blue-collar	67142033	6401617	882,560.03
Govt	81720809	7448613	1,057,422.44
Selfemployeed	71304986	7801397	1,056,306.19
White-collar	89814630	8612559	1,222,383.75
Total	478817411	46139398	6,495,887.74

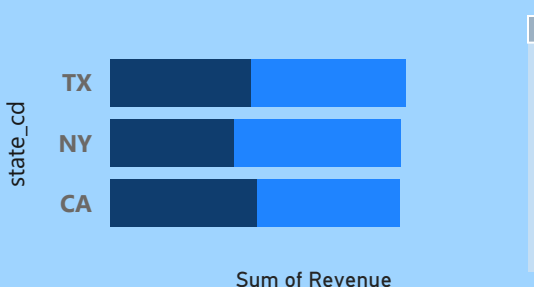
Revenue by Income Group

gender ● F ● M



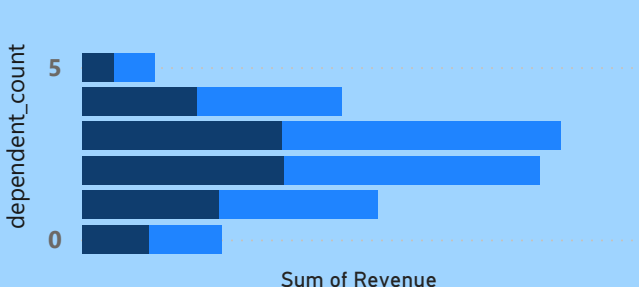
Top 5 States

gender ● F ● M



Revenue by Education Level

gender ● F ● M



Revenue by Education Level

gender ● F ● M

