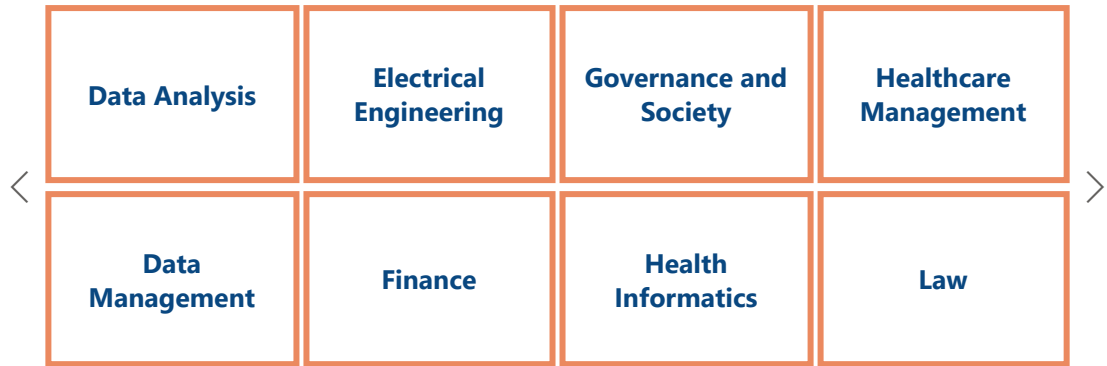


# ONLINE COURSES ANALYSIS

## Category




## Sub-Category




Category	Language	Count of of viewers
Total		

Category	Sub-Category	Average of Length of skills	Count of of viewers
Data Science		5.85	368
Total		5.85	368

## COURSE TYPE POPULARITY



## TOP 3 INSTRUCTORS



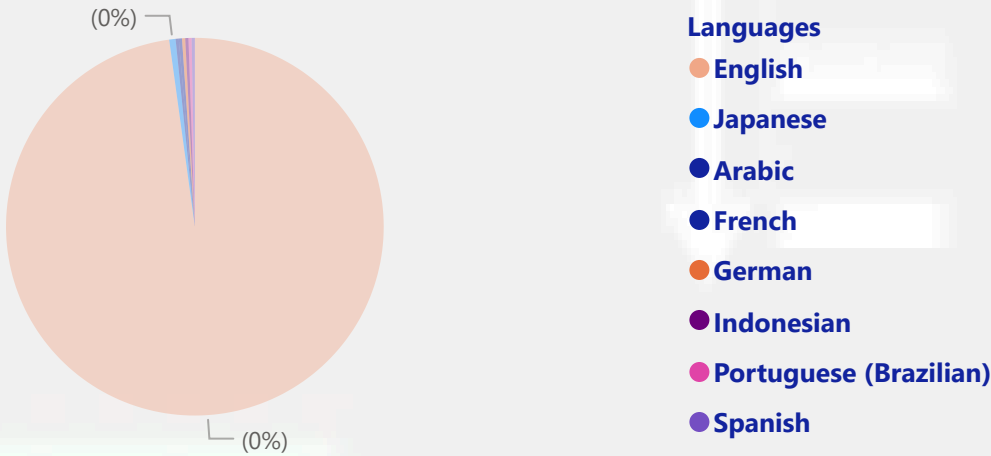
## VIEWERSHIP ON THE BASIS OF LECTURE DURATIONS



## COURSES AS PER LANGUAGE & SUB-CATEGORY



## DEMANDING LANGUAGES



## NUMBER OF VIEWERS AS PER SUBTITLES COUNT

