

Federal
Financial
Aid

Donor countries and the recipient countries of the financial aids

9.64bn

sum of amount contributed by the donors

2

types of flow

9

Count of Recipient type

9.71bn

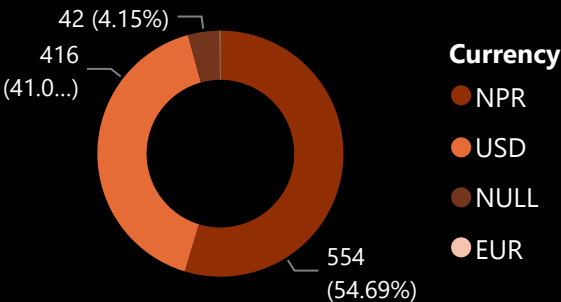
sum of amount given to the recipient

Aid_type

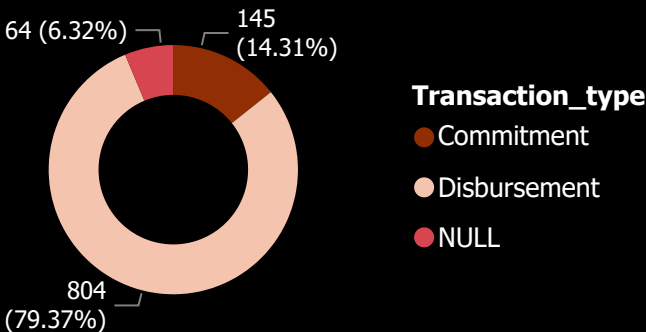
All

Aid_type	Amount_earned	count_aid
Cash	9,039,808,382.65	912
Inkind	673,841,285.00	100

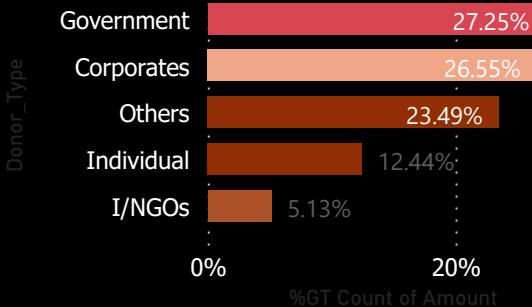
Different currency_type



Different transaction_type



% of different Donor_type



Recipient_country	Amount received
Singapore	109,170.00
Japan	233,800.00
Canada	1,405,650.00
United Arab Emirates	1,497,414.00
Australia	1,587,667.00
Norway	3,306,003.00
United Kingdom	24,162,287.00
United States	60,379,246.00
Not Known	987,245,547.00
Not Applicable	4,084,217,533.55
Nepal	4,547,369,469.10

Amount each country contributed and the number of times they contibuted.

