

Topic: Rifle Assembly

Yuhao Lan (yl5010)

Konstantinos Anagnostopoulos (ka3037)

Rifle Assembly Academy

Learn how to assemble a SAR21 rifle:



Continue

SAR21 is ...

A Semi-Auto Rifle designed and manufactured in Singapore, chambered for the 5.56x45mm cartridge.




Continue

Rifle Assembly Academy - SAR21



I have finished observing

Rifle Assembly Academy - SAR21



Each part of an SAR21



I have finished observing

Each part of an SAR21



I have finished observing

Each part of SAR21



I have finished observing

Each part of SAR21 - Quiz

Score: 0



Magazine

Upper Receiver Group

Bolt Group

Each part of SAR21

Score: -2



-2

Magazine

Upper Receiver Group

Bolt Group

Each part of SAR21

Score: 3



+5

Magazine

Upper Receiver Group

Bolt Group

You have passed the introductory quiz!

[Proceed to rifle assembly](#)


[Return to home](#)

Rifle Assembly Academy



Continue

Rifle Assembly Academy



Magazine

Back to
previous step

Continue

Rifle Assembly Academy



Lower Receiver Group

Back to
previous step

Continue

Rifle Assembly Academy



Upper Receiver Group

Back to
previous step

Continue

Rifle Assembly Academy



[Back to
previous step](#)

[Continue](#)

Rifle Assembly Academy




Bolt Group

Back to
previous step

Take quiz


Rifle Assembly Academy - Quiz



Drag and drop here
Assemble your rifle

Timer: 00:00

Rifle Assembly Academy - Quiz



Timer: 00:24

Rifle Assembly Academy - Quiz



Timer: 05:18

Rifle Assembly Academy - Quiz



Timer: 05:30

Score: 100

Congratulations! You have
assembled your SAR21 correctly!



[Back to home](#)