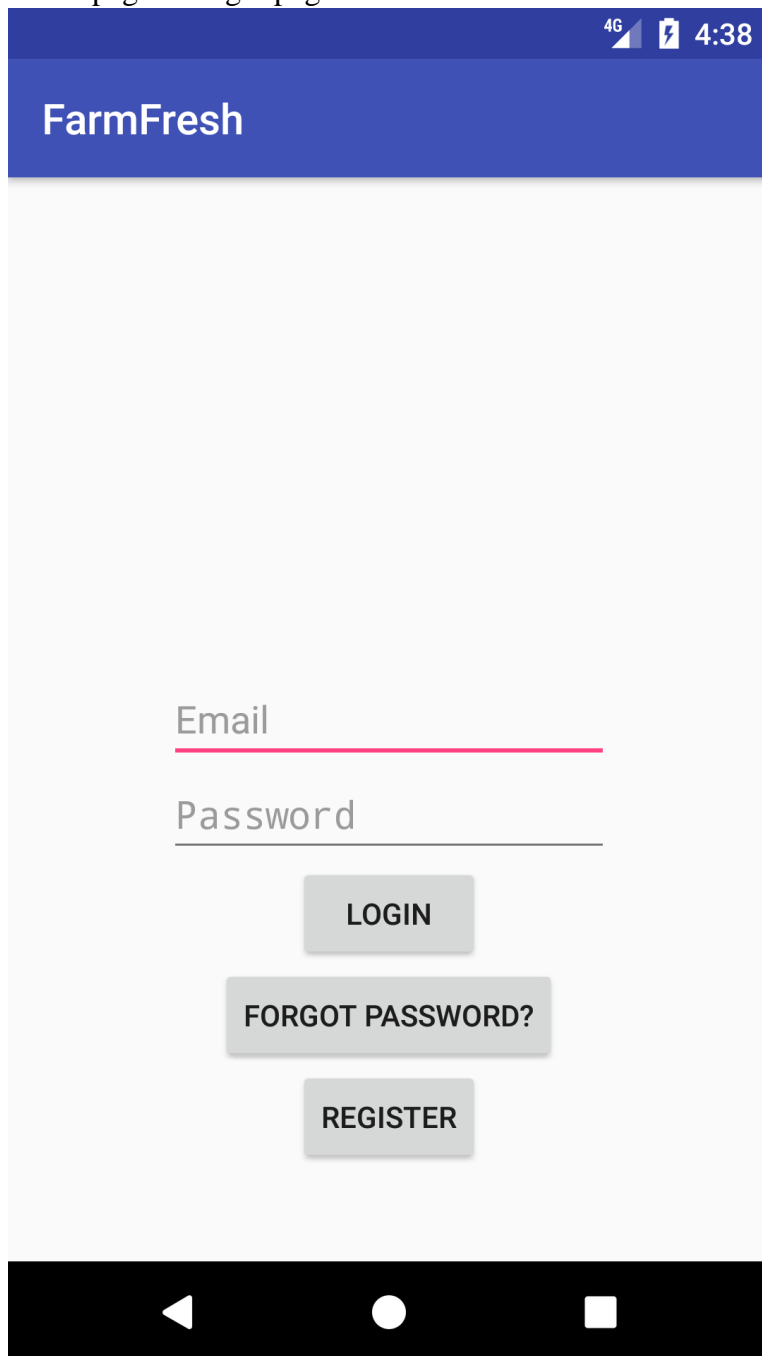


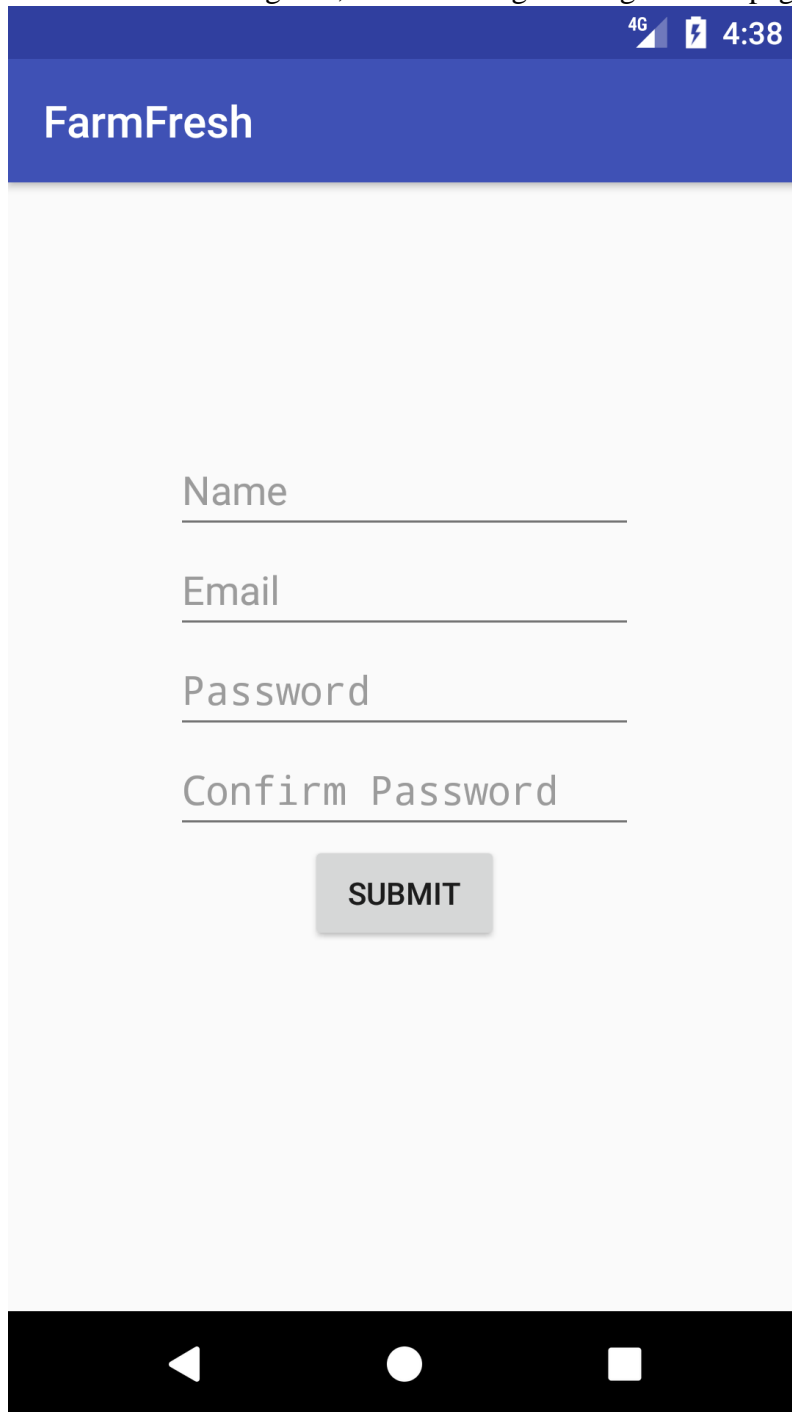
1) Initial page is Login page



The screenshot shows a mobile application interface for 'FarmFresh'. At the top, there is a dark blue header with the app name 'FarmFresh' in white. Below the header, the main area is light gray. It features two input fields: 'Email' and 'Password', each with a pink underline. Below the 'Password' field, there are three buttons: 'LOGIN', 'FORGOT PASSWORD?', and 'REGISTER', all in a light gray box with black text. At the bottom, there is a black navigation bar with three white icons: a back arrow, a home circle, and a recent apps square. The status bar at the very top shows '4G', a battery icon, and the time '4:38'.

From here user has choices to login (if he has an account), reset password or register.

- 2) If user chooses to register, then he will go to Registration page shown below



The image shows a mobile application registration screen. At the top, there is a dark blue header bar with the text "FarmFresh" in white. Above the header, a status bar shows "4G", a battery icon, and the time "4:38". The main content area is light gray and contains four text input fields stacked vertically, each with a label above it: "Name", "Email", "Password", and "Confirm Password". Below these fields is a gray rectangular button with the text "SUBMIT" in black. At the bottom of the screen is a black navigation bar with three white icons: a back arrow, a circle, and a square.

4G 4:38

**FarmFresh**

Name

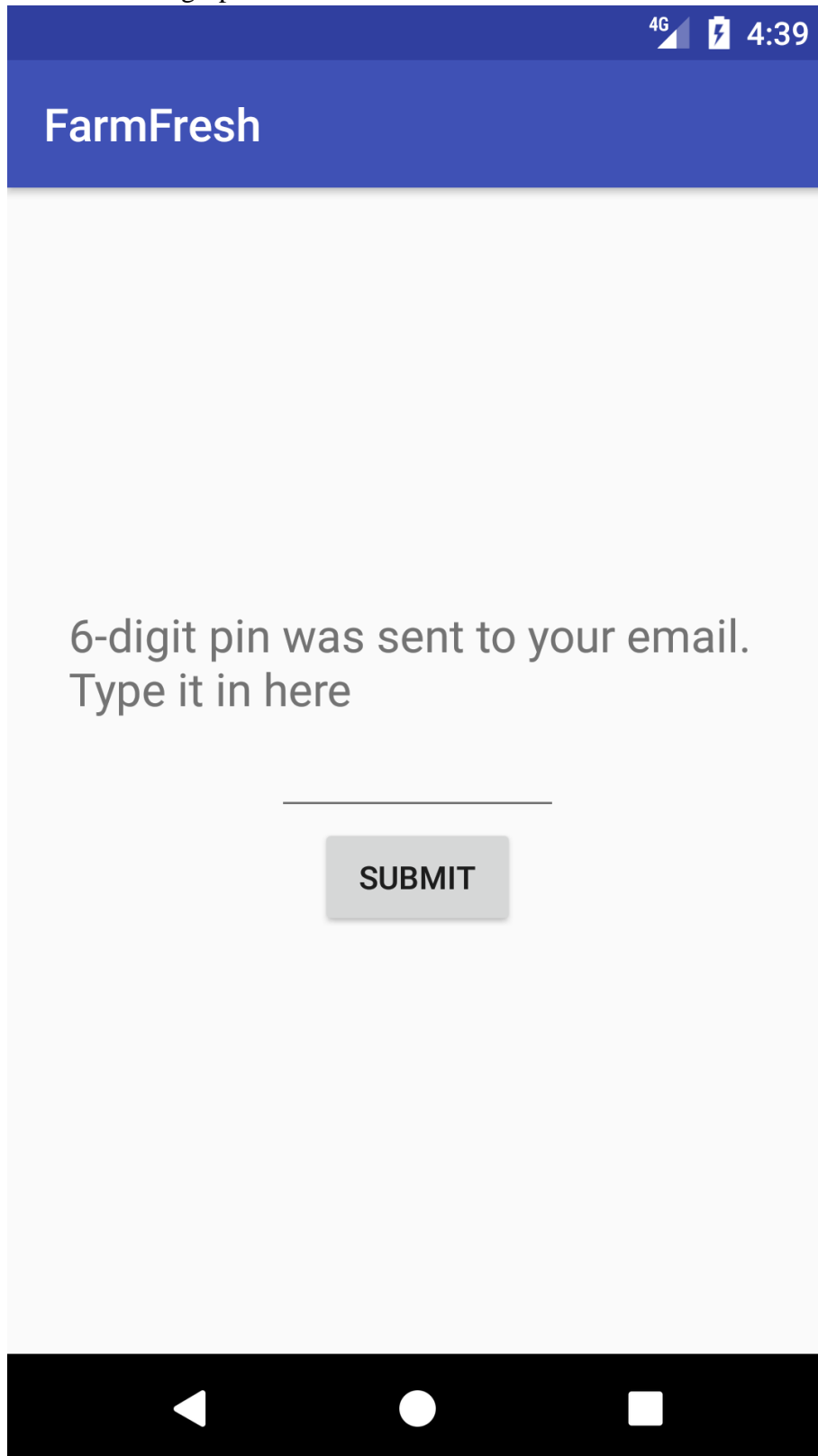
Email

Password

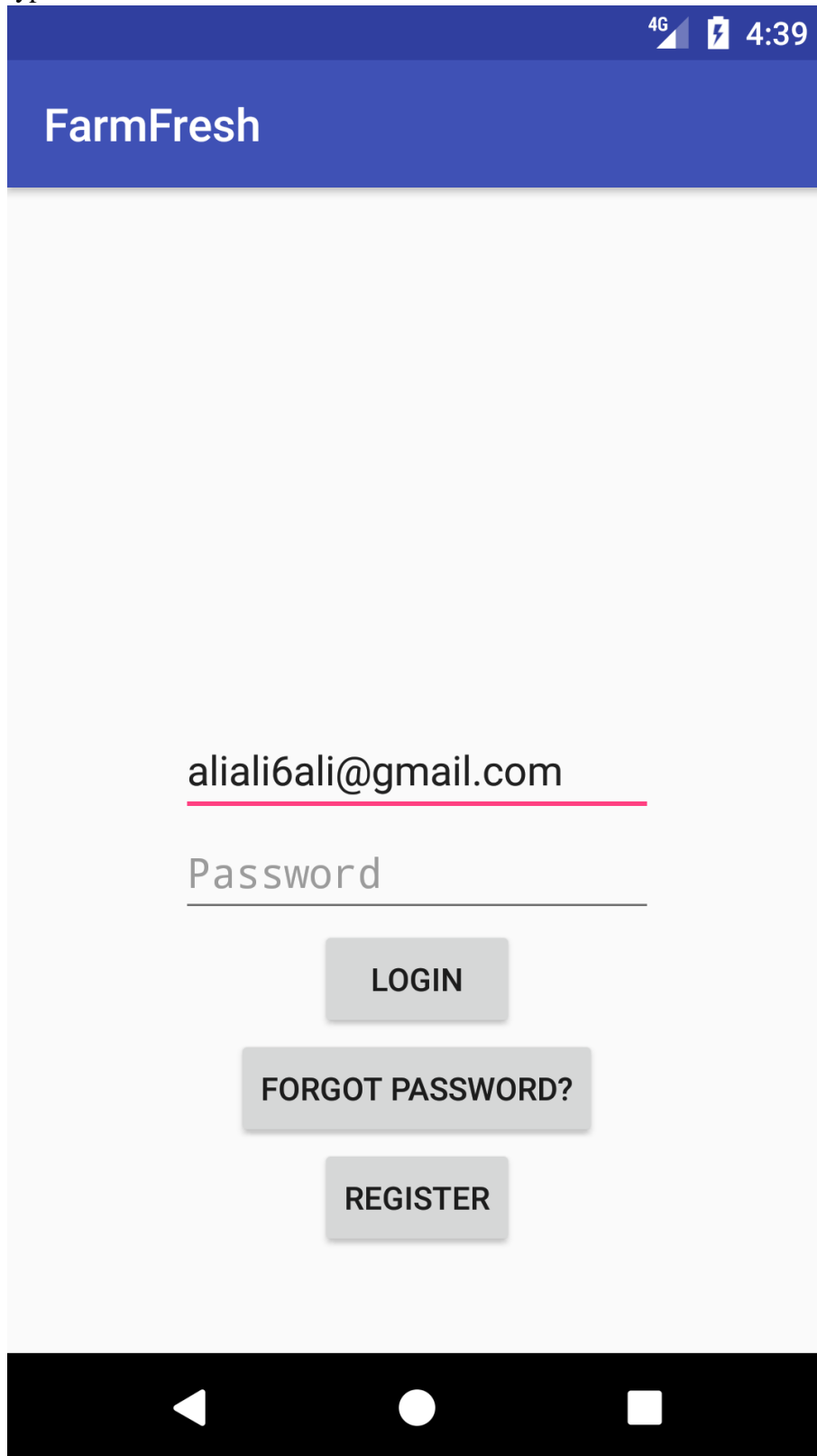
Confirm Password

SUBMIT

After entering credentials and hitting submit button pin page will show up where user must enter 6-digit pin that was emailed to them.



After entering pin code user will be redirected to login page with their email already typed in.



The image shows a mobile application interface for 'FarmFresh'. At the top, there is a dark blue header with the app name 'FarmFresh' in white. Below the header, the main content area is light gray. In the center, there are two input fields: the first contains the email 'aliali6ali@gmail.com' and the second is labeled 'Password'. Below these fields are three buttons: 'LOGIN', 'FORGOT PASSWORD?', and 'REGISTER'. The bottom of the screen features a black navigation bar with three white icons: a back arrow, a home circle, and a recent apps square. The status bar at the very top shows '4G', a battery icon, and the time '4:39'.

4G 4:39

# FarmFresh

aliali6ali@gmail.com

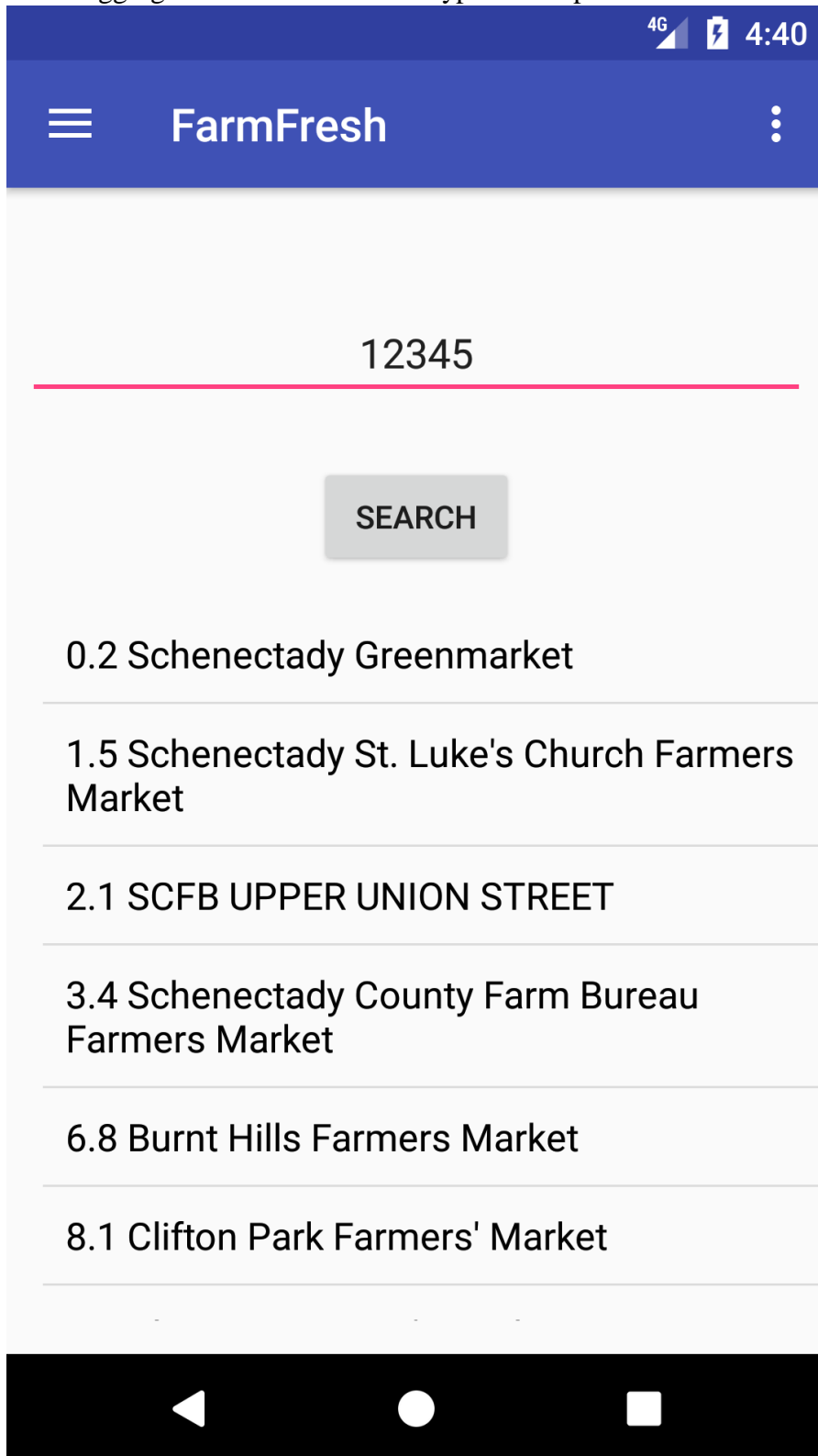
Password

LOGIN

FORGOT PASSWORD?

REGISTER

After logging in user will be able to type their zip code to search for markets nearby.



The screenshot displays the FarmFresh mobile application. At the top, a dark blue header bar contains a hamburger menu icon on the left, the text "FarmFresh" in the center, and a vertical ellipsis icon on the right. Below the header, the status bar shows "4G", a battery icon, and the time "4:40". The main content area has a light gray background. A text input field contains the zip code "12345", with a pink underline below it. Below the input field is a gray button with the text "SEARCH". Underneath the button is a list of six farmers markets, each separated by a horizontal line. The list items are: "0.2 Schenectady Greenmarket", "1.5 Schenectady St. Luke's Church Farmers Market", "2.1 SCFB UPPER UNION STREET", "3.4 Schenectady County Farm Bureau Farmers Market", "6.8 Burnt Hills Farmers Market", and "8.1 Clifton Park Farmers' Market". At the bottom of the screen is a black navigation bar with three white icons: a back arrow, a circle, and a square.

4G 4:40

≡ FarmFresh ⋮

12345

SEARCH

0.2 Schenectady Greenmarket

1.5 Schenectady St. Luke's Church Farmers Market

2.1 SCFB UPPER UNION STREET

3.4 Schenectady County Farm Bureau Farmers Market

6.8 Burnt Hills Farmers Market

8.1 Clifton Park Farmers' Market

If user instead chooses to reset password pin code will be generated and user will type it, and then he will be able to reset password and return to login page.

The image shows a mobile application interface for 'FarmFresh'. At the top, there is a dark blue header with the app name 'FarmFresh' in white. Below the header, the main content area is light gray. It displays the text '6-digit pin was sent to your email. Type it in here' in a dark gray font. Below this text is a horizontal line, and underneath that is a gray rectangular button with the word 'SUBMIT' in black capital letters. At the very bottom of the screen is a black navigation bar with three white icons: a back arrow, a circle, and a square.

4G 4:39

# FarmFresh

6-digit pin was sent to your email.  
Type it in here

---

SUBMIT

FarmFresh

## Change Password

New Password

Confirm Password

SAVE