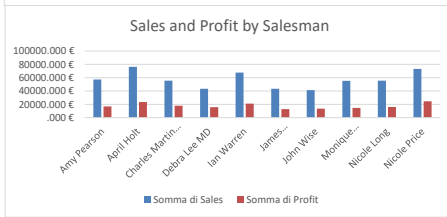
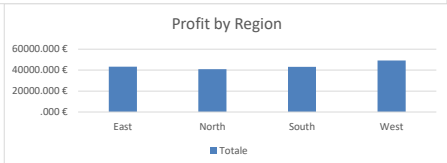
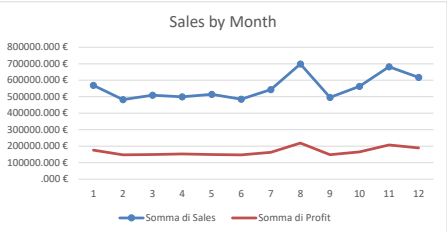
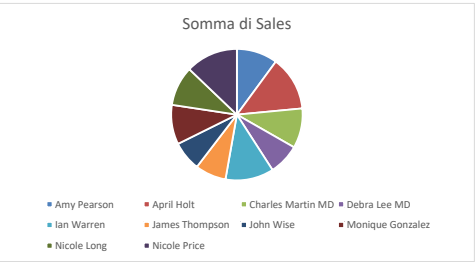


Month	Somma di Sales	Somma di Profit
1	568.875,21 €	176.436,79 €
2	482.645,14 €	147.640,41 €
3	509.060,46 €	149.735,21 €
4	499.091,30 €	153.141,12 €
5	514.239,87 €	149.201,33 €
6	485.440,36 €	147.206,75 €
7	542.824,44 €	162.521,94 €
8	698.850,27 €	218.995,45 €
9	495.992,62 €	148.510,14 €
10	562.620,06 €	165.060,65 €
11	681.705,06 €	207.328,39 €
12	617.082,66 €	189.802,65 €
Totale complessivo	6.658.427,45 €	2.015.580,83 €

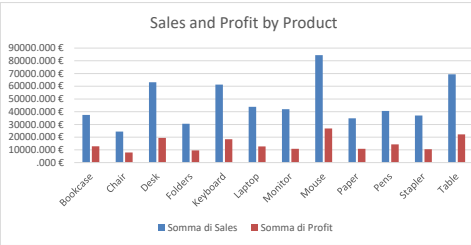
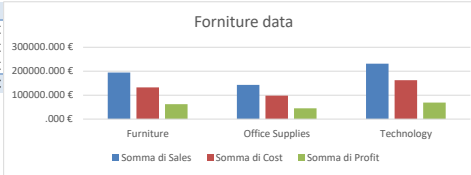
Region	Somma di Profit
East	43.238,78 €
North	40.871,29 €
South	43.103,40 €
West	49.223,32 €
Totale complessivo	176.436,79 €

Salesperson	Somma di Sales	Somma di Profit
Amy Pearson	57.329,02 €	16.855,36 €
April Holt	76.301,14 €	23.560,38 €
Charles Martin MD	55.565,63 €	17.857,62 €
Debra Lee MD	43.437,22 €	15.742,14 €
Ian Warren	67.706,32 €	21.025,19 €
James Thompson	43.359,77 €	12.949,29 €
John Wise	41.300,26 €	13.517,48 €
Monique Gonzalez	55.269,37 €	14.565,71 €
Nicole Long	55.414,50 €	15.884,54 €
Nicole Price	73.191,98 €	24.479,08 €
Totale complessivo	568.875,21 €	176.436,79 €



Category	Somma di Sales	Somma di Cost	Somma di Profit
Furniture	194.504,79 €	132.119,64 €	62.385,15 €
Office Supplies	142.931,30 €	97.685,29 €	45.246,01 €
Technology	231.439,12 €	162.633,49 €	68.805,63 €
Totale complessivo	568.875,21 €	392.438,42 €	176.436,79 €

Product Name	Somma di Sales	Somma di Profit
Bookcase	37.489,35 €	12.843,28 €
Chair	24.428,30 €	7.908,23 €
Desk	63.195,69 €	19.421,40 €
Folders	30.465,18 €	9.630,63 €
Keyboard	61.263,51 €	18.368,55 €
Laptop	43.804,30 €	12.757,67 €
Monitor	41.979,10 €	10.824,91 €
Mouse	84.392,21 €	26.854,50 €
Paper	34.839,10 €	10.869,21 €
Pens	40.628,35 €	14.281,56 €
Stapler	36.998,67 €	10.464,61 €
Table	69.391,45 €	22.212,24 €
Totale complessivo	568.875,21 €	176.436,79 €



Month

1
2
3
4
5
6
7
8
9
10
11
12