

HOW TO USE RESIDENTS MOBILE APPS

SPLASH ACTIVITY




SIGNUP

1. THE USER WILL TYPE THE ASSIGNED FIRST NAME, LAST NAME, CONTACT NO., EMAIL, PASSWORD
2. IF YOU HAVE FINISHED CLICK CREATE



11:21

Brgy. Camp Tinio



Sign Up

First Name

Last Name

Contact No

Email

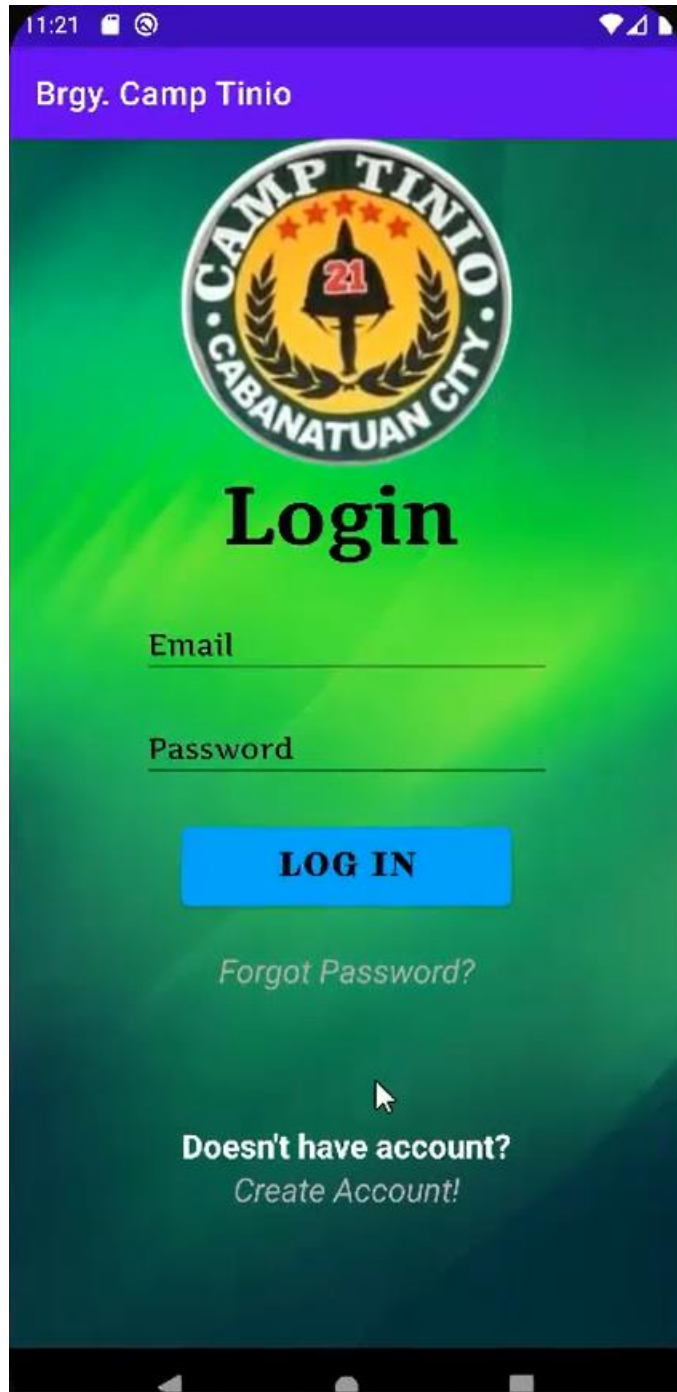
Password

CREATE

Already Have Account?
Back to Login!

LOGIN

1. THE USER WILL TYPE THE ASSIGNED EMAIL
2. THE USER WILL TYPE THE ASSIGNED PASSWORD
3. IF YOU HAVE FINISHED CLICK LOGIN



The screenshot shows a mobile application interface for logging in. At the top, a purple header bar contains the text "Brgy. Camp Tinio". Below this is a circular logo for "CAMP TINIO" and "CABANATUAN CITY", featuring a yellow bell with the number "21" and five red stars. The word "Login" is displayed in a large, bold, black serif font. Below the title are two input fields: "Email" and "Password", each with a horizontal line for text entry. A blue rectangular button with the text "LOG IN" in bold black capital letters is positioned below the input fields. Underneath the button is the text "Forgot Password?". At the bottom, the text "Doesn't have account?" is shown in bold, with "Create Account!" in a smaller, italicized font below it. A mouse cursor is visible over the "Doesn't have account?" text. The background of the app is a green-to-blue gradient. The top status bar shows the time "11:21" and various icons. The bottom of the screen shows the Android navigation bar.

11:21

Brgy. Camp Tinio

CAMP TINIO
CABANATUAN CITY

21

Login

Email

Password

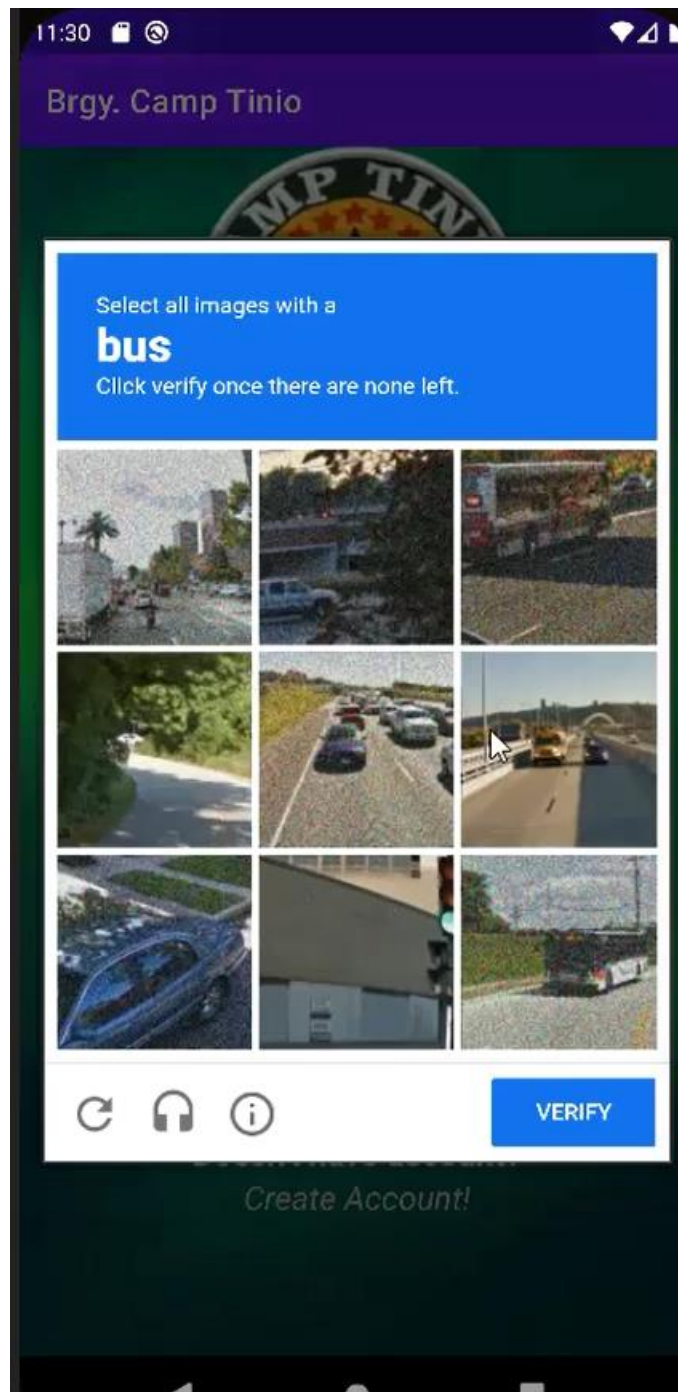
LOG IN

Forgot Password?

Doesn't have account?
Create Account!

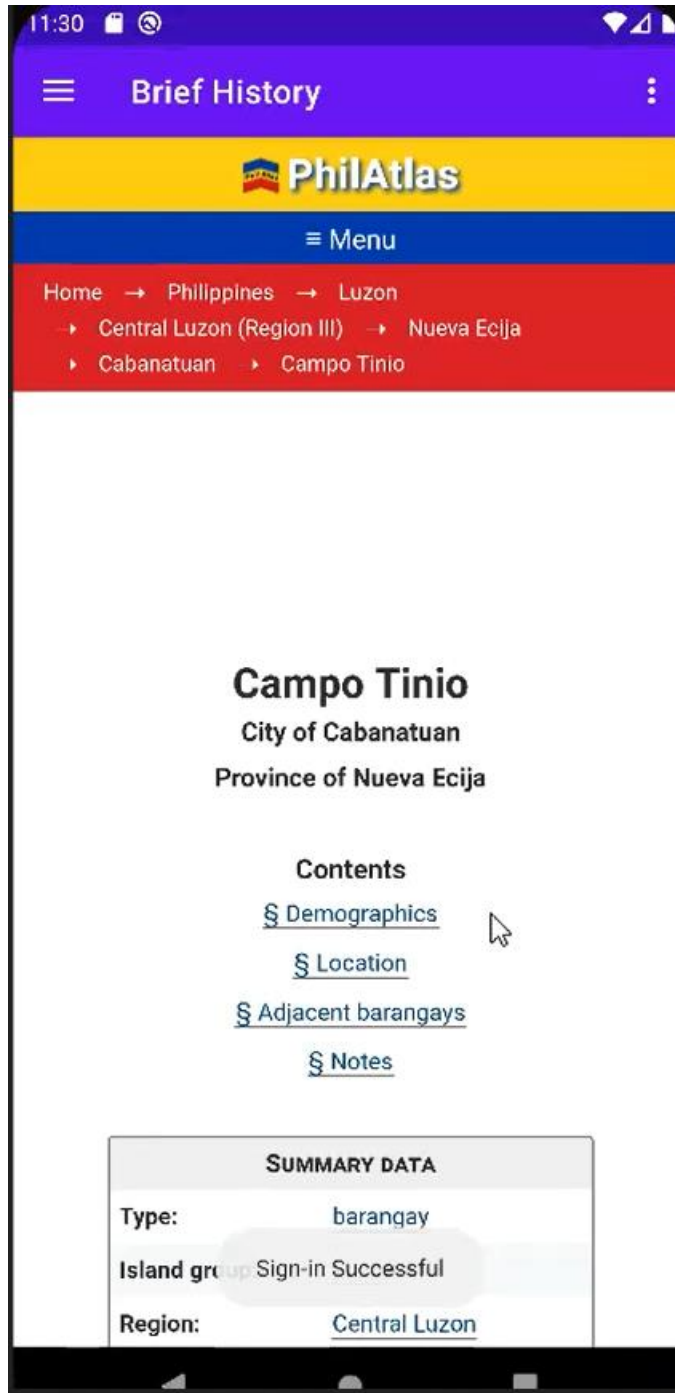
RECAPTCHA

BEFORE YOU ACCESS YOU NEED TO ANSWER RECAPTCHA FOR SECURITY



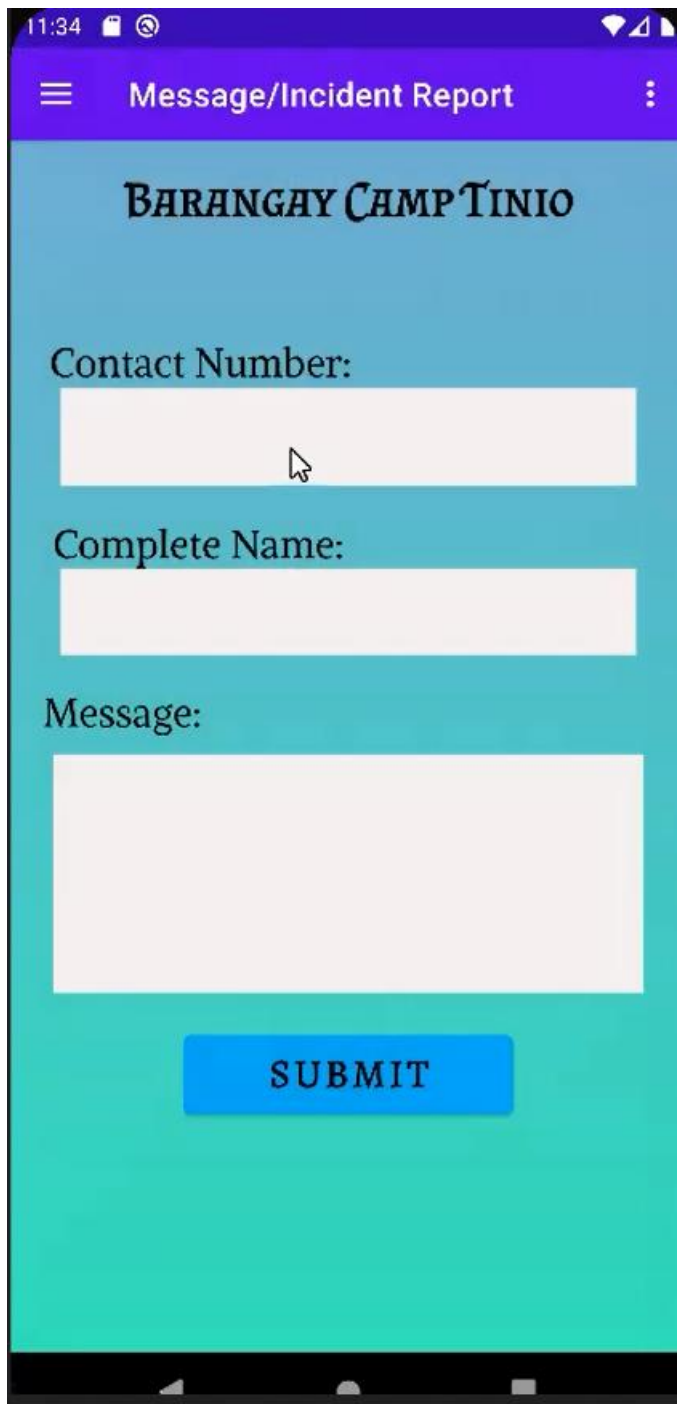
BRIEF HISTORY

THIS IS THE PAST RECORD OF THE BARANGAY ACCORDING TO PHILATLAS



MESSAGE/INCIDENT REPORT

THIS IS FOR THE RESIDENT TO MESSAGE OR REPORT INCIDENT TO THE BARANGAY



The image shows a mobile application interface for a 'Message/Incident Report' form. The app is titled 'BARANGAY CAMP TINIO'. The form includes three input fields: 'Contact Number:', 'Complete Name:', and 'Message:'. A blue 'SUBMIT' button is located at the bottom of the form. The interface is displayed on a smartphone screen with a status bar at the top showing the time as 11:34 and various icons.

11:34

Message/Incident Report

BARANGAY CAMP TINIO

Contact Number:

Complete Name:

Message:

SUBMIT

REQUEST CERTIFICATES

THIS IS FOR RESIDENTS REQUEST FORM

11:32

Request Certificates

Request Of Document

Full Name:
e.g. Arjay Delos Pobres

Age:
e.g. 21

Block or Zone:
Block 3

Request Document:
Barangay Clearance

Date needed:
1
January

Purpose:
e.g. Applying Job

SUBMIT

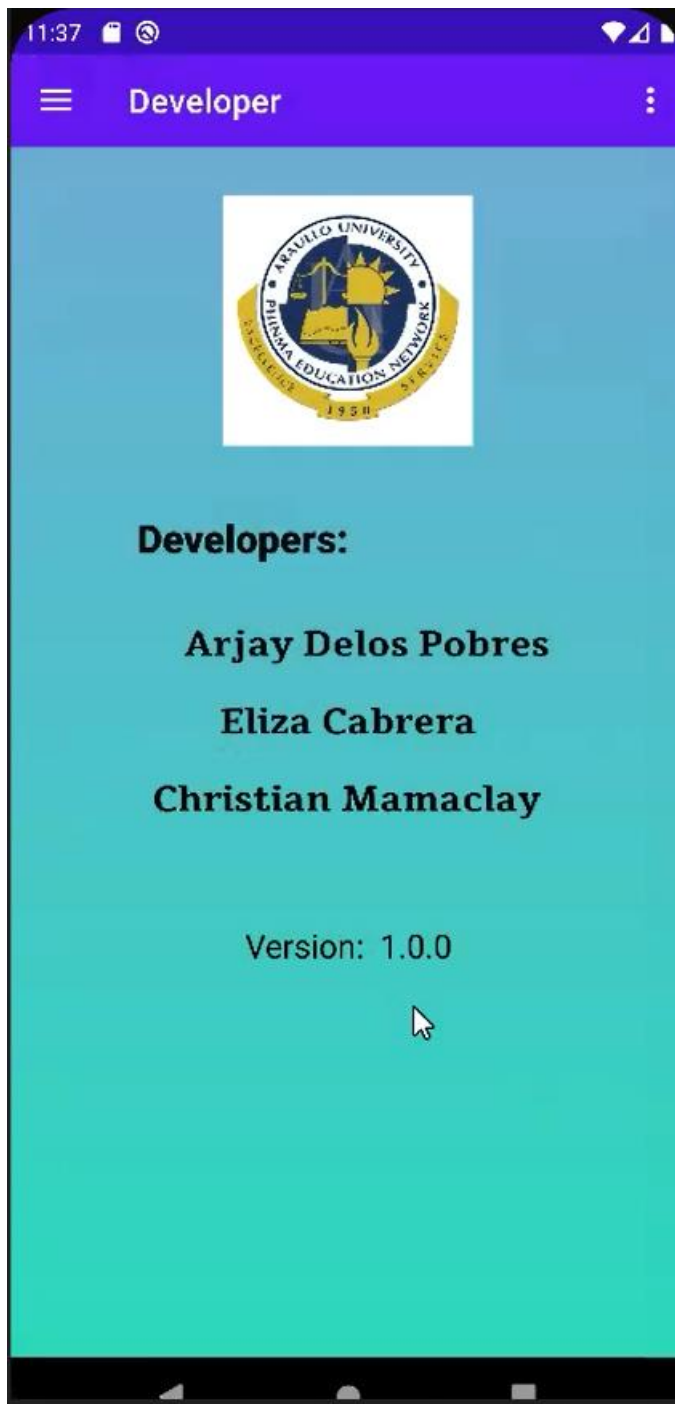
ABOUT BARANGAY

THIS IS THE INFORMATION OF THE BARANGAY YOU CAN SEE THEIR CONTACT NUMBER, REQUESTING DOCUMENT



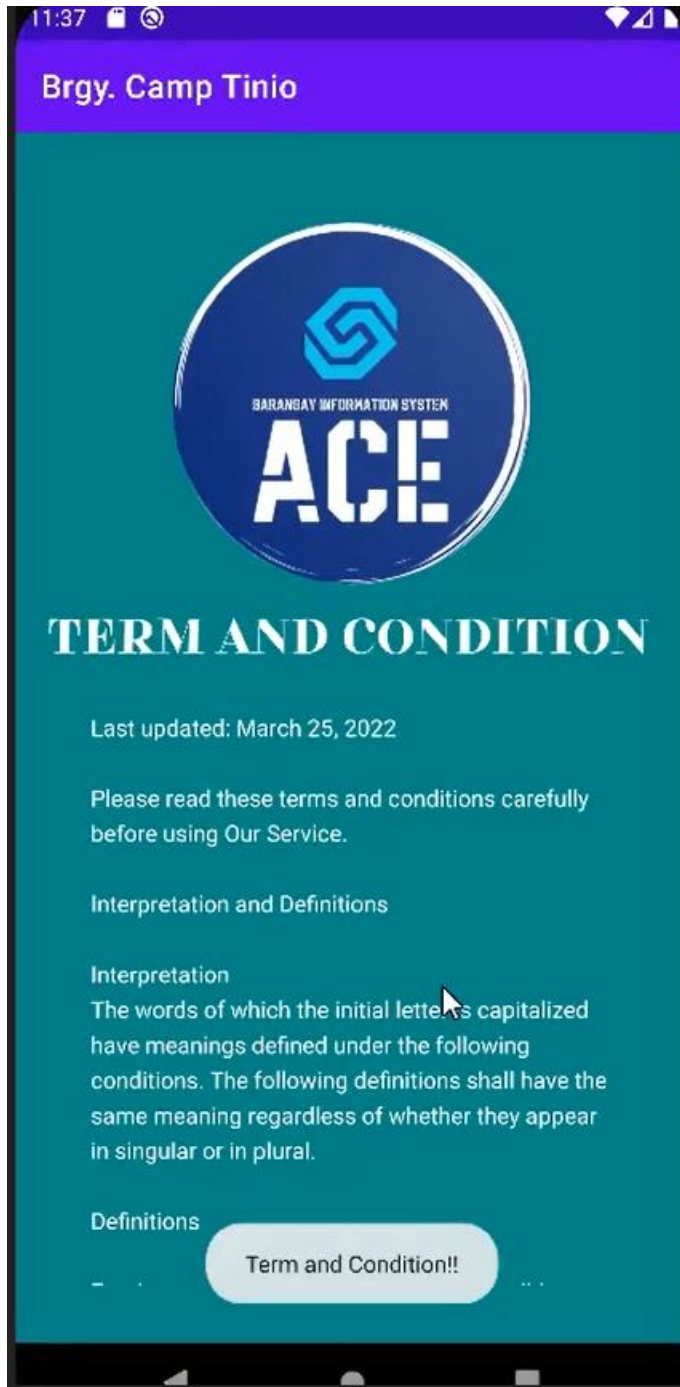
DEVELOPER

THIS ARE THE DEVELOPERS



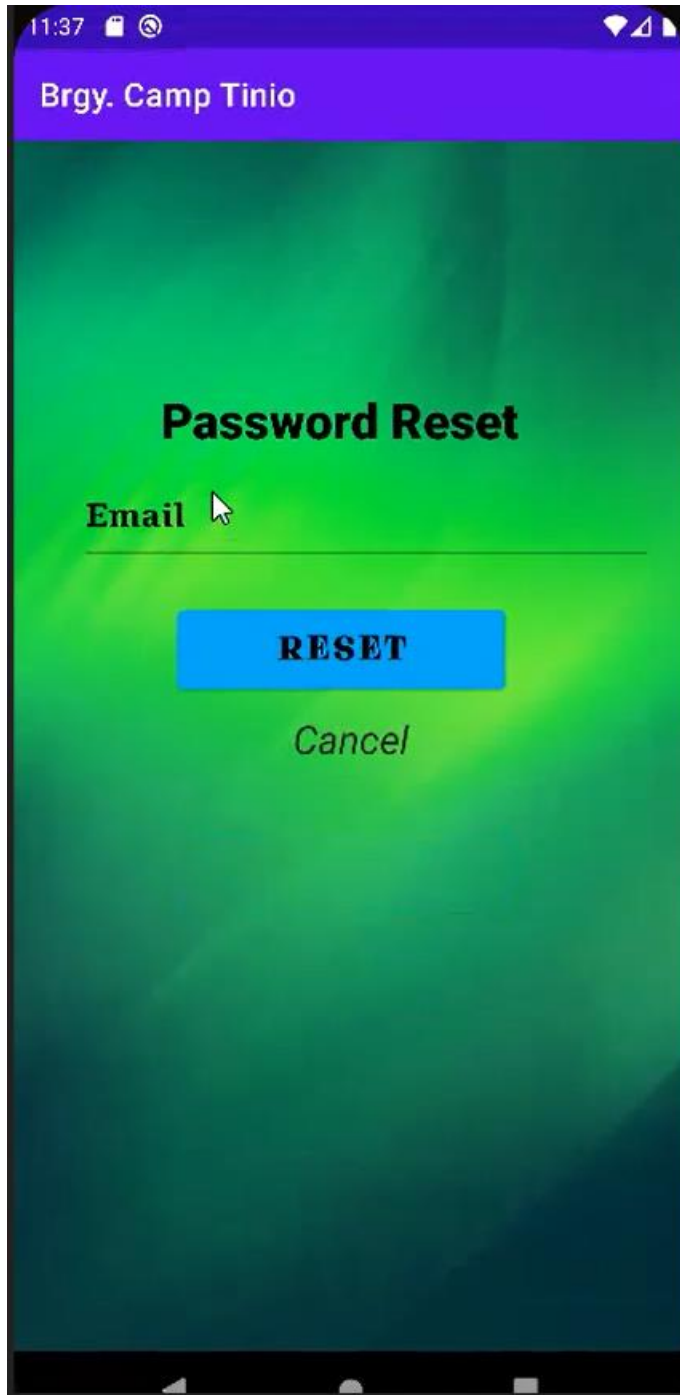
TERM AND CONDITION

THIS IS THE TERM AND CONDITION OF THE MOBILE APPLICATION



PASSWORD RESET

TYPE YOUR EMAIL TO MAKE YOUR PASSWORD RESET AND CLICK RESET



The image shows a mobile application interface for a password reset. At the top, a purple header bar contains the text "Brgy. Camp Tinio". Below this, the main screen has a green-to-blue gradient background. The title "Password Reset" is centered in bold black text. Underneath the title is a text input field with the placeholder "Email" and a mouse cursor icon. A blue button with the text "RESET" in bold black letters is positioned below the input field. At the bottom of the form area, the word "Cancel" is written in a lighter, italicized font. The top of the screen shows a status bar with the time "11:37" and various icons. The bottom of the screen shows the Android navigation bar.

11:37

Brgy. Camp Tinio

Password Reset

Email

RESET

Cancel