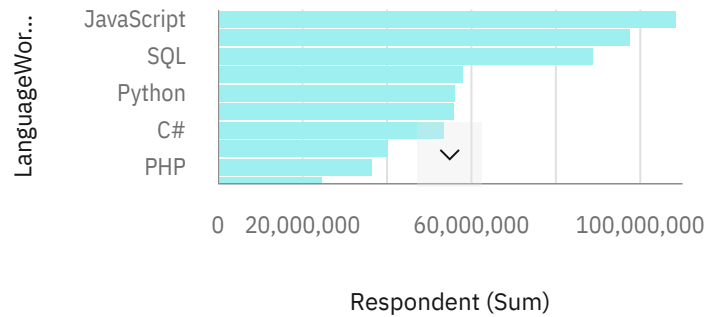
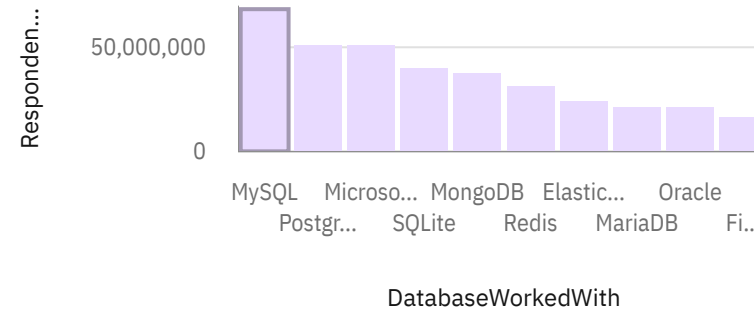


## Current Technology usage

## Top 10 Languages used



## 1 Top 10 Databases uses



2

## Platforms used

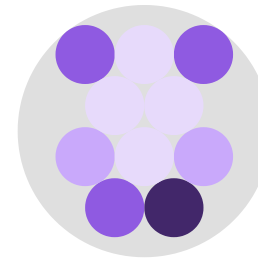
Respondent (Sum)



## 3 Top 10 Web Frames used



4



**Filter(s) applied to the visualization(s) on the previous page:****Widget 1**

LanguageWorkedWith Excludes: (no value)

Respondent Top 10

**Widget 2**

DatabaseWorkedWith Excludes: (no value)

Respondent Top 10

**Widget 3**

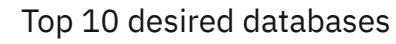
PlatformWorkedWith Excludes: (no value)

**Widget 4**

WebFrameWorkedWith Excludes: (no value)

Respondent Top 10

## Top 10 desired languages



**Filter(s) applied to the visualization(s) on the previous page:****Widget 1**

LanguageDesireNextYear Excludes: (no value)

Respondent Top 10

**Widget 2**

DatabaseDesireNextYear Excludes: (no value)

Respondent Top 10

**Widget 3**

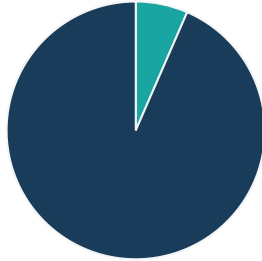
PlatformDesireNextYear Excludes: (no value)

**Widget 4**

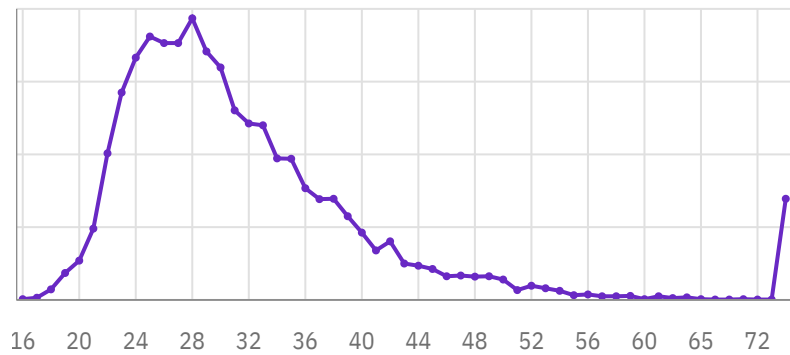
WebFrameDesireNextYear Excludes: (no value)

### Gender of respondents

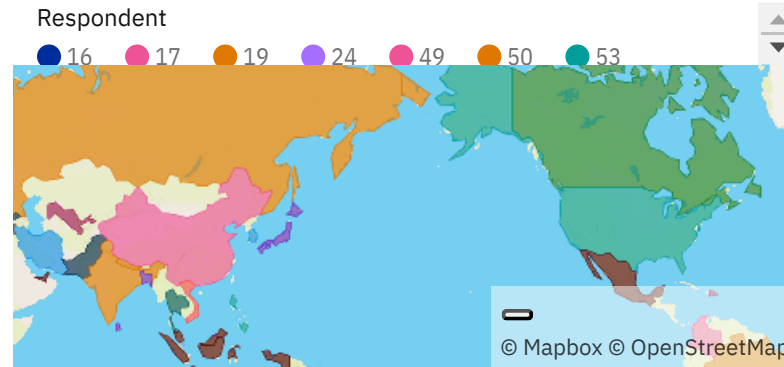
● Woman ● Man



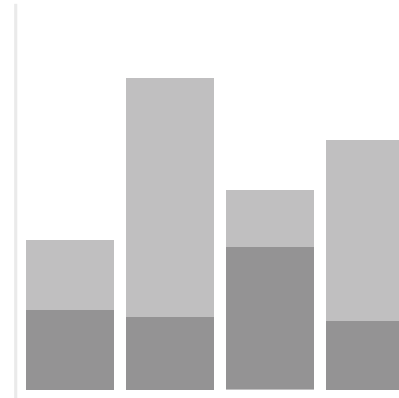
3



## 2



## 4



### Widget 1

## Widget 2

### Widget 3

### Widget 4

Gender Includes: Man, Woman