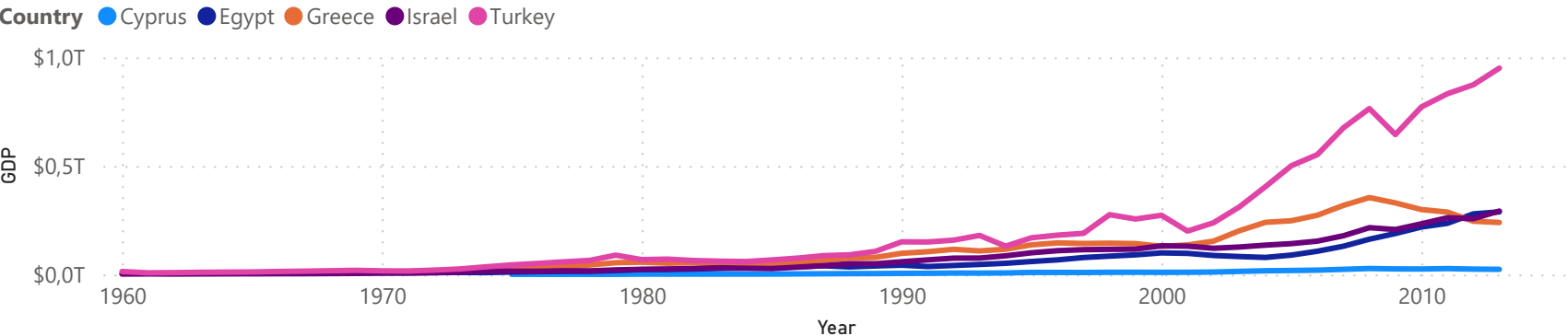


East Med

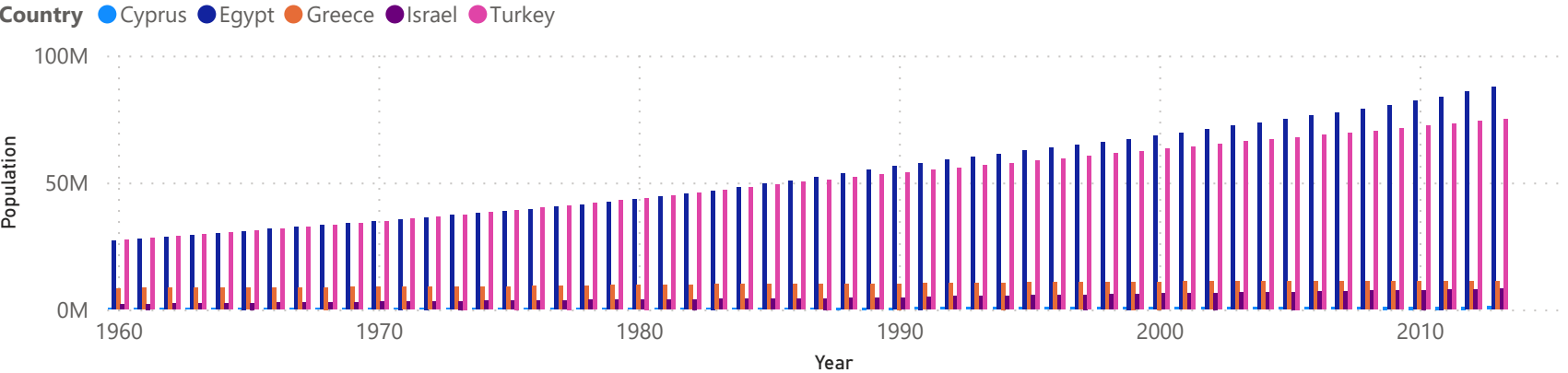
Scandinavia

Country		
Afghanistan	Greece	Palau
Aland Islands	Greenland	Palestinian Territ...
Albania	Grenada	Panama
Algeria	Guadeloupe	Papua New Guin...
American Samoa	Guam	Paraguay
Andorra	Guatemala	Peru
Angola	Guernsey	Philippines
Anguilla	Guinea	Pitcairn
Antarctica	Guinea-Bissau	Poland
Antigua and Bar...	Guyana	Portugal
Argentina	Haiti	Puerto Rico
Armenia	Heard Island an...	Qatar
Aruba	Honduras	Republic of the ...
Australia	Hong Kong	Reunion
Austria	Hungary	Romania
Azerbaijan	Iceland	Russia
Bahamas	India	Rwanda
Bahrain	Indonesia	Saint Barthelemy
Bangladesh	Iran	Saint Helena

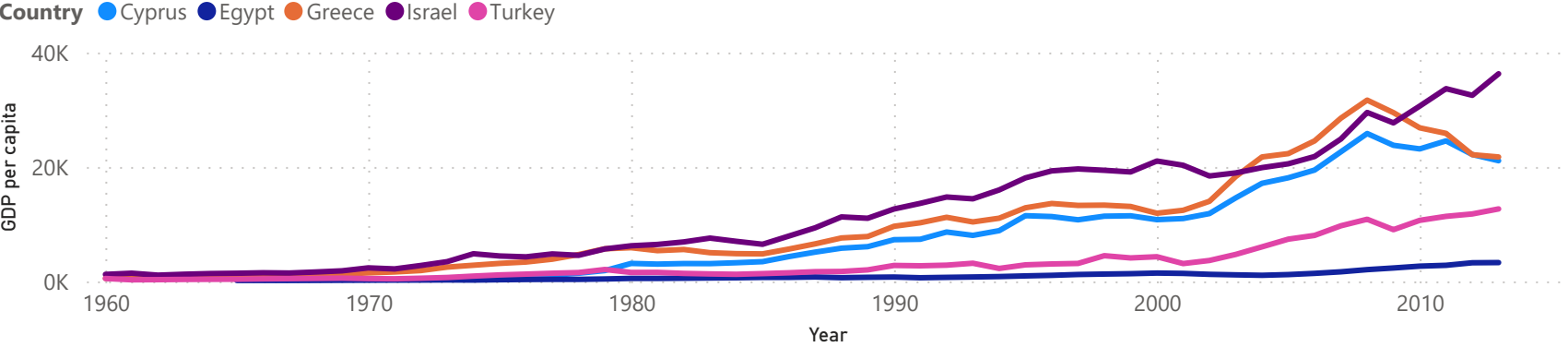
GDP by Year and Country



Population by Year and Country




GDP per capita by Year and Country



Country	GDP Growth	Population Growth
Afghanistan	3668,15%	241,11%
Albania	563,96%	80,09%
Algeria	7601,25%	243,25%
American Samoa	24,71%	176,34%
Andorra	4074,02%	465,84%
Angola	2006,28%	344,87%
Antigua and Barbuda	1439,32%	64,56%
Argentina	2157,72%	106,31%
Armenia	392,79%	60,23%
Aruba	94,30%	89,86%
Australia	8372,97%	125,04%
Austria	6423,42%	20,32%
Azerbaijan	737,26%	141,59%
Bahamas	6158,75%	244,98%
Bahrain	958,99%	730,41%
Bangladesh	3408,63%	226,05%
Barbados	944,51%	22,33%
Belarus	248,86%	15,47%
Belgium	4368,11%	22,17%
Belize	5644,44%	273,85%
Benin	3948,42%	324,50%
Bermuda	6498,71%	46,40%
Bhutan	1225,68%	236,73%
Bolivia	5344,64%	181,58%
Bosnia and Herzegovina	1347,56%	18,95%
Botswana	48945,21%	315,34%
Brazil	16205,42%	181,76%
Brunei	15766,18%	402,90%
Bulgaria	181,05%	-7,66%
Burkina Faso	3617,84%	253,77%
Total	392,74%	136,99%

Continent	1960	1961	1962	1963	1964	1965	1966	1967
Africa	284533488	291537619	298736564	306142782	313768607	321625509	329730300	33809321
Asia	1697888570	1715756347	1744992296	1785949318	1827225938	1869988931	1916628679	196298177
Europe	598820911	604623840	610644116	616710437	622695679	628455061	633237424	63785123
North America	270189318	275630916	280958880	286213403	291461692	296495169	301406051	30622592
Oceania	16230043	16562392	16966207	17310664	17671282	18028006	18433846	1872754
South America	149031815	153174626	157457926	161847879	166297164	170770398	175258667	17976839
Total	3016694145	3057285740	3109755989	3174174483	3239120362	3305363074	3374694967	344364807



Population by Continent and Country

