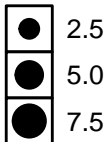


Enrich factor



Pathway size




Cul4-RING E3 ubiquitin ligase complex



chloroplast nucleoid



plant-type cell wall



ribonuclease MRP complex



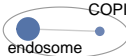
RNA polymerase II, core complex



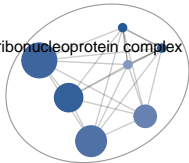
COPI-coated vesicle membrane



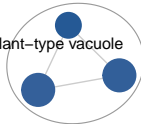
endosome



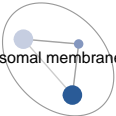
ribonucleoprotein complex



plant-type vacuole



peroxisomal membrane



Golgi medial cisterna



cytoskeleton



Golgi apparatus



preprophase band



clathrin-coated pit

