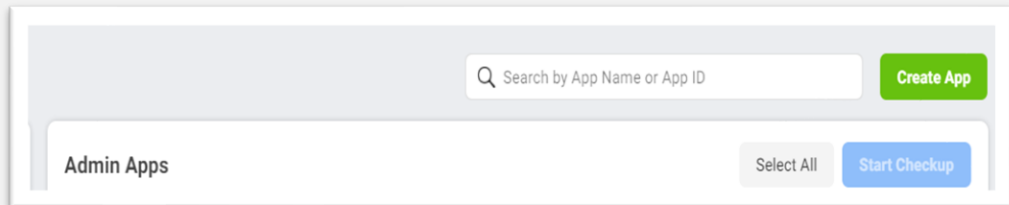


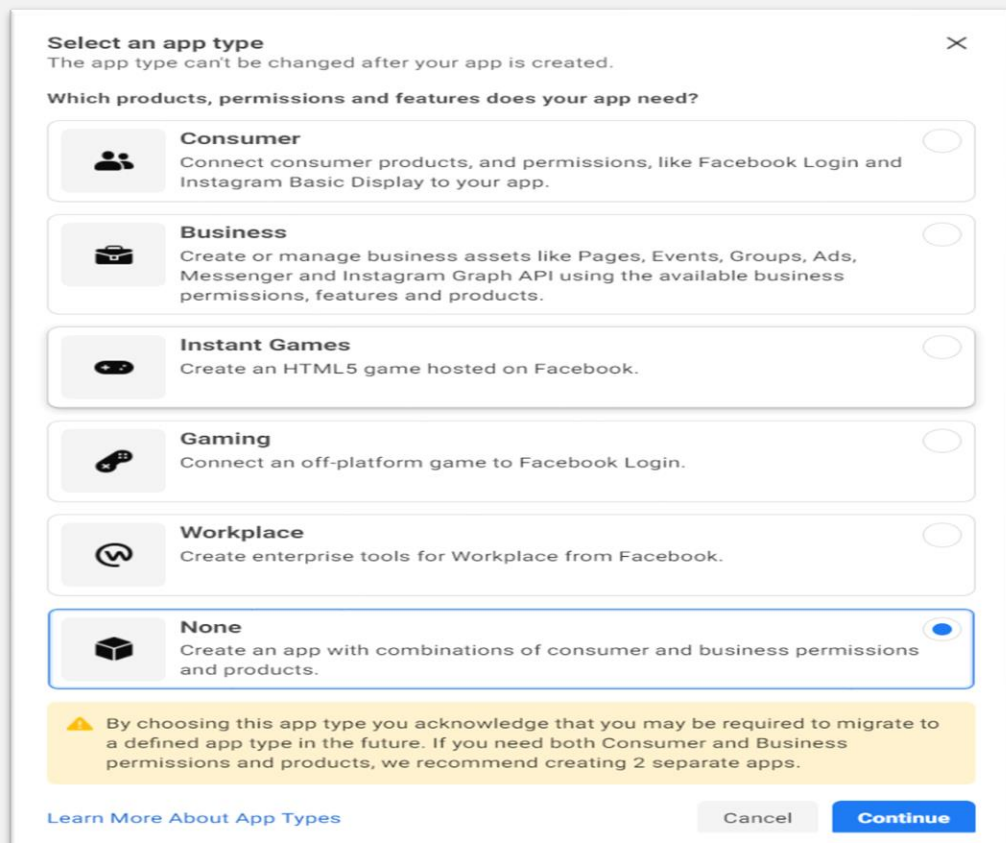
How To Retrieve Your Token?

Create app:

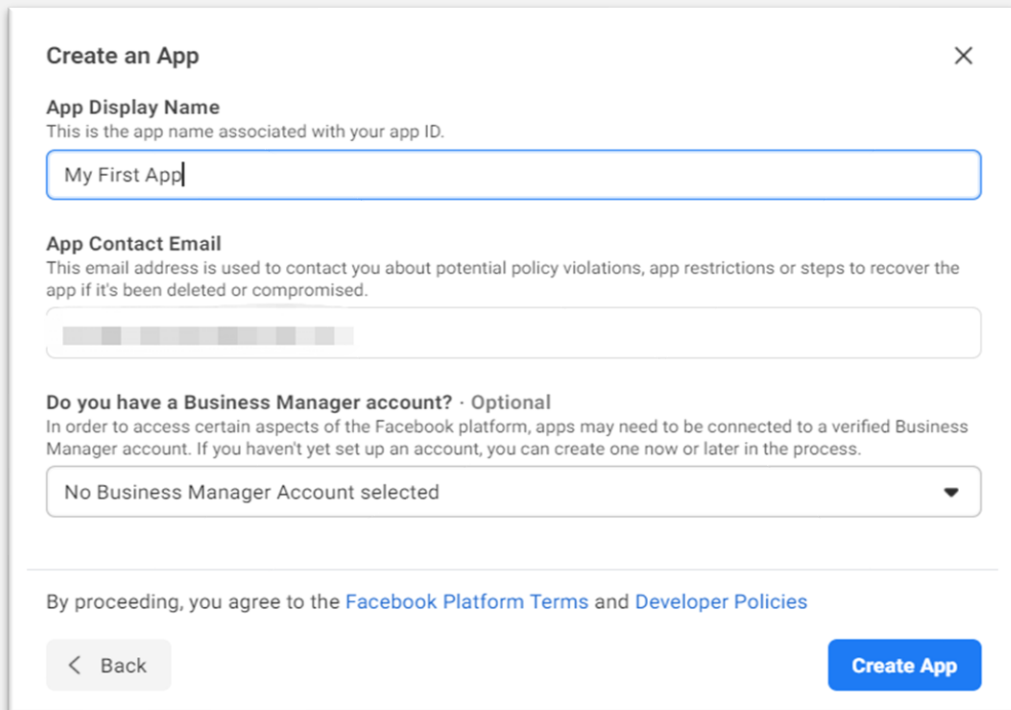
1. Go to <https://developers.facebook.com/apps>
2. Click **Create App**




3. Select **None** in “Select an app type” window



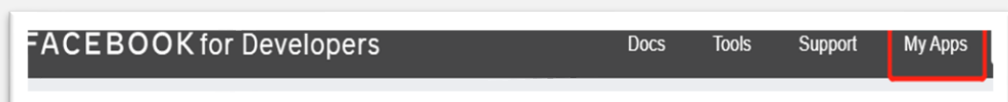
4. Type in App Name & Email Address and click **Create App**.



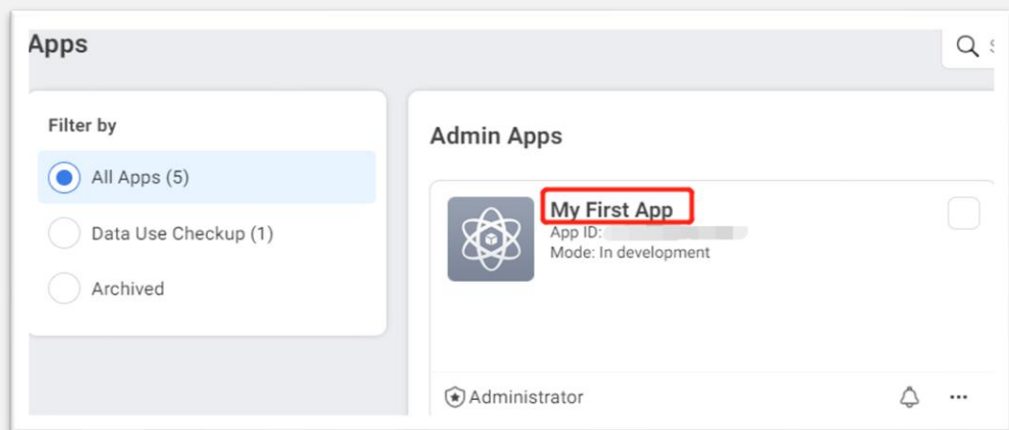
5. After the security check, click **Submit**.



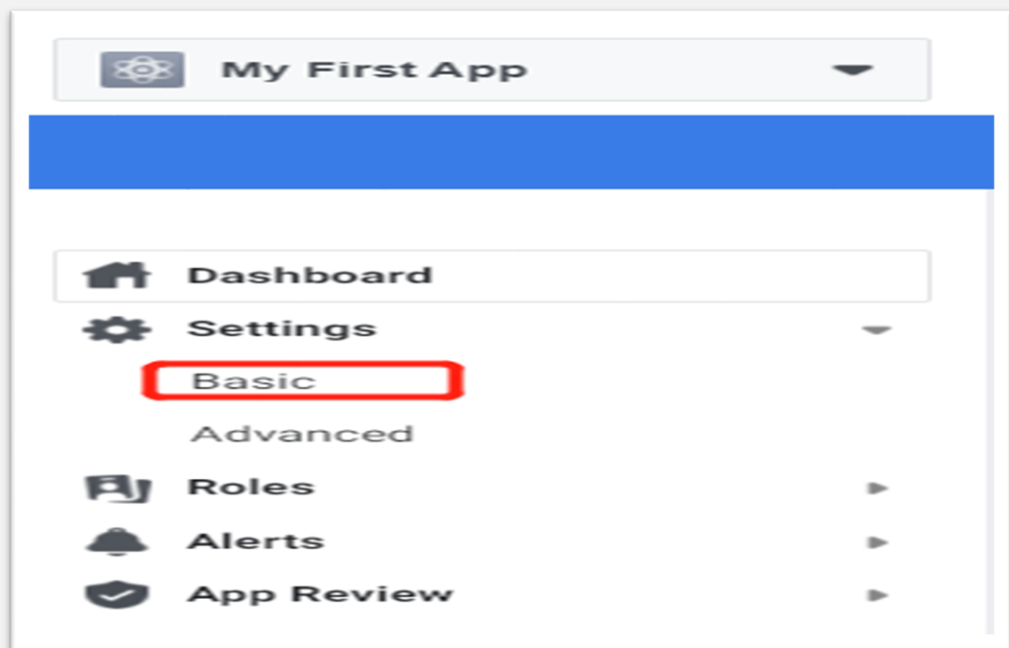
6. Go to “My Apps” page



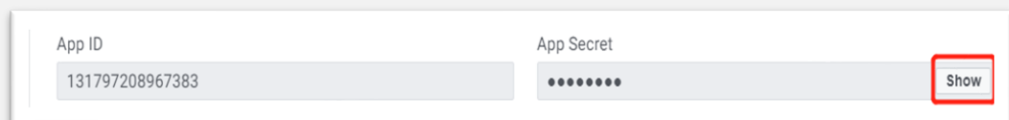
7. Choose the app you created



8. Go to **Setting** → **Basic**



9. Here you will find your App ID and App Secret. Click **Show** to see the “App Secret”



10. Go to Access Token Tool:

<https://developers.facebook.com/tools/accesstoken/>

Access Token Debugger

Sharing Debugger Batch Invalidator Access Token API Version: [?] v10.0 ▾

#1 paste user token in this box and click "Debug" button

Access Token Info

App ID	
Type	User
Metadata	{"auth_type": "rerequest"}
App-Scoped User ID	
Learn More	User last installed this app via the App Store
Issued	Unknown
Expires	(in about an hour)
Data Access Expires	(in about 3 months)
Valid	True
Origin	Web
Scopes	user_friends, ads_management, business_management, public_profile

Granular Scopes

ads_management	Applies to all objects
business_management	Applies to all objects

Extend Access Token #2 click this button to extend access token to 3 months

This new long-lived access token will expire on July 21, 2021:




#3 copy

Debug

(This "App Token" is what we need.)

11. Add permission to the app: <https://developers.facebook.com/tools/explorer>
 12. Generate user token extension
- Go to this page <https://developers.facebook.com/tools/debug/accesstoken>

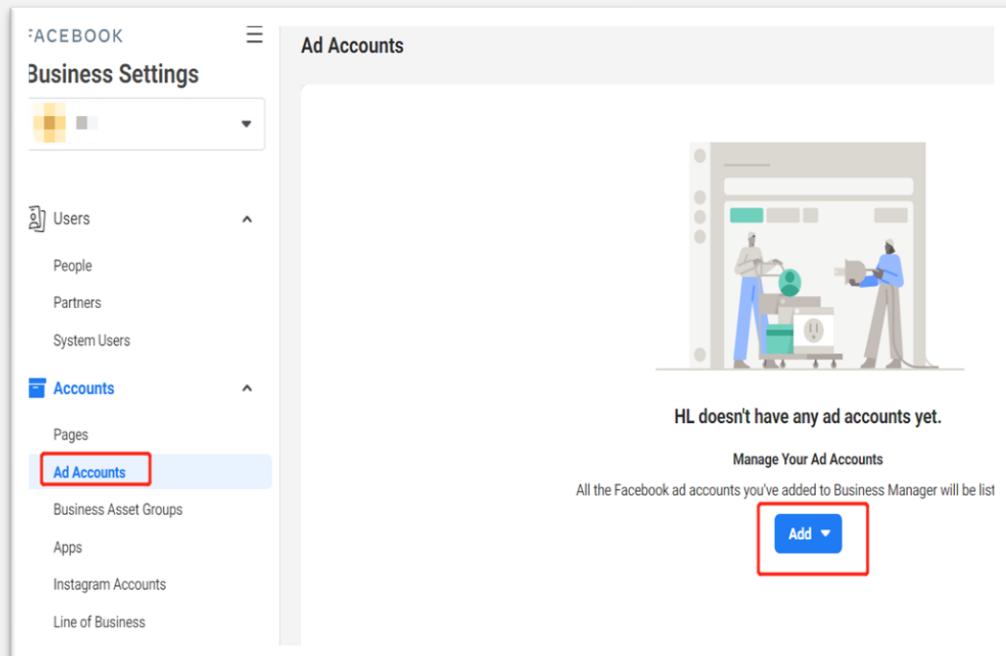
Access Token

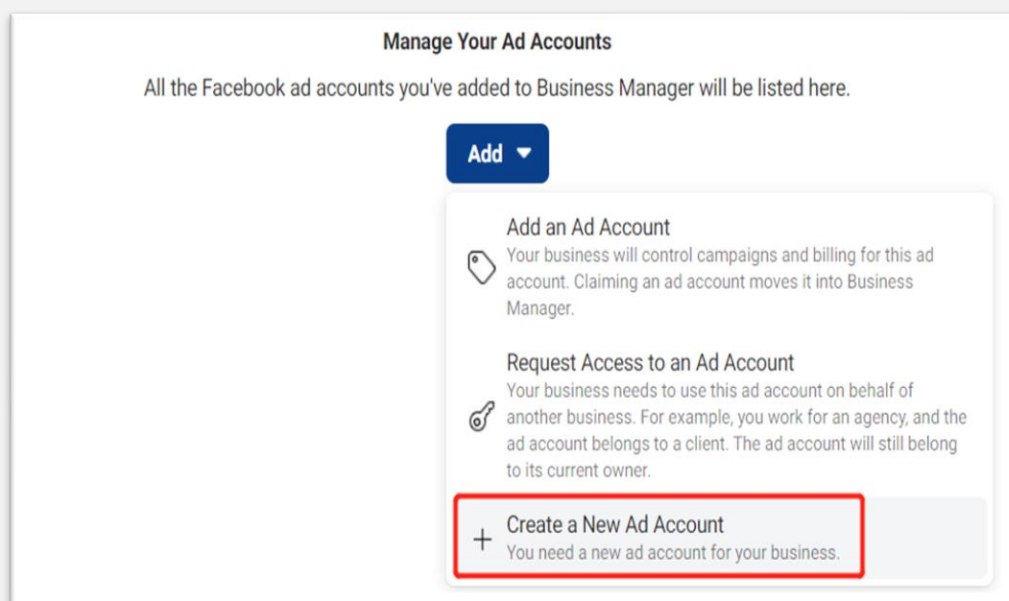
Generate Access Token

To create ad account:

1. Go to <https://business.facebook.com/overview/> to create Facebook business account.
2. After confirm the email address, go to [ahttps://business.facebook.com/settings/ad-accounts](https://business.facebook.com/settings/ad-accounts)



3. Create a new ad account



FACEBOOK

Business Settings

H

Users

Accounts

Pages

Ad Accounts

Business Asset Groups

Apps

Instagram Accounts

Ad Accounts

Enter ID / Asset Name / ...

Add

Filter by...

Sort By...

Hide closed ad accounts

HL_adacct

Owned by

ID: [redacted]

ad account

Close Account

Open in Ads Manager

Add People

Assign Partners

Add Assets

People

Partners

Connected Assets

People

Add People

These people have access to [redacted] You can view, edit or delete their permissions.

Search by ID or name