

EmekaMarkt Sales Dashboard | Profit Overview

TOTAL PROFIT

€17,904,066.74

PROFIT IN 2024

€2,080,209.43

▼19.54% VS PY



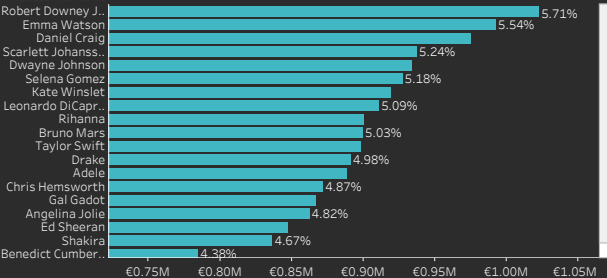
ORDERS IN 2024

8,343

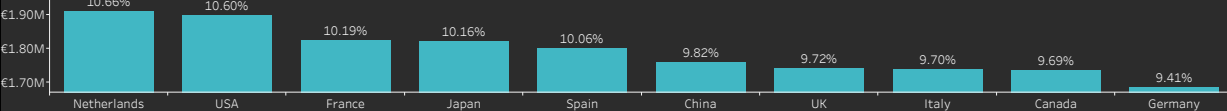
▼23.75% VS PY



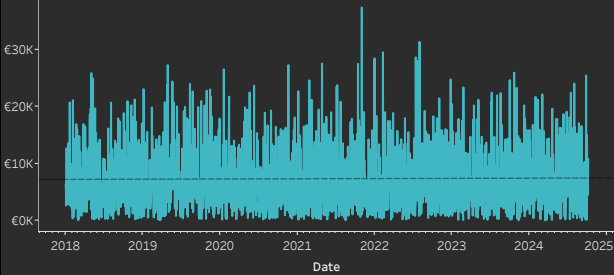
Total Profit by Customer



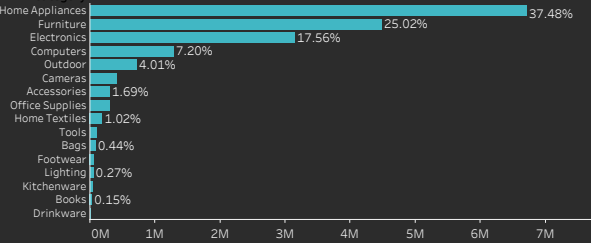
Total Profit by Location



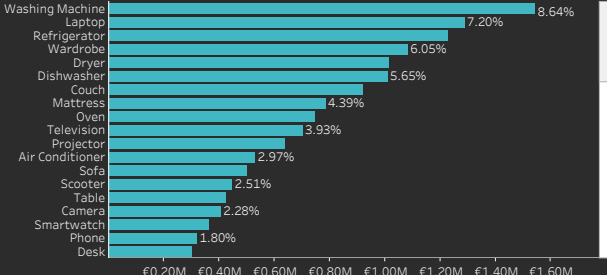
Profit over Time



Profit by Product Category



Total Profit by Product



Category

All

Customername

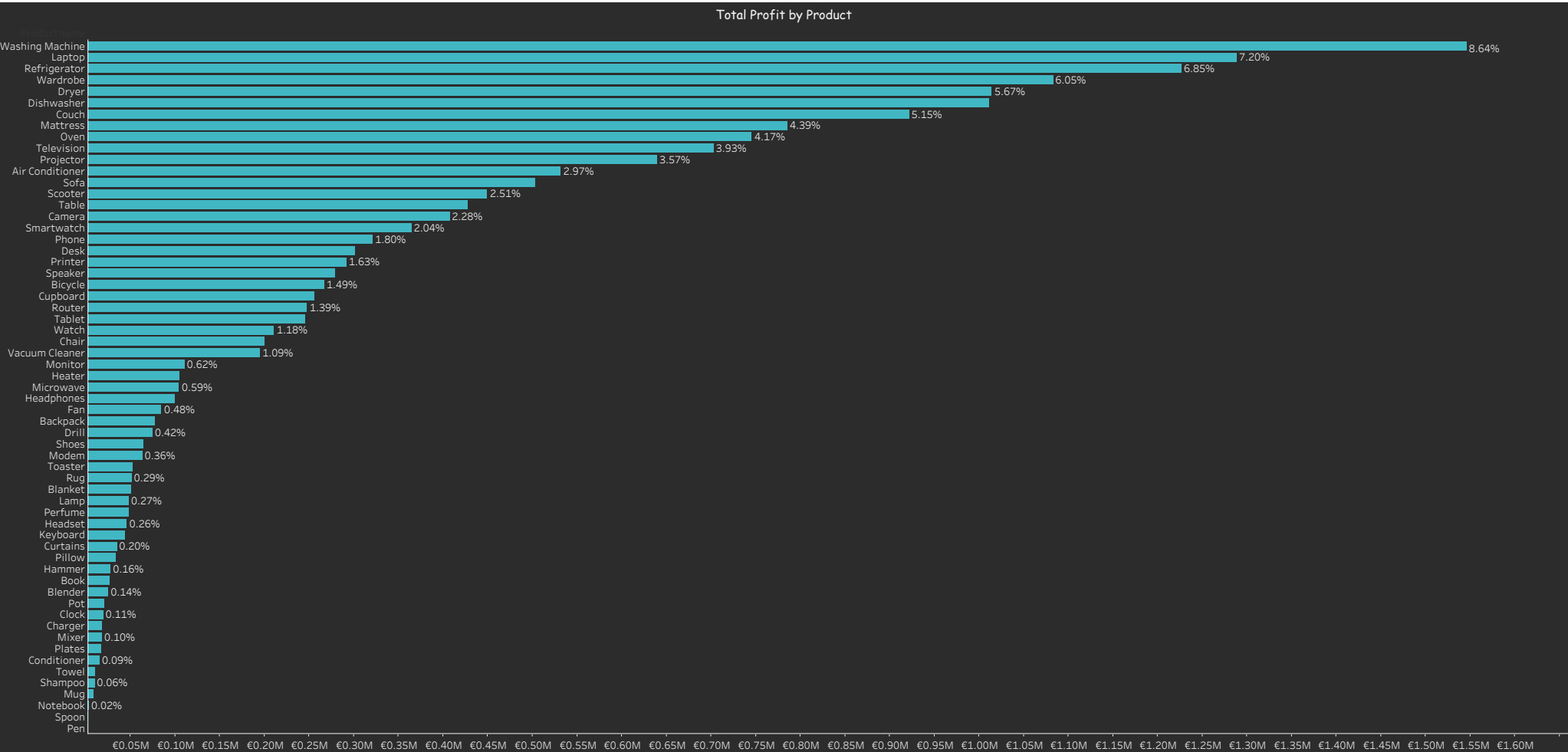
All

Productname

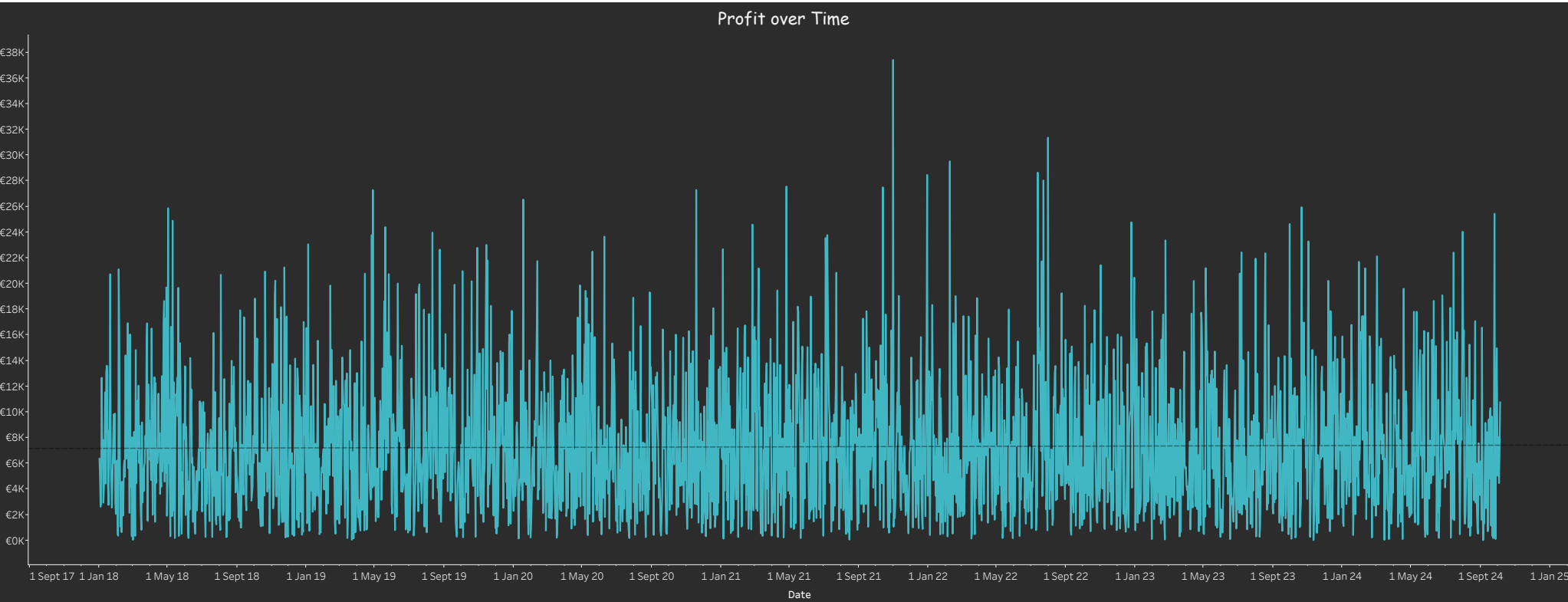
All

Country

All

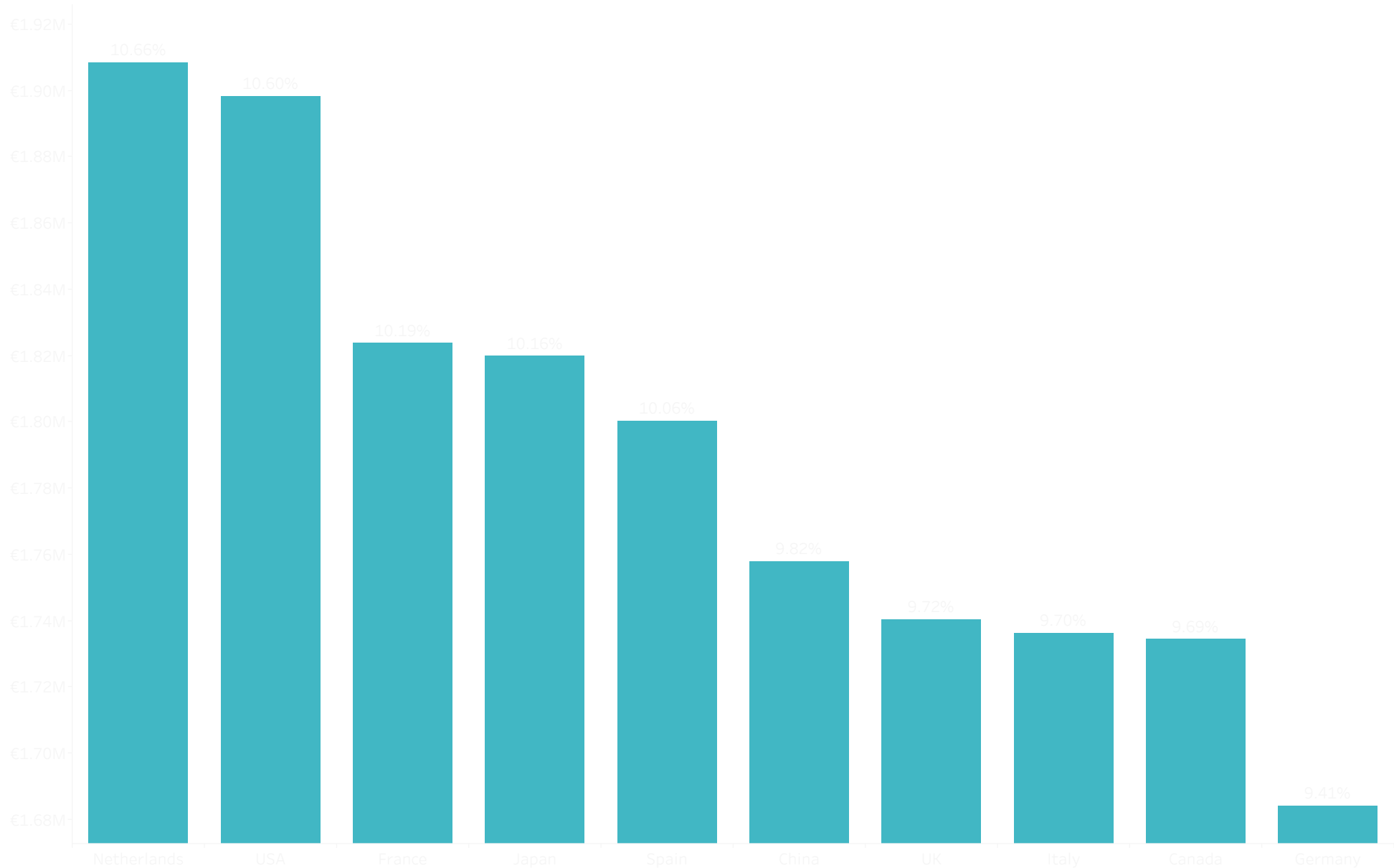


Sum of TOTAL\_PROFIT (FACT\_SALES) for each Productname. The marks are labeled by % Profit. The data is filtered on Action (Country), Action (Category), Category, Customername, Country and Action (Customername). The Action (Country) filter keeps 10 members. The Action (Category) filter keeps 16 members. The Category filter keeps 16 of 16 members. The Customername filter keeps 20 of 20 members. The Country filter keeps 10 of 10 members. The Action (Customername) filter keeps 20 members. The view is filtered on Productname, which keeps 61 of 61 members.



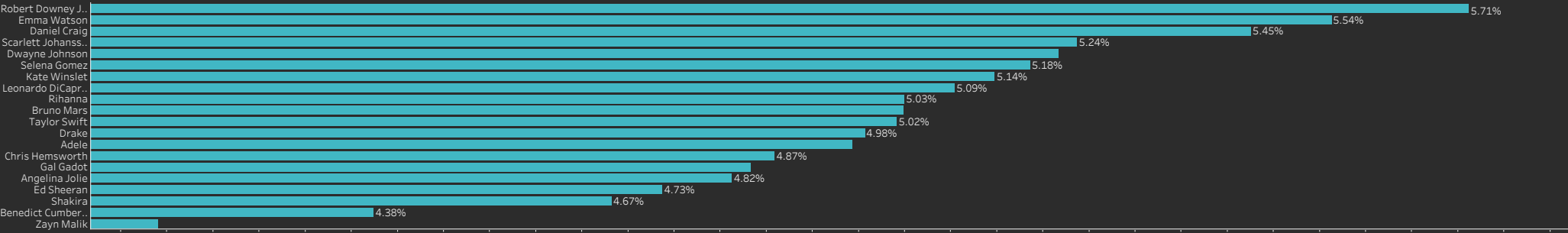
The trend of sum of TOTAL\_PROFIT (FACT\_SALES) for Saledate Day. The data is filtered on Action (Productname), Action (Country), Action (Category), Category, Customername, Productname, Country and Action (Customername). The Action (Productname) filter keeps 61 members. The Action (Country) filter keeps 10 members. The Action (Category) filter keeps 16 members. The Category filter keeps 16 of 16 members. The Customername filter keeps 20 of 20 members. The Productname filter keeps 61 of 61 members. The Country filter keeps 10 of 10 members. The Action (Customername) filter keeps 20 members.

Total Profit by Location



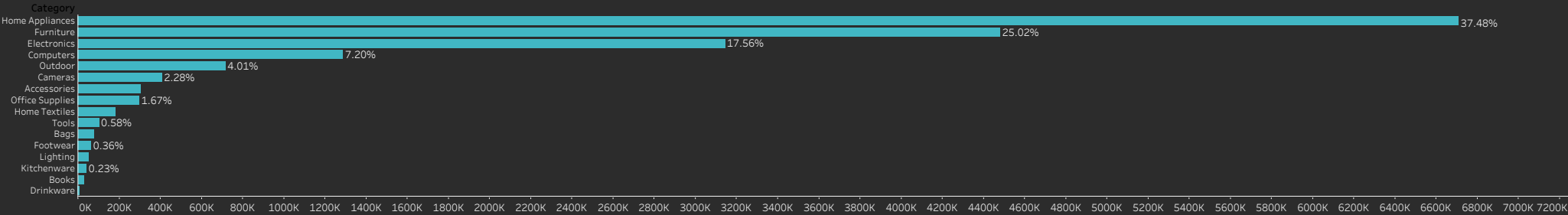
Sum of TOTAL\_PROFIT (FACT\_SALES) for each Country. The marks are labeled by % Profit. The data is filtered on Action (Productname), Action (Category), Category, Customername, Productname and Action (Customername). The Action (Productname) filter keeps 61 members. The Action (Category) filter keeps 16 members. The Category filter keeps 16 of 16 members. The Customername filter keeps 20 of 20 members. The Productname filter keeps 61 of 61 members. The Action (Customername) filter keeps 20 members. The view is filtered on Country, which keeps 10 of 10 members.

Total Profit by Customer



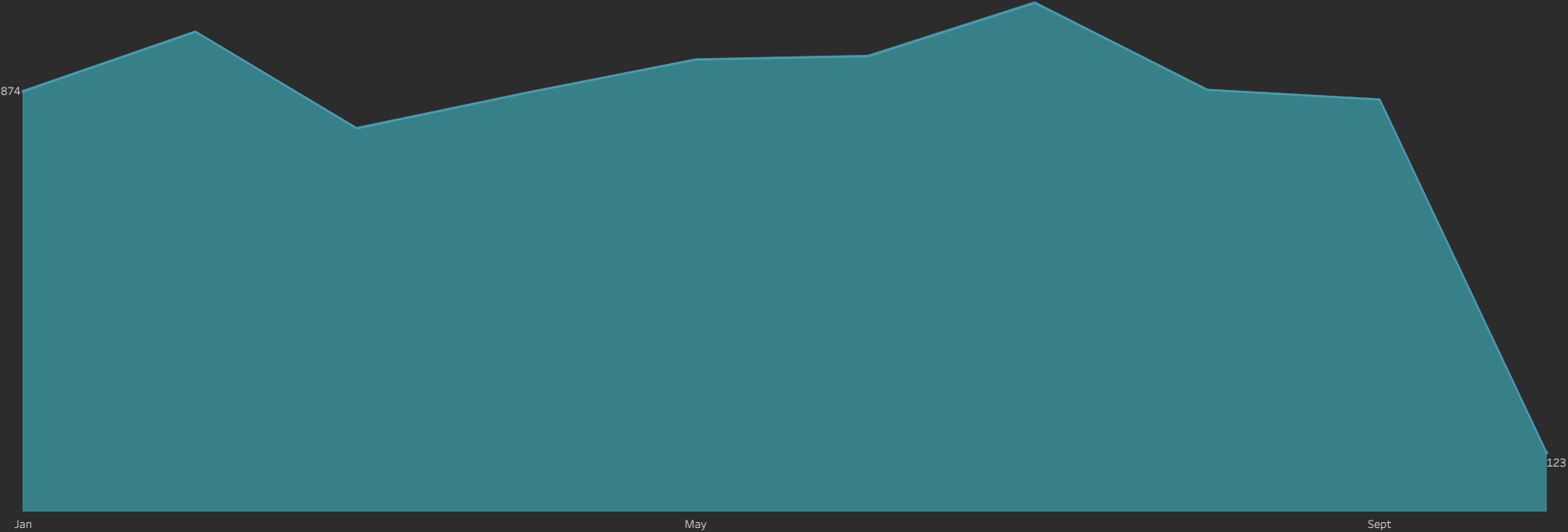
Sum of TOTAL\_PROFIT (FACT\_SALES) for each Customername. The marks are labeled by % Profit. The data is filtered on Action (Country), Action (Productname), Action (Category), Category, Productname and Country. The Action (Country) filter keeps 10 members. The Action (Productname) filter keeps 61 members. The Action (Category) filter keeps 16 members. The Category filter keeps 16 of 16 members. The Productname filter keeps 61 of 61 members. The Country filter keeps 10 of 10 members. The view is filtered on Customername, which keeps 20 of 20 members.

Profit by Product Category

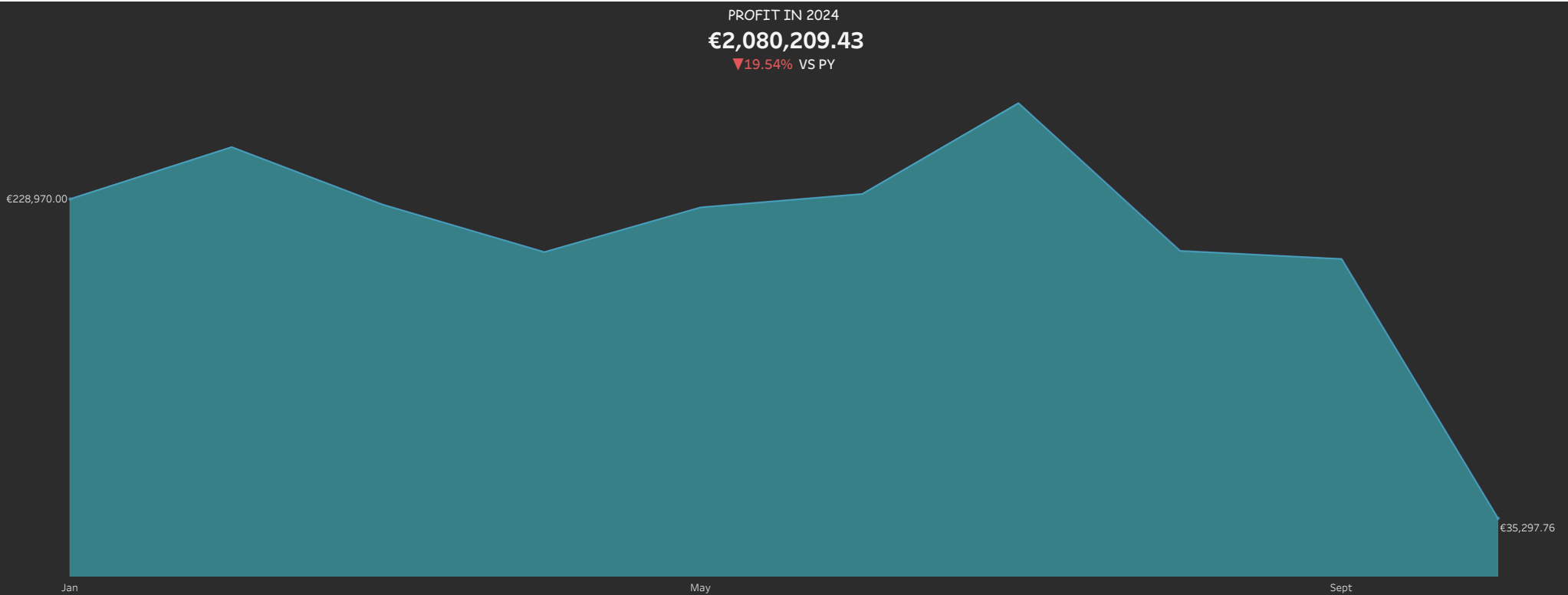


Sum of TOTAL\_PROFIT (FACT\_SALES) for each Category. The marks are labeled by % Profit. The data is filtered on Action (Country), Action (Productname), Customername, Productname, Country and Action (Customername). The Action (Country) filter keeps 10 members. The Action (Productname) filter keeps 61 members. The Customername filter keeps 20 of 20 members. The Productname filter keeps 61 of 61 members. The Country filter keeps 10 of 10 members. The Action (Customername) filter keeps 20 members. The view is filtered on Category, which keeps 16 of 16 members.

ORDERS IN 2024  
**8,343**  
▼23.75% VS PY



The trends of sum of Quantity and sum of Quantity for Saledate Month. For pane Sum of Quantity: The marks are labeled by sum of Quantity. The data is filtered on Latest Year, Action (Country), Action (Productname), Action (Category), Category, Customername, Productname, Country and Action (Customername). The Latest Year filter keeps True. The Action (Country) filter keeps 10 members. The Action (Productname) filter keeps 61 members. The Action (Category) filter keeps 16 members. The Category filter keeps 16 of 16 members. The Customername filter keeps 20 of 20 members. The Productname filter keeps 61 of 61 members. The Country filter keeps 10 of 10 members. The Action (Customername) filter keeps 20 members.



The trends of sum of TOTAL\_PROFIT (FACT\_SALES) and sum of TOTAL\_PROFIT (FACT\_SALES) for Saledate Month. For pane Sum of TOTAL\_PROFIT (FACT\_SALES): The marks are labeled by sum of TOTAL\_PROFIT (FACT\_SALES). The data is filtered on Latest Year, Action (Country), Action (Productname), Action (Category), Category, Customername, Productname, Country and Action (Customername). The Latest Year filter keeps True. The Action (Country) filter keeps 10 members. The Action (Productname) filter keeps 61 members. The Action (Category) filter keeps 16 members. The Category filter keeps 16 of 16 members. The Customername filter keeps 20 of 20 members. The Productname filter keeps 61 of 61 members. The Country filter keeps 10 of 10 members. The Action (Customername) filter keeps 20 members.



