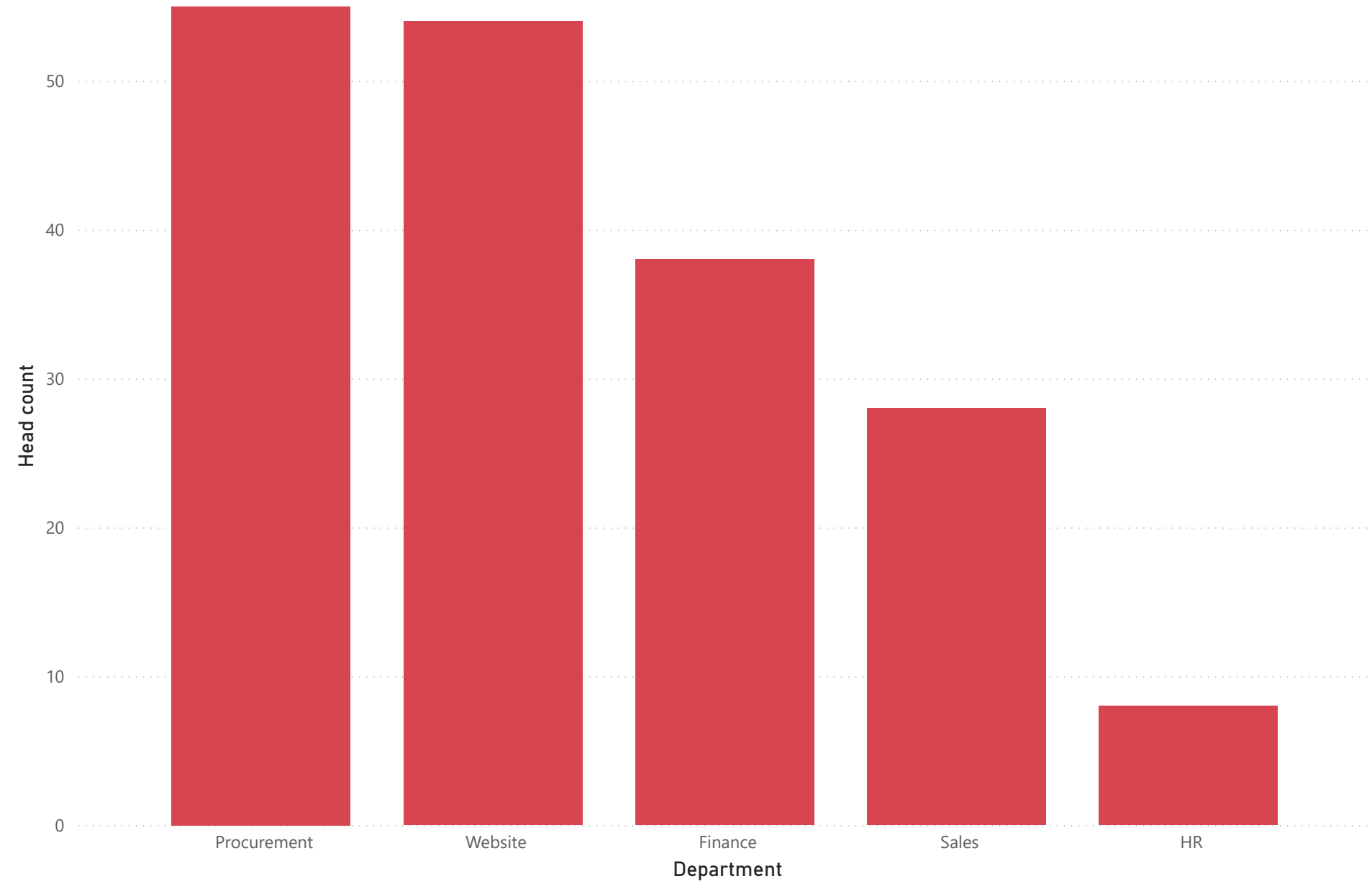


Q1

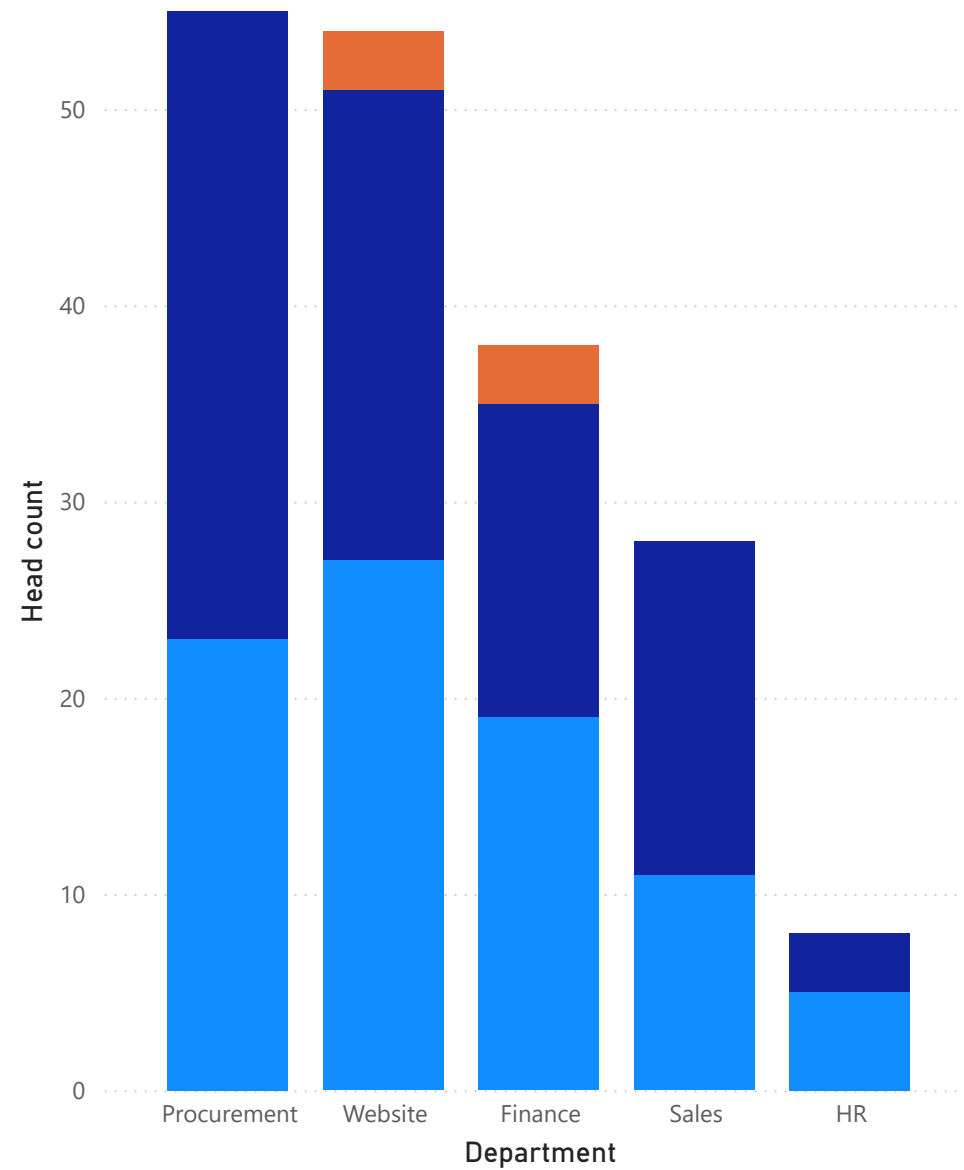
Head count by Department



Q2

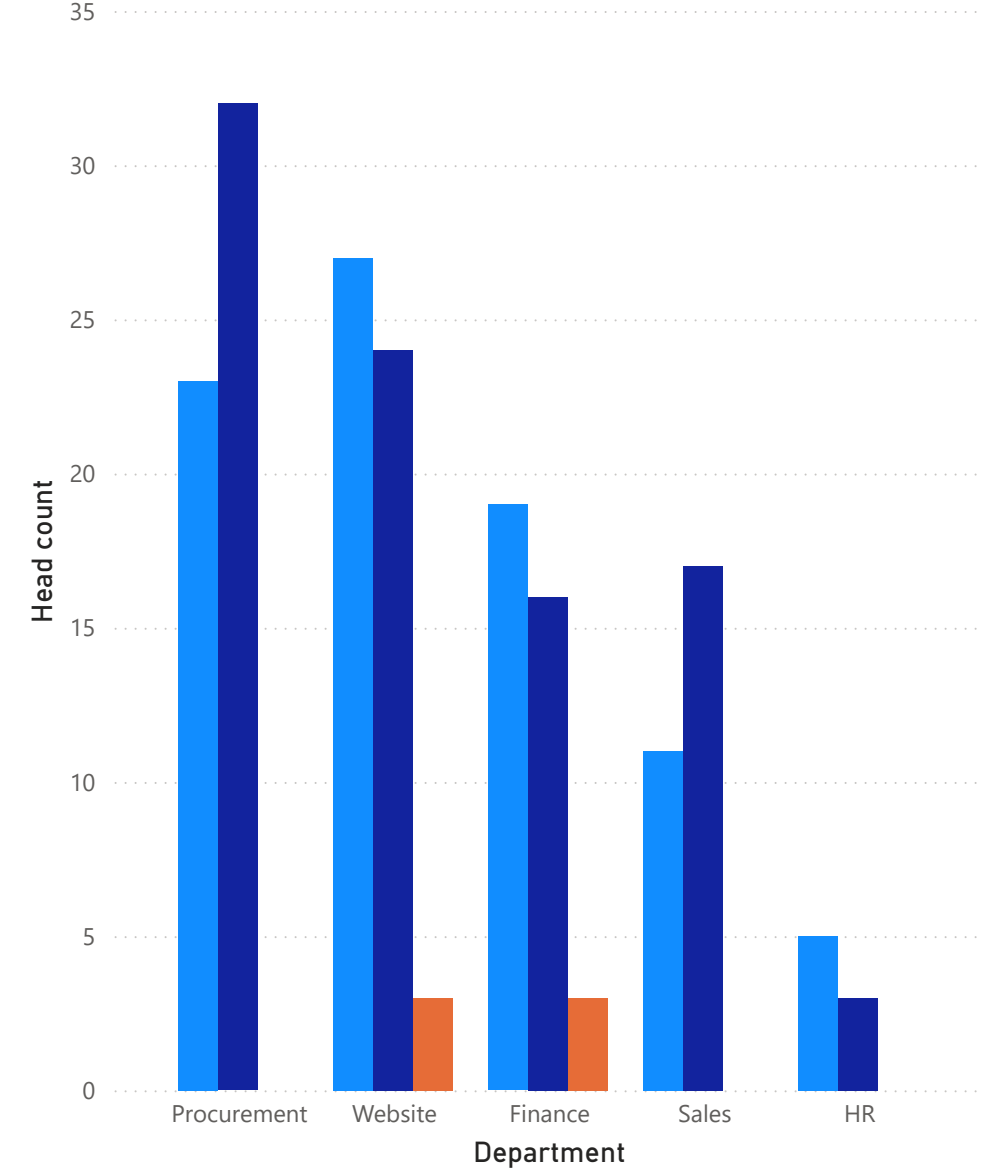
Head count by Department and Gender

Gender Female Male Other



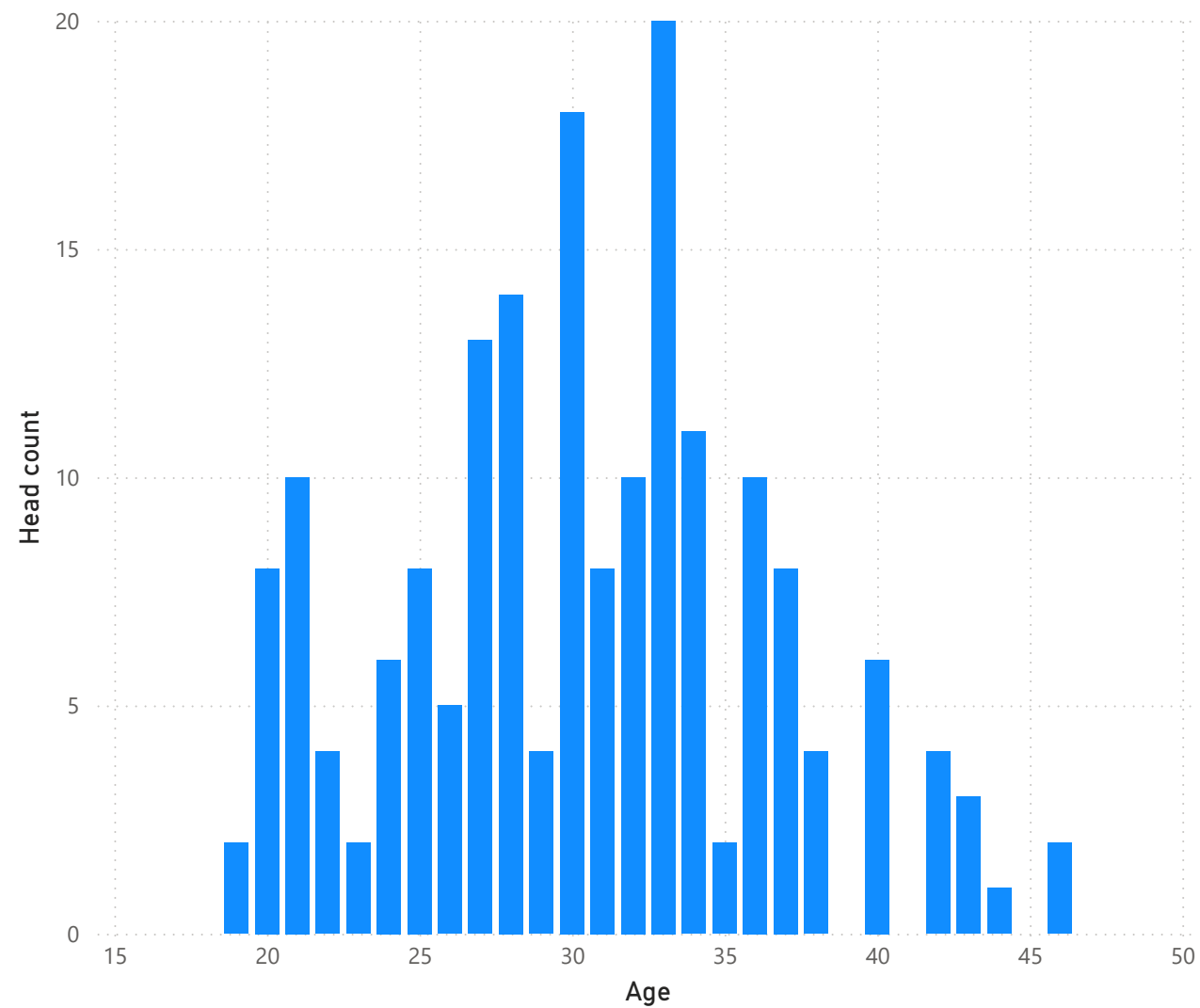
Head count by Department and Gender

Gender Female Male Other

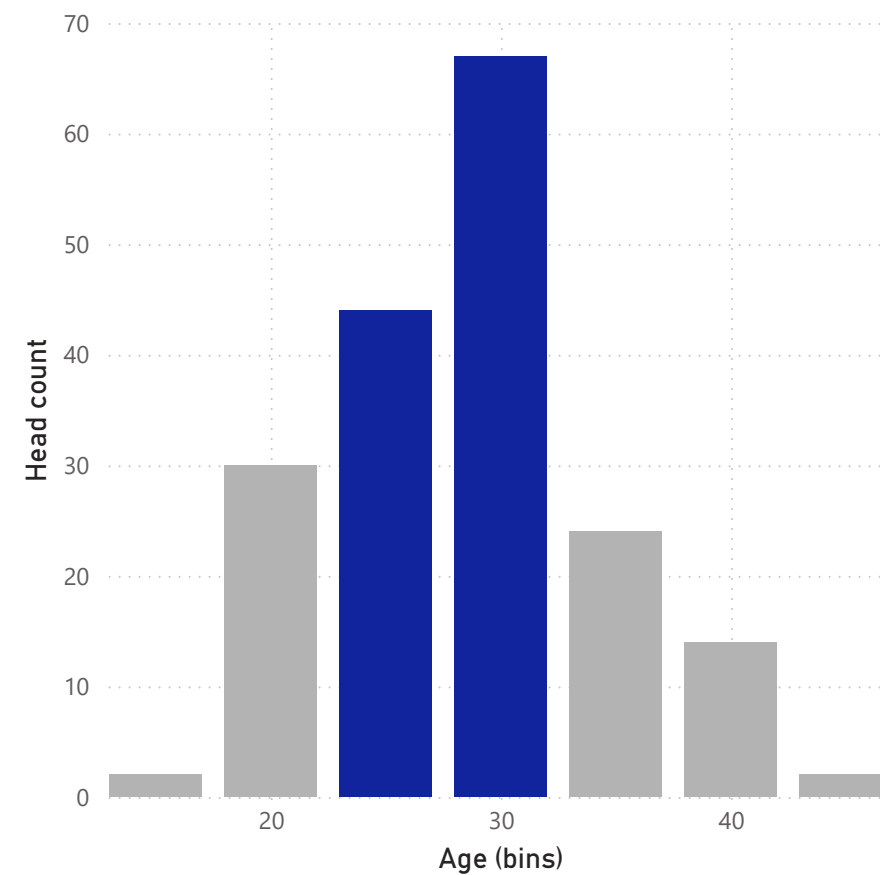


Q3

Head count by Age



Head count by Age (bins)



Q4

Department	Minimum salary	Average salary	Maximum salary salary
Finance	\$48,170	\$72,473	\$1,15,440
HR	\$45,510	\$89,650	\$1,19,110
Procurement	\$37,920	\$82,345	\$1,15,920
Sales	\$36,040	\$67,866	\$1,12,780
Website	\$33,920	\$78,754	\$1,18,840
Total	\$33,920	\$77,367	\$1,19,110

Country

IND

NZ

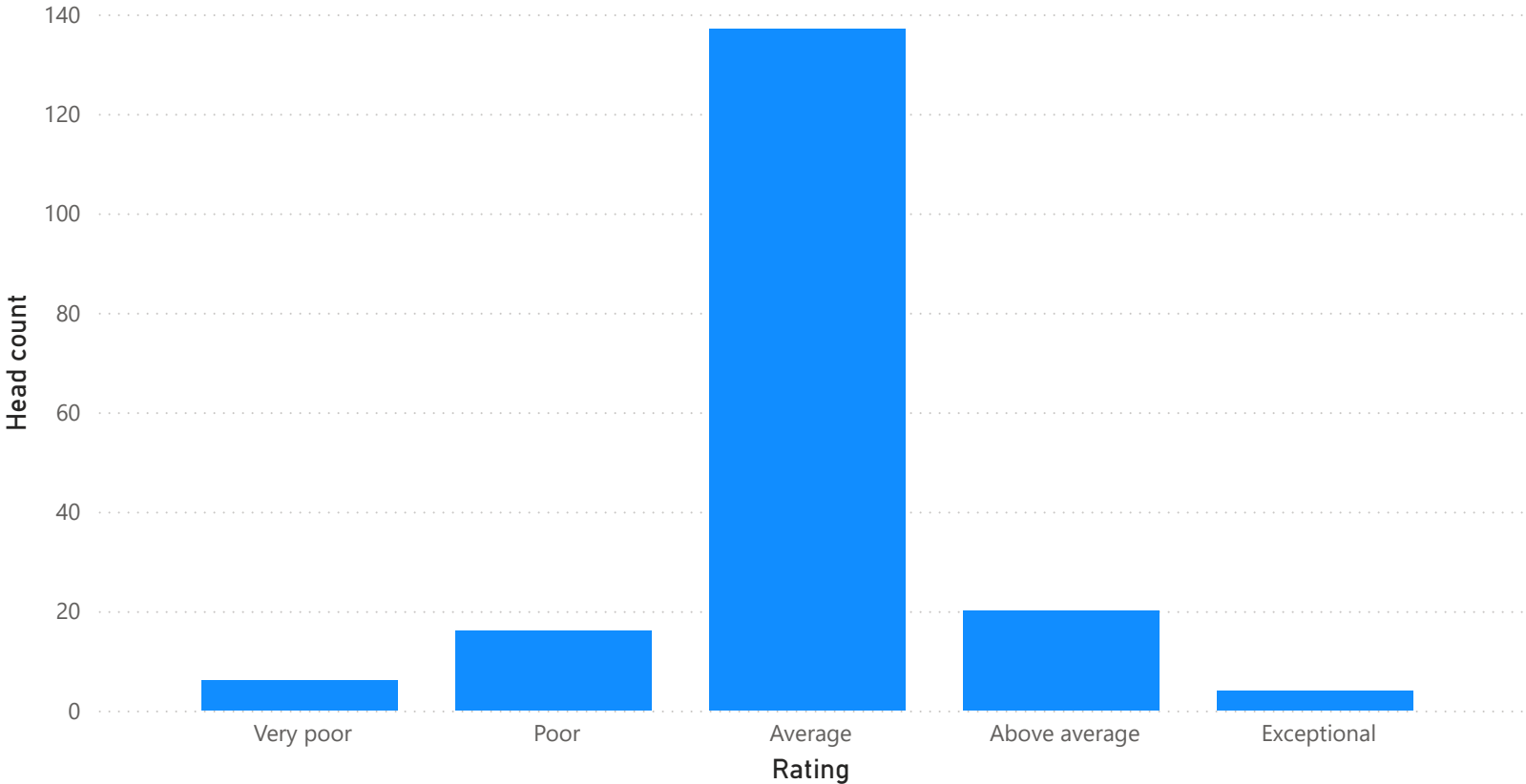


Q5

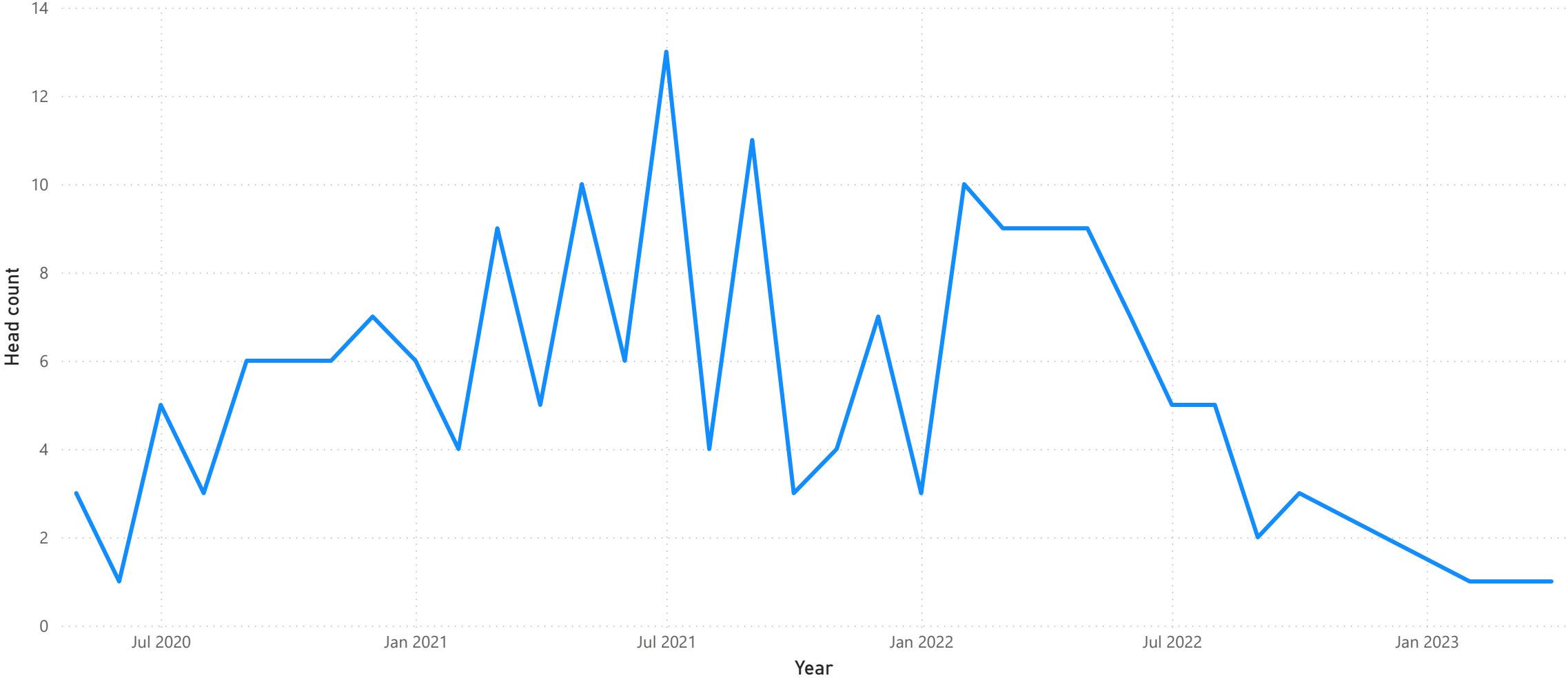
Name	Sum of Salary	Gender	Country
Anjushri Chandiramani	\$1,19,110	Female	IND
Lalitchandra Vadali	\$1,18,840	Male	IND
Kaishori Harathi Kateel	\$1,18,100	Female	IND
Sarayu Ragunathan	\$1,15,920	Male	IND
Vasavi Veeravasarpu	\$1,15,440	Female	IND
Total	\$5,87,410		

Name	Sum of Salary	Gender	Country
Ewart Laphorn	\$1,19,110	Female	NZ
Tawnya Tickel	\$1,18,840	Male	NZ
Valentia Etteridge	\$1,18,100	Female	NZ
Roddy Speechley	\$1,15,920	Male	NZ
Benny Karolovsky	\$1,15,440	Other	NZ
Total	\$5,87,410		

Head count by Rating



Head count by Year, Quarter and Month



Q8

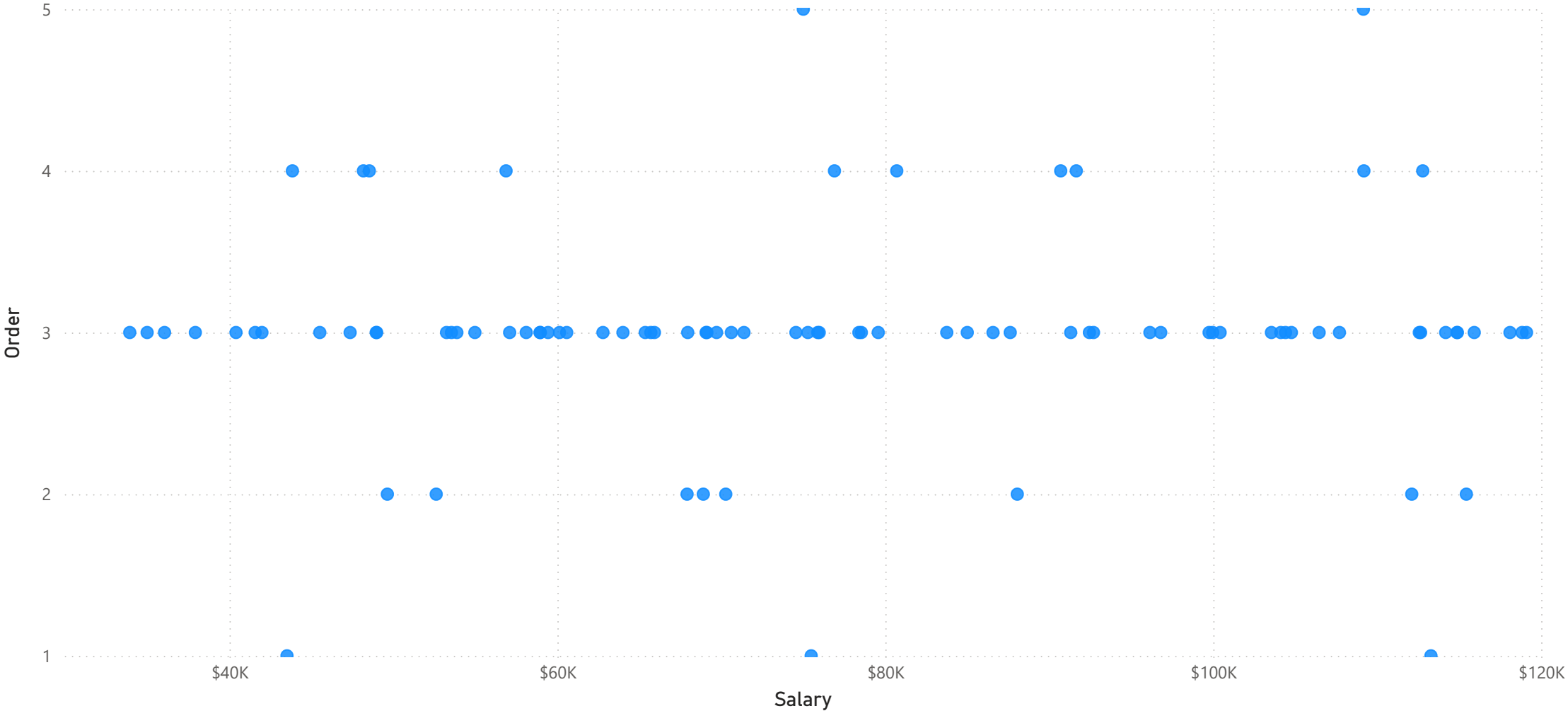
First lett... 

- ☐ A
- ☐ B
- ☐ C
- ☐ D
- ☐ E
- ☐ F
- ☐ G
- ☐ H
- ☐ I
- ☐ J
- ☒ K
- ☐ L
- ☐ M
- ☐ N
- ☐ O
- ☐ P
- ☐ R
- ☐ S
- ☐ T
- ☐ U
- ☐ V
- ☐ W
- ☐ Y
- ☐ -

Name	Rating	Sum of Salary	Date Joined
Kunja Prashanta Vibha	Average	\$83,750	05 March 2022
Kulbhushan Moorthy	Average	\$71,380	17 March 2021
Krittika Gaekwad	Average	\$58,940	02 February 2022
Krishnakanta Vellanki	Above average	\$1,12,780	07 July 2021
Kissiah Maydway	Average	\$1,06,460	01 September 2021
Kevalkumar Solanki	Average	\$65,360	24 June 2020
Kellsie Waby	Average	\$79,570	02 July 2022
Kelci Walkden	Average	\$57,090	20 July 2022
Kaye Crocroft	Poor	\$52,610	28 August 2021
Kath Bletsoe	Average	\$65,700	06 July 2021
Kassi Jonson	Above average	\$43,840	07 June 2021
Karuna Pashupathy	Above average	\$90,700	16 January 2021
Karlen McCaffrey	Average	\$85,000	20 September 2021
Kantimoy Pritish	Poor	\$67,910	12 May 2021
Kamalakshi Mukundan	Above average	\$91,650	09 December 2020
Kaishori Harathi Kateel	Average	\$1,18,100	12 July 2021
Kaine Padly	Average	\$1,07,700	20 September 2021
Total		\$13,58,540	

17
Head count

Salary and Order



Q10

INDIA

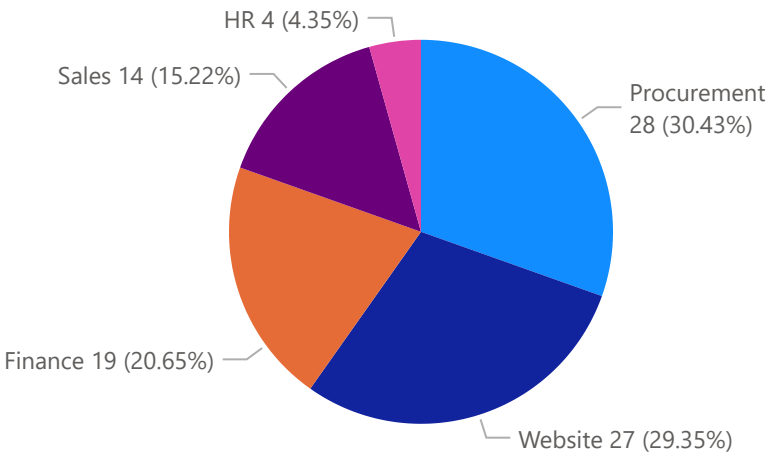
92

Head count

\$77K

Average salary

Head count by Department



Name	Sum of Salary	Gender
Anjushri Chandiramani	\$1,19,110	Female
Lalitchandra Vadali	\$1,18,840	Male
Kaishori Harathi Kateel	\$1,18,100	Female
Sarayu Ragunathan	\$1,15,920	Male
Vasavi Veeravasrapu	\$1,15,440	Female

NEW ZELAND

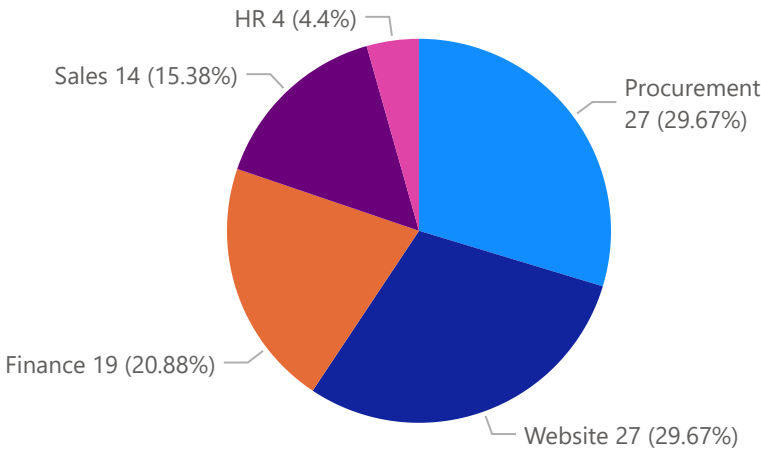
91

Head count

\$77K

Average salary

Head count by Department



Name	Sum of Salary	Gender
Ewart Laphorn	\$1,19,110	Female
Tawnya Tickel	\$1,18,840	Male
Valentia Etteridge	\$1,18,100	Female
Roddy Speechley	\$1,15,920	Male
Benny Karolovsky	\$1,15,440	Other