

ROAD ACCIDENTS ANALYSIS

Road_surface

All

Weather_Conditions

All

Total CY Casualties

195.7K

-11.9%

Total CY Accidents

144.4K

-11.7%

CY Fatal Casualties

2.9K

-33.3%

CY Serious Casualties

27.0K

-16.2%

CY Slight Casualties

165.8K

-10.6%

Casualties By Vehicle Type



Agricultural

399



BIKE

15610



BUS

6573



CAR

155804



OTHER

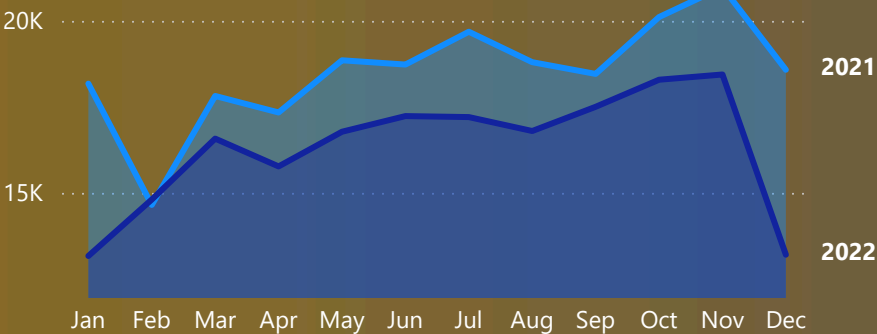
1446



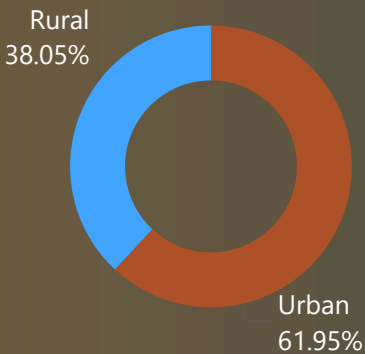
VAN

15905


CY Casualties Vs PY Casualties



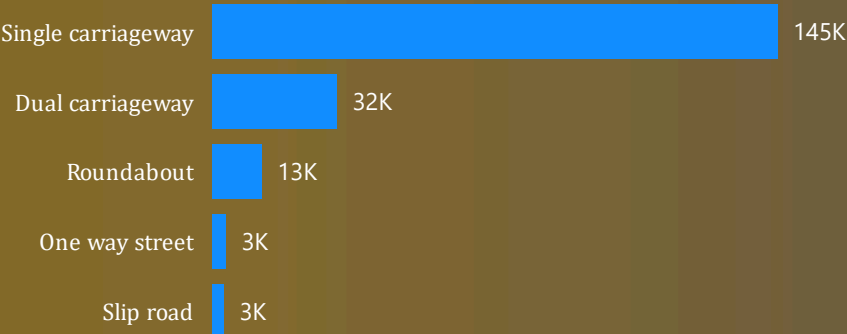
CY Casualties Urban/Rural



Casualties By Location



Casualties by Road_Type



Casualties By Light cond

