



## Car Sales Dashboard

2019

2020

2021

2022



118.73M

Total sales



127.93M

Gross Sales



83K

Sale Price

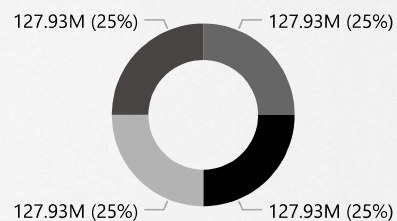
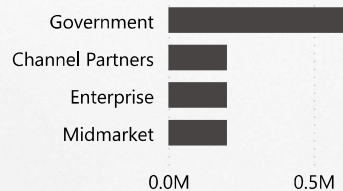


16.89M

Total Profit

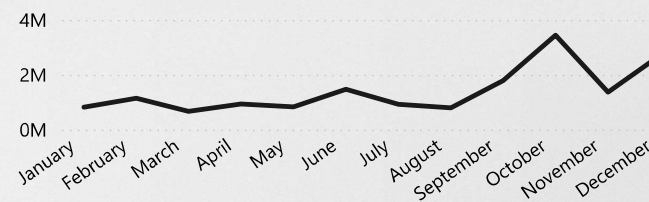


Segment



### Sales type

- Direct Sale
- Other
- Pre Book
- Third Party





Car Sales Dashboard

2019

2020

2021

2022



118.73M  
Total sales



127.93M  
Gross Sales



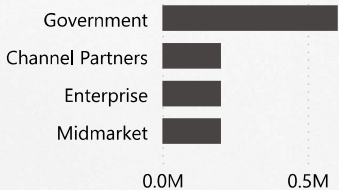
83K  
Sale Price



16.89M  
Total Profit



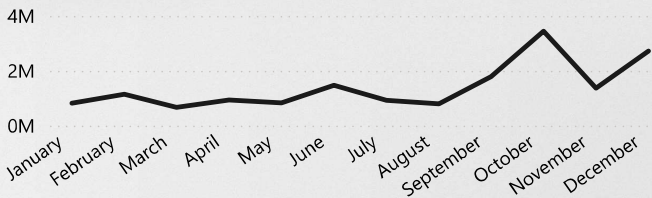
Segment



Sales type

● Direct Sale

● Third Party





# Car Sales Dashboard

2019

2020

2021

2022



118.73M  
Total sales



127.93M  
Gross Sales



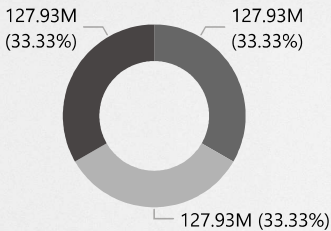
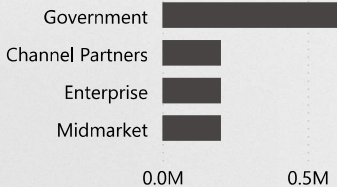
83K  
Sale Price



16.89M  
Total Profit



Segment



## Sales type

- Direct Sale
- Pre Book
- Third Party

