

Auto recovery contains some recovered files that haven't been opened.

View recovered files

🏠

🏢

Suivi des Ventes

Region

All

Statut Comm...

All

Date Commande

1/3/2023

12/30/2023

\$2.4M

Total de ventes

500

Nombres de Commandes

3109

Quantite Vendue

\$4,796

Commande Moyenne

Evolution du chiffre d'affaires et du volume de vente

Total de ventes

Nombres de Commandes

Total des ventes

Année

1

2

3

4

5

6

7

8

9

10

\$140K

\$160K

\$180K

\$200K

\$220K

\$240K

35

40

45

50

Jan 2023

Mar 2023

May 2023

Jul 2023

Sep 2023

Nov 2023

Repartition du chiffre d'affaire par region

Année

South

West

North

East

\$0.0M

\$0.2M

\$0.4M

\$0.6M

Repartition du chiffre d'affaire par Categorie

\$0.9M (37.74%)

\$1.5M (62.26%)

Category

Electronics

Accessories

OrderID	OrderDate	CompanyName	Chiffre d'affaire	Quantité	Status de commande
ORD-0080	03/01/2023	InnovaSolutions	\$460	1	Delivered
ORD-0110	04/01/2023	NextGen Consulting	\$1,570	3	Shipped
ORD-0482	04/01/2023	NextGen Consulting	\$2,280	3	Cancelled
ORD-0270	05/01/2023	GreenTech	\$8,863	8	Shipped
ORD-0356	09/01/2023	NextGen Consulting	\$3,582	7	Shipped
ORD-0231	11/01/2023	AI Systems	\$1,105	5	Cancelled
ORD-0215	12/01/2023	InnovaSolutions	\$4,798	8	Delivered
ORD-0288	12/01/2023	InnovaSolutions	\$1,174	3	Pending
ORD-0326	12/01/2023	CloudNet	\$508	1	Delivered
ORD-0065	13/01/2023	CyberSecure	\$1,063	1	Delivered
ORD-0031	14/01/2023	CyberSecure	\$13,842	12	Shipped
ORD-0043	14/01/2023	DataWorks	\$2,604	5	Pending
ORD-0308	15/01/2023	DataWorks	\$3,057	7	Shipped
ORD-0464	16/01/2023	CloudNet	\$2,013	3	Delivered
ORD-0022	17/01/2023	NextGen Consulting	\$9,404	8	Cancelled
ORD-0082	17/01/2023	GreenTech	\$6,615	10	Cancelled
ORD-0078	18/01/2023	TechCorp	\$228	4	Shipped
ORD-0440	19/01/2023	InnovaSolutions	\$6,155	5	Delivered
ORD-0247	21/01/2023	AI Systems	\$1,089	1	Shipped
ORD-0337	21/01/2023	InnovaSolutions	\$6,105	5	Shipped
ORD-0481	21/01/2023	CyberSecure	\$4,900	6	Shipped
ORD-0047	22/01/2023	AI Systems	\$4,821	13	Shipped
ORD-0004	23/01/2023	DataWorks	\$1,040	5	Pending



# Commande Annuler

Region

All

Date Commande

1/3/2023

12/30/2023



123

Nombre de Ventes Annuler

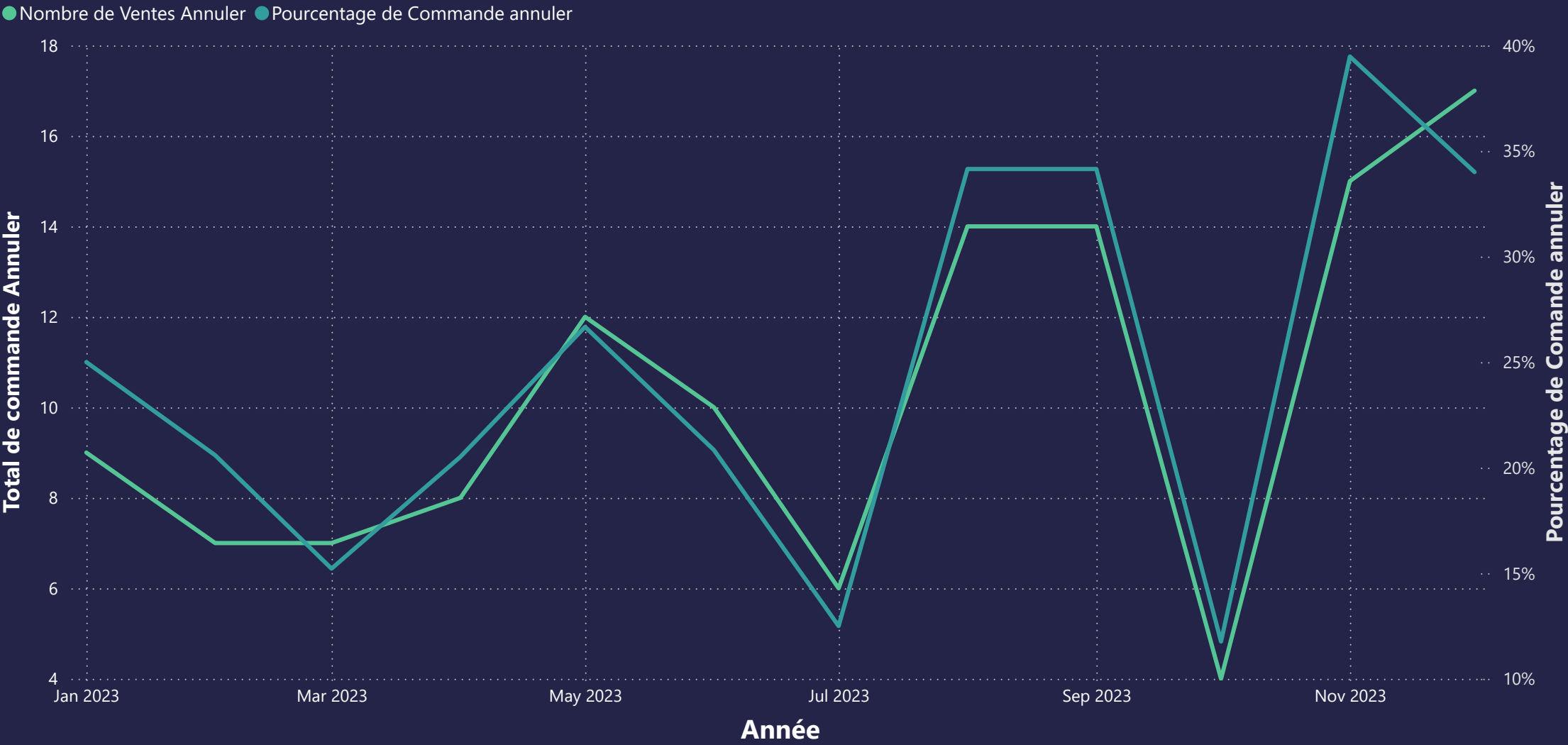
\$550.1K

Montant Commande Annuler

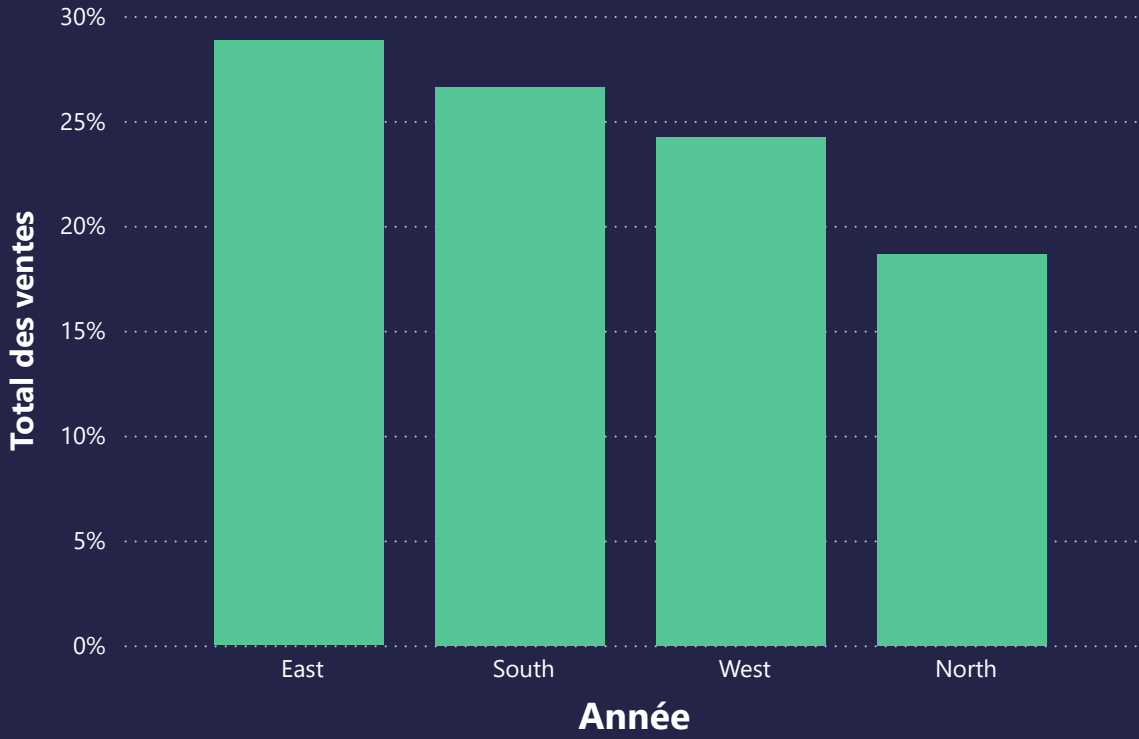
24.60%

Pourcentage de Commande annuler

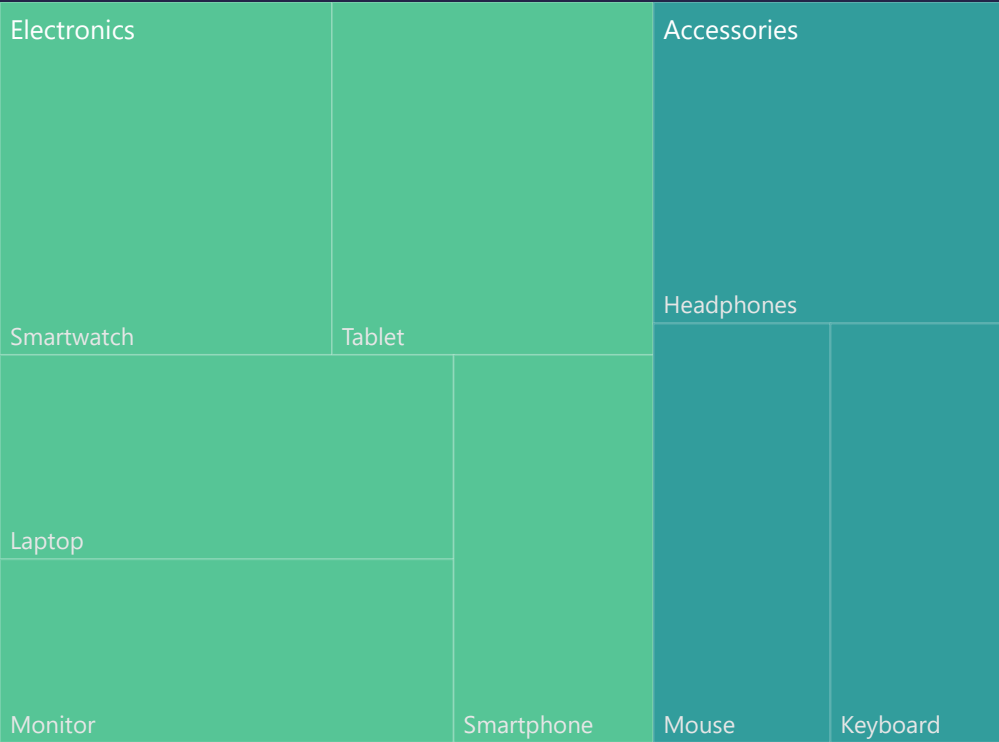
## Evolution du nombre et du pourcentage de commande Annuler



## pourcentage de commande Annuler par region



## Montant de commande Annuler par Categorie



## Evolution du nombre de commande Annuler

