



Formação Power Bi Analyst

Desafio de Projeto da DIO

Sales Report

Selecione a data

01/09/2013

01/12/2014



118,73 Mi

Total das Vendas

1,13 Mi

Unidades vendidas

9,21 Mi

Total de Descontos

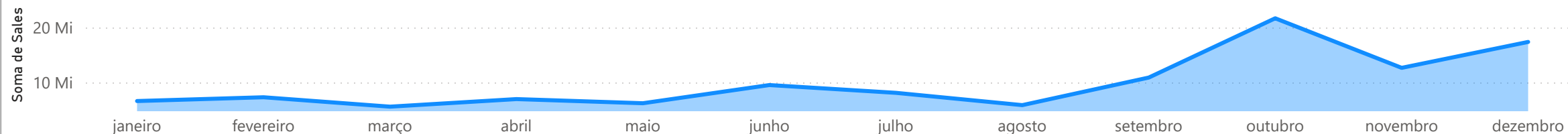
16,89 Mi

Lucro

101,83 Mi

Soma de COGS

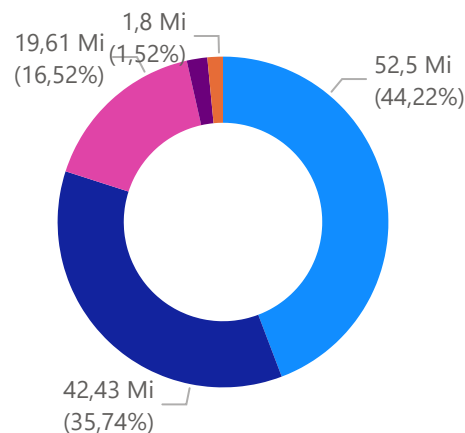
Soma de Sales por Mês



Vendas X Segmento

Rosca

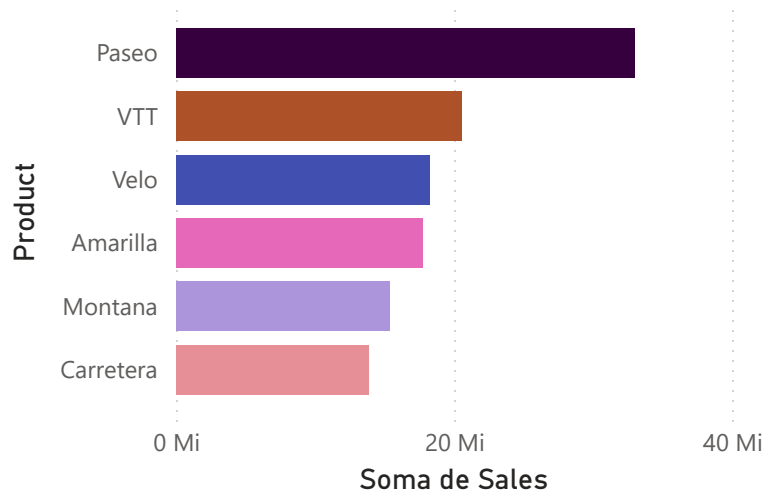
Barra



Segment

- Government
- Small Business
- Enterprise
- Midmarket
- Channel Part...

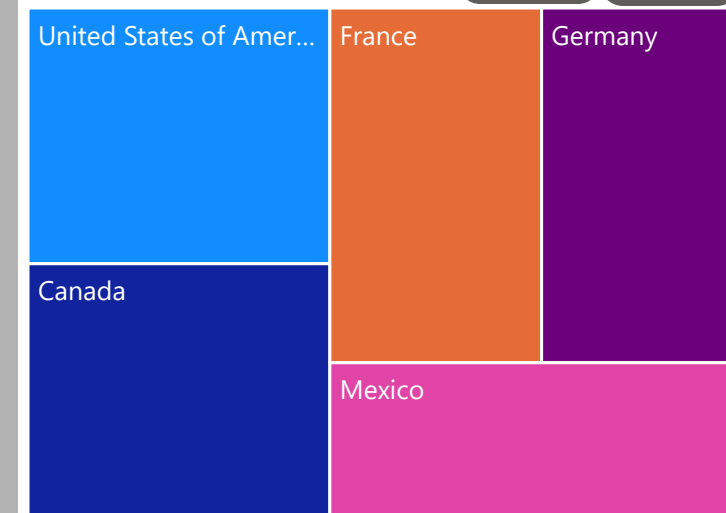
Vendas X Produtos



Vendas X País

Treemap...

Map Chart



Report de Lucro Detalhado

2013

2014

Ano

Country

2014

Soma de Profit
16.893.702,26

2013

3.878.464,51

2014

13.015.237,75

Canada
2.725.557,11

France
2.969.688,61

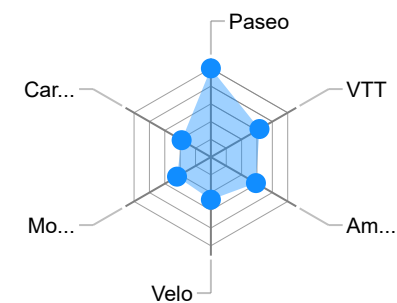
Germany
2.562.169,35

Mexico
2.314.852,85

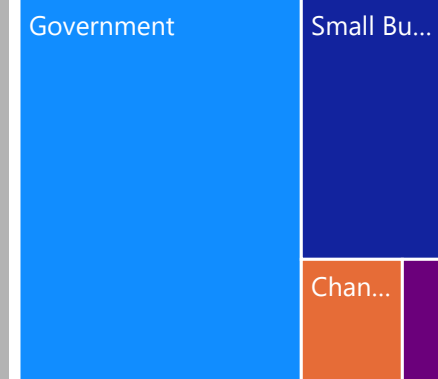
United States of Ameri...
2.442.969,84

Lucro por Produto por Product

Axis ● Lucro por Produto



Lucro por Segmento



Soma de Profit por Trimestre

● Aumentar ● Diminuir ● Total

