

Sales Report

Selecione o período

01/09/2013

01/12/2014



118,73 Mi

Total de vendas

1,13 Mi

Soma de Units Sold

9,21 Mi

Soma de Discounts


127,93 Mi

Soma de Gross Sales

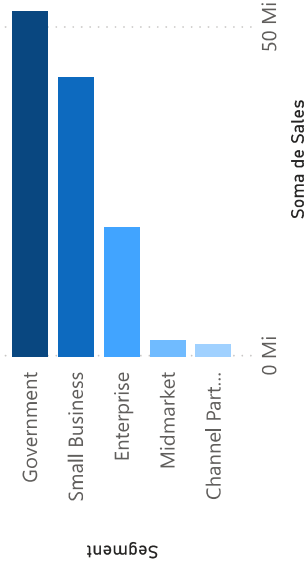
101,83 Mi

Soma de COGS

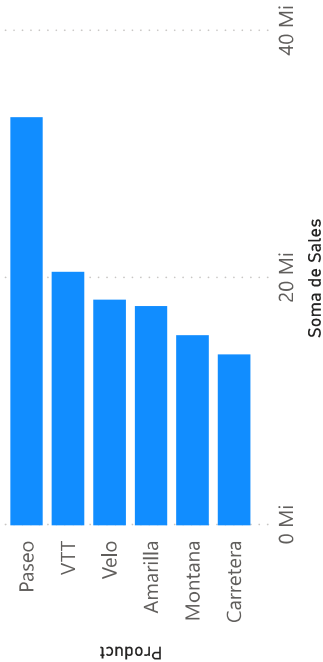
Soma de Sales por Mês



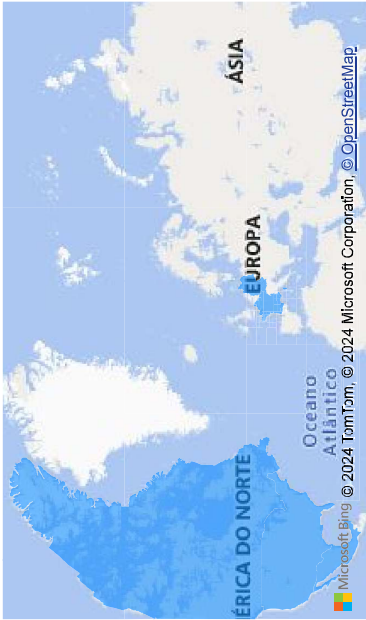
Soma de Sales por Segment



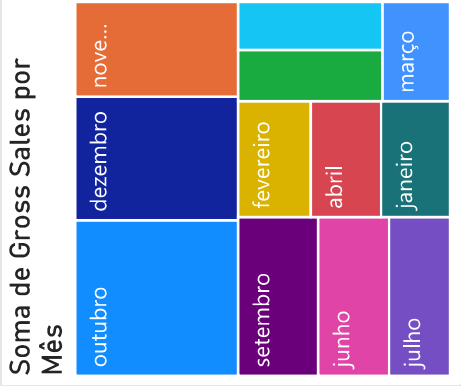
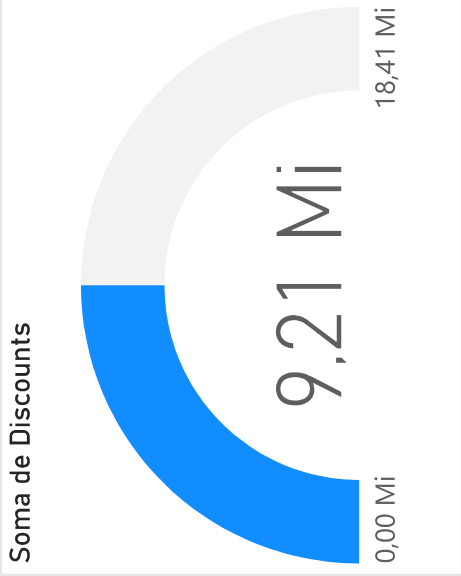
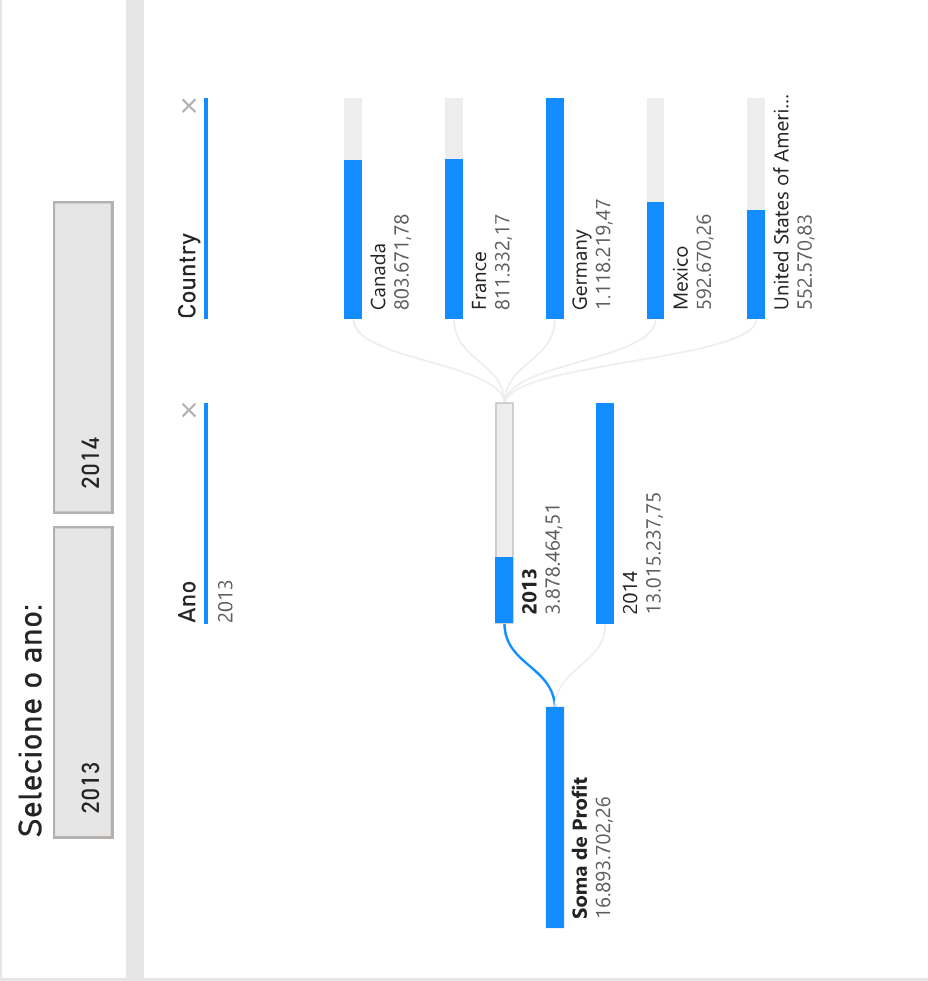
Soma de Sales por Product



Soma de Sales por Country



Report de Lucro Detalhado



Mês	Canada	France	Germany	Mexico	United States of
janeiro	1.186.256,49	1.544.720,75	874.935,11	1.655.822,85	1.34
fevereiro	1.482.165,98	1.537.438,46	1.347.335,87	1.597.700,42	1.33
março	811.132,50	1.559.748,75	479.509,59	946.494,56	1.78
abril	1.593.562,95	1.332.862,70	1.394.813,46	1.026.911,49	1.67
maio	783.941,67	1.042.776,97	1.317.483,00	1.116.760,07	1.94
junho	2.725.979,40	1.629.183,98	1.630.025,24	2.210.094,40	1.32
julho	2.109.549,29	1.148.065,08	1.609.549,75	926.957,94	2.30
agosto	952.043,04	779.802,09	1.046.755,17	1.078.756,00	2.00
setembro	1.877.842,82	2.574.792,58	2.350.650,06	1.669.135,46	2.47
outubro	3.445.532,76	5.770.138,52	5.977.029,88	3.021.626,86	3.41
Total	24.887.654,89	24.354.172,28	23.505.340,82	20.949.352,11	25.02