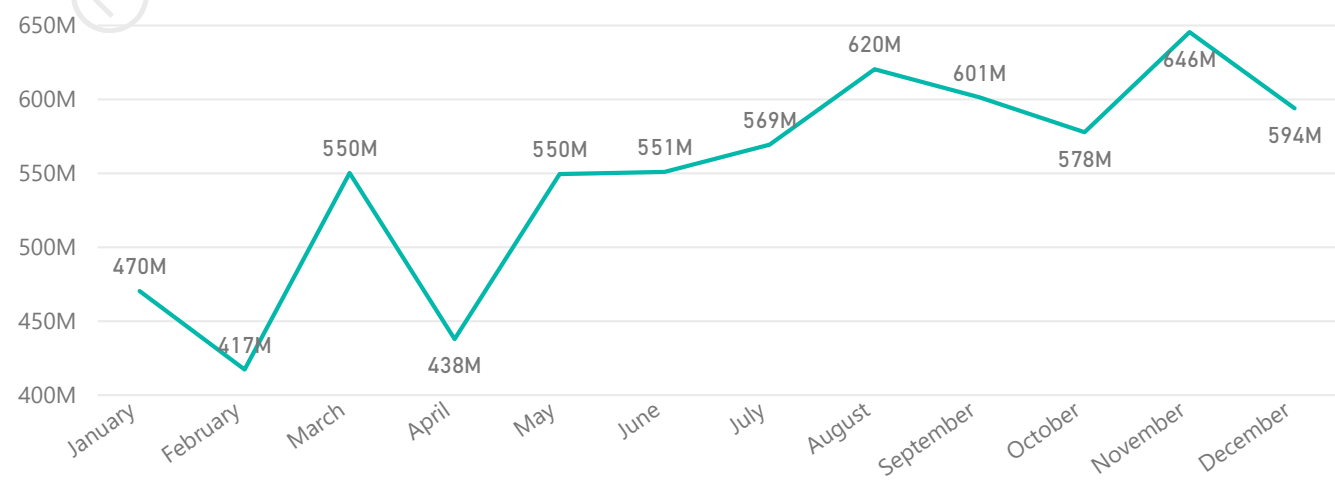


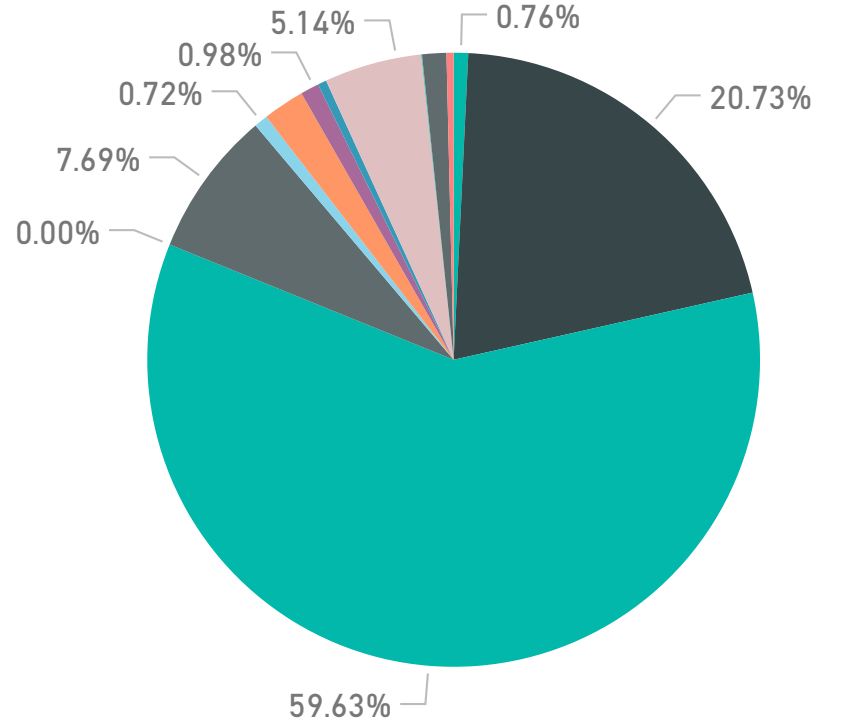
Monthly Loan Production



2017 Loan Purpose

purpose

- car
- credit_card
- debt_consolidation
- educational
- home_improvement
- house
- major_purchase
- medical
- moving
- other
- renewable_energy
- small_business
- vacation
- wedding



Loan Balances Per Grade Level

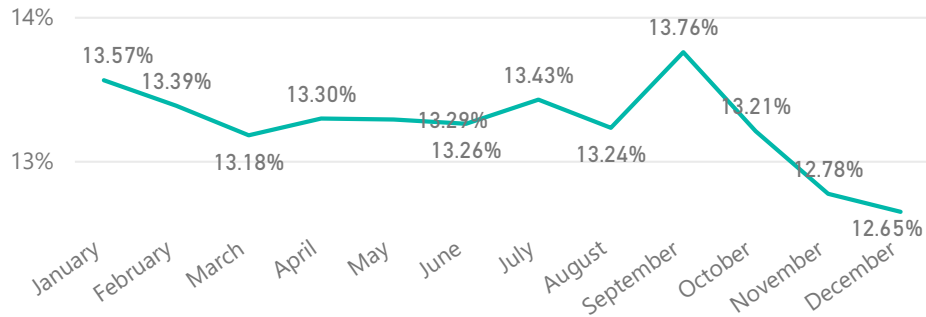
Lending Club Grade	Total Loan Bal	Total Funded in 2017	Avg Int Rate	2017 Collected Interest
A	\$14,221,155,693.00	1,096,915,000.00	6.96%	71,588,856.08
B	\$19,273,006,890.00	1,839,662,450.00	10.56%	187,911,265.87
C	\$19,873,589,651.00	2,224,923,850.00	14.24%	319,010,601.91
D	\$7,300,210,357.00	891,886,825.00	18.76%	155,582,896.15
E	\$2,568,949,561.00	340,651,725.00	24.71%	76,870,986.89
F	\$834,020,780.00	118,608,375.00	29.77%	31,250,835.50
G	\$473,125,024.00	72,308,850.00	30.87%	18,175,562.29
Total	\$64,544,057,956.00	6,584,957,075.00	13.24%	860,391,004.69

Average Int Rate

Average of int_rate by Month

13.24%

Avg Int Rate
2017



Funded Debt KPI

593.99M

Deliq. KPI

\$240.60K



loan_status

Loan Status Filter



Charged Off

Current

Default

Fully Paid

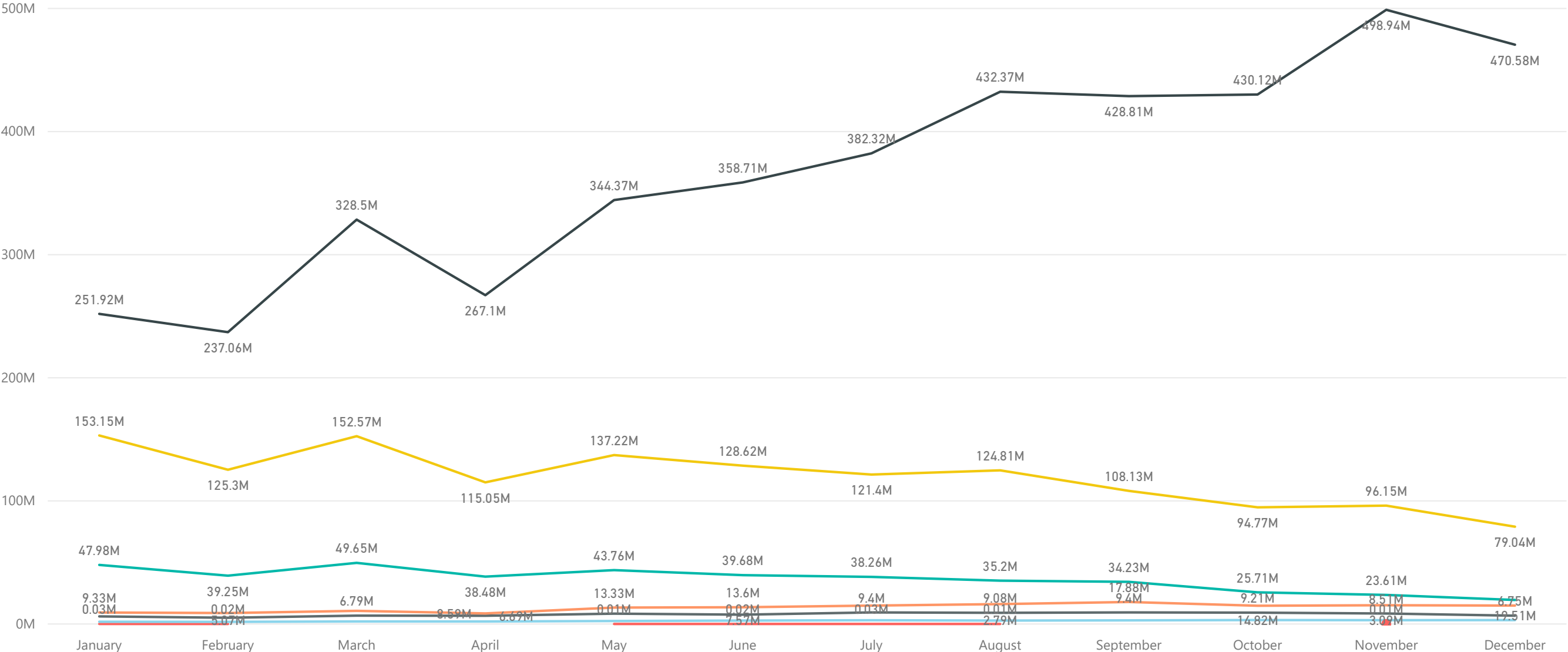
In Grace Period

Late (16-30 days)

Late (31-120 days)

Funded Loans by Date

loan_status ● Charged Off ● Current ● Default ● Fully Paid ● In Grace Period ● Late (16-30 days) ● Late (31-120 days)





Loan Status Filter

loan_status



Charged Off

Current

Default

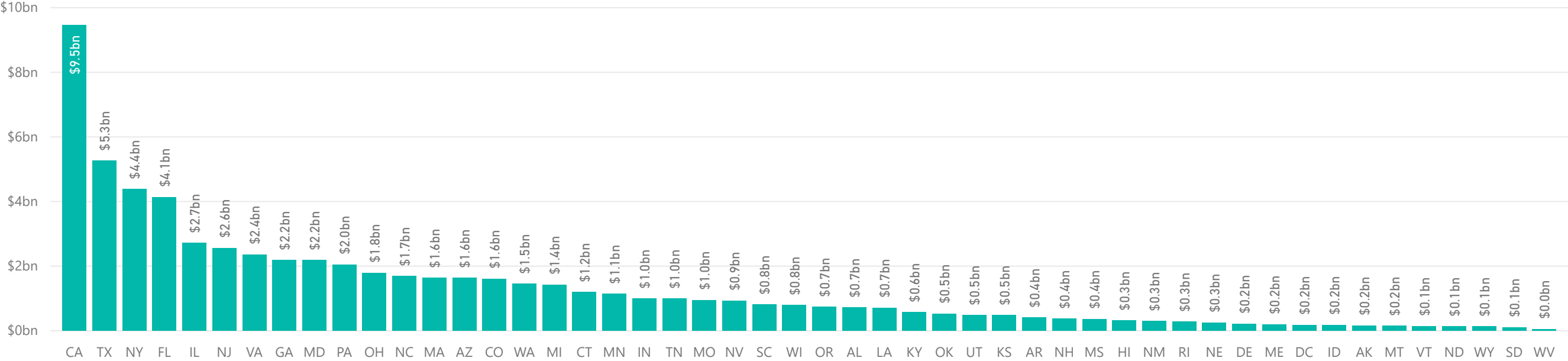
Fully Paid

In Grace Period

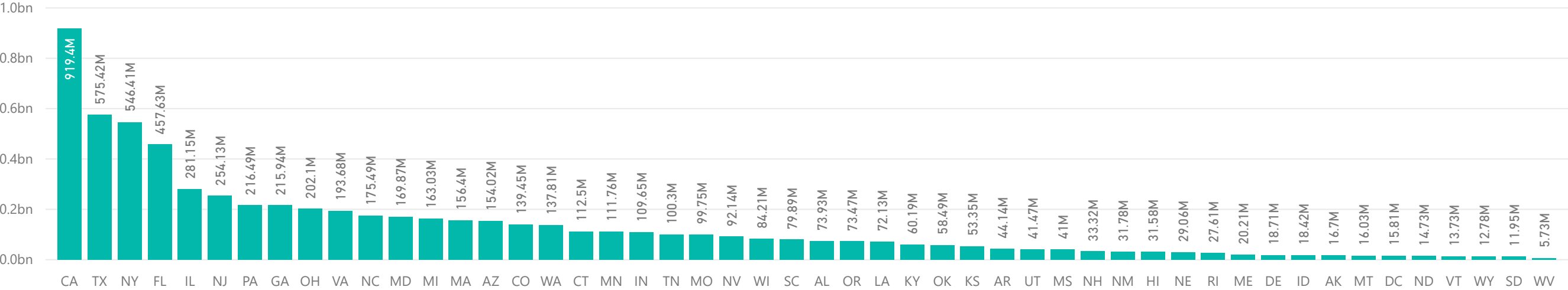
Late (16-30 days)

Late (31-120 days)

Total Current balance per state



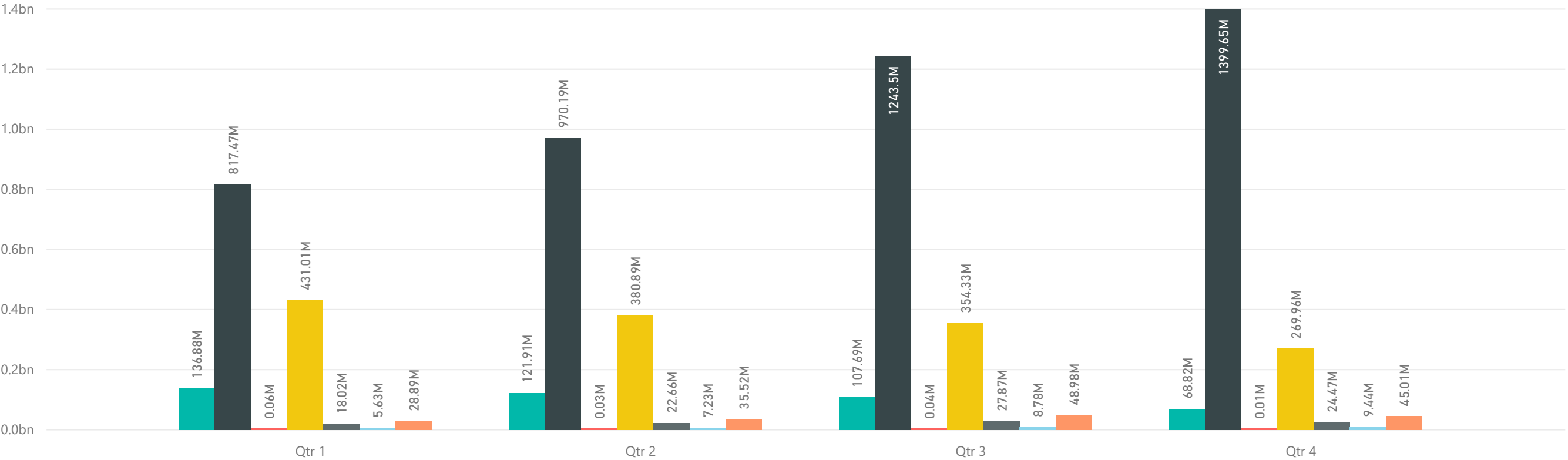
2017 Funded Amount Per State





Funded Loans by Income and State and Date

loan_status Charged Off Current Default Fully Paid In Grace Period Late (16-30 days) Late (31-120 days)



Main applicant's Income Verification Status

verification_status

	Not Verified	Source Verified	Verified

Joint Applicant's Income Verification Status

verification_status_joint

	Not Verified	Source Verified	Verified

State Fileter

addr_state

	AL	AZ	CO	DC	FL	HI	IL	KS	LA	MD	MI	MO	MT	ND	NH	NM	NY	OK	PA	SC	TN	UT	VT	WI	WY
AK	AR	CA	CT	DE	GA	ID	IN	KY	MA	ME	MN	MS	NC	NE	NJ	NV	OH	OR	RI	SD	TX	VA	WA	WV	

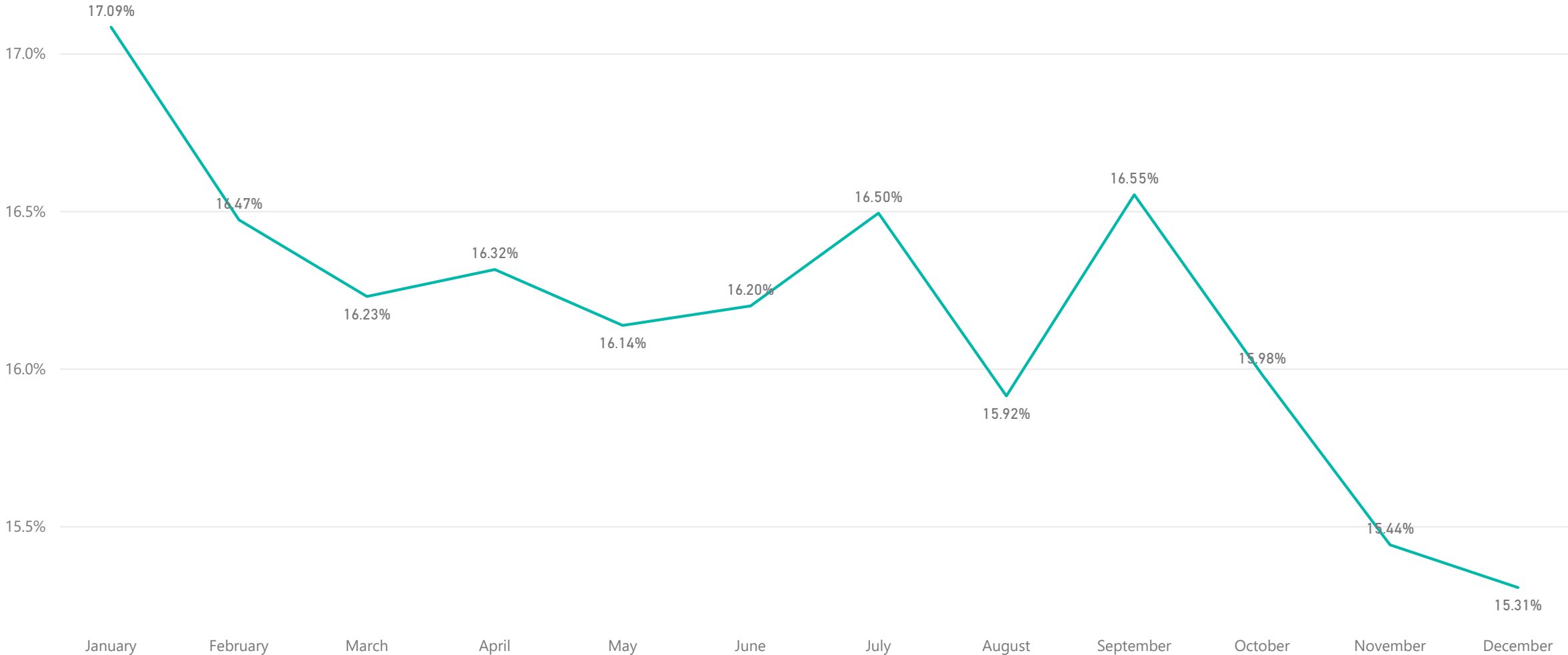


Average Int Rate

Average Int Rate

16.13%

Avg Int Rate 2017



Term Filter

term

36 months

60 months

State Filter

addr_state

AK	AZ	CT	FL	ID	KS	MA	MI	MS	ND	NJ	NY	OR	SC	TX	VT	WV
AL	CA	DC	GA	IL	KY	MD	MN	MT	NE	NM	OH	PA	SD	UT	WA	WY
AR	CO	DE	HI	IN	LA	ME	MO	NC	NH	NV	OK	RI	TN	VA	WI	